

SEC Mail Processing Section MAY A R PAIR Washington DC 401



2012 Annual Report,

Notice of 2013 Annual Meeting &

Proxy Statement 🛫

## **LETTER TO STOCKHOLDERS**

## To Our Stockholders:

2012 was a monumental year for Hilltop, as we accomplished our primary goal of acquiring a bank. PlainsCapital is a quality Texas franchise, and we welcome its employees, customers and shareholders to the Hilltop organization. The transaction has transformed Hilltop into a diversified financial holding company with \$7.3 billion of assets, \$1.1 billion of equity and 3,950 employees as of December 31, 2012. Through our operating subsidiaries, we now have four business segments: banking, mortgage origination, financial advisory and insurance. We believe our operating subsidiaries are each well positioned in their respective markets and will collectively generate strong earnings and capital for Hilltop. In addition, Hilltop currently has excess capital from which we intend to build a premier Texas-based bank and prominent diversified financial services company.

On November 30, 2012, we closed the acquisition of PlainsCapital with a purchase price of \$700 million for its common equity. PlainsCapital shareholders received \$312 million in cash and 32% ownership of Hilltop. As a wholly owned subsidiary of Hilltop, PlainsCapital Corporation's operations, employees and management remain intact. Over the past 25 years, PlainsCapital has consistently grown earnings and assets through its culture of building long-term relationships and customer responsiveness. Our customers can continue to rely on our talented and hard-working professionals, as we rely on them to uphold the company's current momentum. Hilltop's management and Board have an established track record of acquiring banks and financial services companies. Therefore, we believe this merger complements the strengths of each organization and provides significant growth potential, both organic and through strategic acquisitions.

## **Operating Subsidiaries:**

- PlainsCapital Bank is a Texas chartered bank and has been the foundation of PlainsCapital Corporation since 1988. The bank pursues a community banking strategy in Lubbock where it was established, while focusing on commercial and private banking in Dallas/Fort Worth, Austin and San Antonio. With \$6.2 billion of assets, \$4.7 billion of deposits and 33 branches as of December 31, 2012, PlainsCapital is the 6<sup>th</sup> largest Texas-headquartered bank and ranks 15<sup>th</sup> in Texas deposits. We have a \$3.2 billion loan portfolio and good credit quality with a non-performing assets ratio of only 0.18% as of December 31, 2012. The bank is fortunate to operate within the improving Texas economy, as we continue to focus on building lending relationships with a strong credit culture.
- PrimeLending is a nationwide mortgage originator with 280 branches in 42 states as of December 31, 2012. Since its inception in 1986, the company has grown substantially from a staff of 20 producing \$80 million in annual closed loan volume to more than 2,600 employees producing \$13.7 billion in 2012. The company focuses on purchase mortgage originations and was ranked 4<sup>th</sup> in the U.S. and 2<sup>nd</sup> in Texas for purchase units in 2012. PrimeLending has demonstrated its ability to seize opportunities and gain market share through recruiting proven mortgage professionals, investing in technology and providing superior customer service.

- First Southwest, founded in 1946, is a diversified investment bank that provides financial advisory services to public sector entities, access to capital markets for institutional and individual investors, corporate finance services to middle market businesses and clearing services to correspondent broker-dealers. Known for its public finance advisory business, First Southwest ranks 1<sup>st</sup> nationally and in Texas for number of public issues completed over the past five years. Over the near term, we aim to increase our financial advisor clients, expand our underwriting footprint and add correspondent clearing firms, which will provide core deposits for PlainsCapital Bank.
- NLASCO is a niche P&C underwriter with an established Texas market presence built from its steadfast independent agents and policyholders since 1964. 2012 was a challenging year for NLASCO, as weather related losses resulted in a net loss of \$2.3 million. More frequent and severe wind and hail storms in Texas contributed to a net loss ratio of 74% and a combined ratio of 109%. Prospectively, we believe NLASCO is well positioned to generate favorable underwriting profits. Competitive displacement has hardened our insurance markets and afforded us the opportunity to increase rates and tighten underwriting.

Additionally, Hilltop holds a minority investment in SWS Group, Inc., primarily through a senior unsecured loan and a warrant to purchase SWS Group common stock.

All of our subsidiaries operate in heavily regulated industries. With the Dodd-Frank Act and other regulations implemented, or to come, we are faced with heightened regulatory requirements. Hilltop is committed to maintaining positive relationships with its regulators and remaining well capitalized.

With the acquisition of PlainsCapital, Hilltop now has a banking platform from which we plan to build. Hilltop has \$200 million of freely usable cash as of December 31, 2012, which we envision utilizing on future strategic endeavors that complement PlainsCapital's businesses and markets. For a transaction, we may also utilize excess capital generated from our subsidiaries or our public stock as currency.

In closing, I would like to extend my sincere gratitude to our employees for their dedicated service to our company and its customers. I would also like to thank our Board members for their sound guidance and commitment to Hilltop. For our stockholders, I would like to thank you for your confidence in our stewardship and continued support.

Sincerely,

Jeremy B. Ford

President & Chief Executive Officer

Hilltop Holdings Inc.

April 30, 2013



Hilltop Holdings Inc. 200 Crescent Court, Suite 1330 Dallas, Texas 75201 Tel: 214.855.2177

Fax: 214.855.2173 www.hilltop-holdings.com

NYSE: HTH

NOTICE OF 2013 ANNUAL MEETING AND PROXY STATEMENT

April 30, 2013

You are cordially invited to attend our 2013 Annual Meeting of Stockholders at 10:00 a.m., Dallas, Texas, local time, on June 12, 2013. The meeting will be held at The Crescent Club at 200 Crescent Court, 17<sup>th</sup> Floor, Dallas, Texas 75201.

This booklet includes the formal notice of the meeting and our proxy statement. The proxy statement tells you about the matters to be addressed, and the procedures for voting, at the meeting.

YOUR VOTE IS VERY IMPORTANT. Even if you only have a few shares, we want your shares to be represented. If your shares are held in a brokerage account, your broker no longer has discretion to vote on your behalf with respect to electing directors or certain other non-routine matters. Accordingly, you must provide specific voting instructions to your broker in order to vote. Please vote promptly in order to ensure that your shares are represented at the meeting.

The Notice of Internet Availability of Proxy Materials or this proxy statement and the accompanying proxy card, Notice of 2013 Annual Meeting of Stockholders and annual report for the year ended December 31, 2012 were first mailed to all stockholders of record on or about April 30, 2013.

We look forward to seeing you at the meeting.

Very truly yours,

Jeremy B. Ford

Chief Executive Officer

# IMPORTANT NOTICE REGARDING THE AVAILABILITY OF PROXY MATERIALS FOR THE STOCKHOLDER MEETING TO BE HELD ON JUNE 12, 2013.

Our proxy statement and our annual report for the fiscal year ended December 31, 2012 are both available at www.proxyvote.com.



Hilltop Holdings Inc. 200 Crescent Court, Suite 1330 Dallas, Texas 75201 Tel: 214.855.2177 Fax: 214.855.2173

www.hilltop-holdings.com

NYSE: HTH

## Notice of 2013 Annual Meeting of Stockholders To Be Held on June 12, 2013

WHEN:

Wednesday, June 12, 2013, at 10:00 a.m., Dallas, Texas local time

WHERE:

The Crescent Club

200 Crescent Court, 17th Floor

Dallas, Texas 75201

WHY:

At this meeting, you will be asked to:

- 1. Elect 21 directors to serve on our Board of Directors until the 2014 annual meeting of stockholders and until their successors are duly elected and qualified;
- 2. Conduct an advisory vote to approve executive compensation;
- 3. Ratify the appointment of PricewaterhouseCoopers LLP as our independent registered public accounting firm for the fiscal quarter ended March 31, 2013; and
- 4. Transact any other business that may properly come before the meeting and any adjournments or postponements of the meeting.

WHO MAY VOTE:

Stockholders of record at the close of business on April 9, 2013.

**ANNUAL REPORT:** 

Our 2012 Annual Report is enclosed.

Pursuant to rules promulgated by the Securities and Exchange Commission, we are providing access to our proxy materials, including this proxy statement and our annual report for the year ended December 31, 2012, over the Internet. As a result, we are mailing to many of our stockholders a Notice of Internet Availability of Proxy Materials instead of a paper copy of our proxy materials. The notice contains instructions on how to access those proxy materials over the Internet, as well as instructions on how to request a paper copy of our proxy materials. All stockholders who are not sent a notice will be sent a paper copy of our proxy materials by mail. This electronic distribution process reduces the environmental impact and lowers the costs of printing and distributing our proxy materials.

Your vote is very important. Please read the proxy statement and voting instructions on the enclosed proxy card. Then, whether or not you plan to attend the annual meeting in person, and no matter how many shares you own, please vote by Internet, telephone or by marking, signing, dating and promptly returning the enclosed proxy card in the enclosed envelope, which requires no additional postage if mailed in the United States. Please see "General Information - What should I do if I want to attend in person?" for information on how to obtain directions to be able to attend the meeting and vote in person.

By Order of the Board of Directors,

Corey G. Prestidge

General Counsel & Secretary

April 30, 2013 Dallas, Texas

## PROXY STATEMENT TABLE OF CONTENTS

	<u>rage</u>
GENERAL INFORMATION	
PROPOSAL ONE – ELECTION OF DIRECTORS	5
General	5
Nominees for Election as Directors	
Vote Necessary to Elect Directors	11
Director Compensation.	12
Board Committees	
Corporate Governance	
Director Nomination Procedures	
STOCK OWNERSHIP	22
Principal Stockholders	22
Security Ownership of Management	23
MANAGEMENT	25
Executive Officers	25
Compensation Discussion and Analysis	26
Compensation Committee Report	36
Executive Compensation	36
Compensation Committee Interlocks and Insider Participation	45
Section 16(a) Beneficial Ownership Reporting Compliance	46
CERTAIN RELATIONSHIPS AND RELATED PARTY TRANSACTIONS	46
PROPOSAL TWO – ADVISORY VOTE TO APPROVE EXECUTIVE COMPENSATION	49
PROPOSAL THREE - RATIFICATION OF INDEPENDENT REGISTERED PUBLIC ACCOUNTING FIRM	
Vote Necessary to Ratify the Appointment	50
Report of the Audit Committee	50
Independent Auditor's Fees	
STOCKHOLDER PROPOSALS FOR 2014	
OTHER MATTERS	52
MULTIPLE STOCKHOLDERS SHARING ONE ADDRESS	52
Annual Report	52
OUESTIONS	53

#### HILLTOP HOLDINGS INC.

200 Crescent Court, Suite 1330 Dallas, Texas 75201

# PROXY STATEMENT 2013 Annual Meeting of Stockholders To be Held on June 12, 2013

#### GENERAL INFORMATION

The Notice of Internet Availability of Proxy Materials or this Proxy Statement and the accompanying proxy card, Notice of 2013 Annual Meeting of Stockholders and Annual Report on Form 10-K for the year ended December 31, 2012 were first mailed to all stockholders of record on or about April 30, 2013.

Unless otherwise indicated or unless the context otherwise requires, all references in this Proxy Statement to "the Company", "Hilltop", "we", "us", "our" and similar expressions are references to Hilltop Holdings Inc. All references to "NLASCO" are references to NLASCO, Inc., our wholly-owned property and casualty insurance holding company. All references to "PlainsCapital" are references to PlainsCapital Corporation, our wholly owned financial services holding company; references to the "Bank" refer to PlainsCapital Bank (a wholly owned subsidiary of PlainsCapital Corporation); references to "First Southwest" refer to First Southwest Holdings, LLC (a wholly owned subsidiary of the Bank) and its subsidiaries as a whole; and references to "PrimeLending" refer to PrimeLending, a PlainsCapital Company (a wholly owned subsidiary of the Bank) and its subsidiaries as a whole.

## Why am I receiving these proxy materials?

The Board of Directors of Hilltop Holdings Inc., or the Board of Directors, has made these materials available to you on the Internet or has delivered printed versions of these materials to you by mail in connection with the Board of Directors' solicitation of proxies for use at our 2013 Annual Meeting of Stockholders, or the Annual Meeting, which will take place at 10:00 a.m. (Dallas, Texas time) on Wednesday, June 12, 2013, at The Crescent Club, 200 Crescent Court, 17<sup>th</sup> Floor, Dallas, Texas 75201. This Proxy Statement describes matters on which you, as a stockholder, are entitled to vote. This Proxy Statement also gives you information on these matters so that you can make an informed decision.

## Why did I receive a one-page Notice in the mail regarding the Internet availability of proxy materials instead of printed proxy materials?

In accordance with rules promulgated by the Securities and Exchange Commission, or the SEC, instead of mailing a printed copy of our proxy materials to all of our stockholders, we have elected to furnish such materials to selected stockholders by providing access to these documents over the Internet. Accordingly, on or about April 30, 2013, we sent a Notice of Internet Availability of Proxy Materials, or the Notice, to selected stockholders of record and beneficial owners. These stockholders have the ability to access the proxy materials on a website referred to in the Notice or to request to receive a printed set of the proxy materials by calling the toll-free number found on the Notice. We encourage you to take advantage of the availability of the proxy materials on the Internet in order to help reduce the environmental impact of the Annual Meeting.

## How can I get electronic access to the proxy materials?

The Notice provides you with instructions regarding how to:

- view our proxy materials for the Annual Meeting on the Internet;
- > vote your shares after you have viewed our proxy materials;
- register to attend the meeting in-person;
- request a printed copy of the proxy materials; and
- instruct us to send our future proxy materials to you electronically by email.

Copies of the proxy materials are available for viewing at www.proxyvote.com.

You may have received proxy materials by email. Even if you received a printed copy of our proxy materials, you may choose to receive future proxy materials by email. Choosing to receive your future proxy materials by email will lower our costs of delivery and will reduce the environmental impact of our annual meetings. If you choose to receive our future proxy materials by email, you will receive an email next year with instructions containing a link to view those proxy materials and link to the proxy voting site. Your election to receive proxy materials by email will remain in effect until you terminate it or for so long as the email address provided by you is valid.

## What am I voting on?

At the Annual Meeting, stockholders will be asked to:

- Elect 21 directors to serve on our Board of Directors until the 2014 Annual Meeting of Stockholders and until their successors are duly elected and qualified;
- > Conduct an advisory vote to approve executive compensation;
- > Ratify the appointment of PricewaterhouseCoopers LLP as our independent registered public accounting firm for the fiscal quarter ended March 31, 2013; and
- Transact any other business that may properly come before the meeting and any adjournments or postponements of the meeting.

#### What are the Board of Directors' recommendations?

The Board of Directors recommends that you vote your shares:

- > FOR each of our director candidates:
- > FOR, on an advisory basis, the approval of the compensation of our named executive officers; and
- > FOR the ratification of the appointment of PricewaterhouseCoopers LLP as our independent registered public accounting firm for the fiscal quarter ended March 31, 2013.

#### Who is entitled to vote?

Holders of record of our common stock at the close of business on April 9, 2013, are entitled to vote at the meeting. Each stockholder is entitled to cast one vote for each share of common stock owned on each matter presented.

#### How do I vote?

If you are a stockholder of record, there are four ways to vote:

- > In Person. You may vote in person at the Annual Meeting. Bring your printed proxy card if you received one by mail. Otherwise, we will provide stockholders of record a ballot at the Annual Meeting. We recommend that you vote by proxy even if you plan to attend the Annual Meeting. You always can change your vote at the Annual Meeting.
- > Via the Internet. You may vote by proxy via the Internet by visiting www.proxyvote.com. Have your proxy card or Notice in hand when you access the website and follow the instructions to obtain your records and to create an electronic voting instruction form.
- > Via Telephone. If you received or requested printed copies of the proxy materials by mail, you may vote by proxy by calling the toll-free number found on the proxy card.
- > Via Mail. If you received or requested printed copies of the proxy materials by mail, you may vote by proxy by marking, signing and dating the proxy card and sending it back in the envelope provided.

If you have shares of our common stock that are held by a broker or other nominee, you may instruct your broker or nominee to vote your shares by following the instructions that the broker or nominee provides you. New York Stock Exchange rules prohibit your broker from voting for the election of directors and executive compensation on your behalf without specific voting instructions from you. Many brokers allow stockholders to provide voting instructions by mail, telephone and the Internet.

## How do proxies work?

Our Board of Directors is asking for your proxy. Giving your proxy to the persons named by us means you authorize them to vote your shares at the Annual Meeting in the manner you direct. You may vote for all, some or none of our director candidates, and you may vote for or against, or abstain from voting on, executive compensation and the ratification of the appointment of PricewaterhouseCoopers LLP as our independent registered public accounting firm for the fiscal quarter ended March 31, 2013.

If you are a stockholder of record, and you indicate when voting on the Internet or by telephone that you wish to vote as recommended by our Board of Directors or you sign and return the enclosed proxy card, but do not specify how your shares are to be voted, your shares will be voted **FOR** the election of all of our director candidates, **FOR** the approval of our executive compensation and **FOR** the ratification of the appointment of PricewaterhouseCoopers LLP as our independent registered public accounting firm for the fiscal quarter ended March 31, 2013.

If you are a beneficial owner of shares held in street name and you do not provide the organization that holds your shares with specific voting instructions, under the rules promulgated by the New York Stock Exchange, the organization that holds your shares may generally vote on "routine" matters at its discretion, but cannot vote on "non-routine" matters. If the organization that holds your shares does not receive instructions from you on how to vote your shares on a "non-routine" matter, that organization will inform the inspector of election that it does not have the authority to vote on such matters with respect to your shares, which is generally referred to as a "broker non-vote."

You may receive more than one proxy or voting card depending on how you hold your shares. Shares registered in your name are covered by one card. If you also hold shares through a broker or other nominee, you also may receive material from them asking how you want to vote. To be sure that all of your shares are voted, we encourage you to respond to each request you receive.

## Which matters are considered "routine" or "non-routine"?

The ratification of the appointment of PricewaterhouseCoopers LLP as our independent registered public accounting firm for the fiscal quarter ended March 31, 2013, is considered to be a "routine" matter. A broker or other nominee may generally vote on routine matters and, therefore, no broker non-votes are expected to exist with respect to this matter. All other matters set forth in this Proxy Statement are matters that we believe will be designated "non-routine" matters. A broker or other nominee cannot vote without instructions on non-routine matters and, therefore, there will be broker non-votes on all matters other than the ratification of the appointment of PricewaterhouseCoopers LLP.

## Can I change my vote or revoke my proxy after I have voted?

You may revoke your proxy and change your vote at any time before the final vote at the Annual Meeting, or earlier deadline specified in the Notice or the proxy card, by voting again via the Internet or by telephone (only your latest Internet or telephone proxy submitted prior to the Annual Meeting will be counted), by signing and returning a new proxy card or vote instruction form with a later date, or by attending the Annual Meeting and voting in person. Your attendance at the Annual Meeting, however, will not automatically revoke your proxy unless you vote again at the Annual Meeting or specifically request that your prior proxy be revoked by delivering, prior to the Annual Meeting, a written notice of revocation to the corporate Secretary at the address listed under "Questions" on page 53.

## Will my shares be voted if I don't sign a proxy?

If you hold your shares directly in your own name, they will not be voted unless you provide a proxy. Under certain conditions, shares that you own that are held by a broker or nominee may be voted even if you do not provide voting instructions to the broker or nominee. Brokerage firms have the authority under applicable rules to vote on certain "routine" matters, including the ratification of the appointment of auditors.

## What constitutes a quorum?

In order to carry on the business of the meeting, we must have a quorum. This means that at least a majority of the outstanding shares eligible to vote must be represented at the meeting, either in person or by proxy. Shares owned by us are not voted and do not count for this purpose. Both abstentions and broker non-votes (described below) are counted as present for purposes of determining the presence of a quorum. On April 9, 2013, we had 83,487,340 shares of common stock outstanding and entitled to vote at the meeting.

## How many votes are needed for approval?

## Election of Directors

Election of the director nominees requires the affirmative vote of a plurality of the votes cast on the matter. The director candidates receiving the highest number of affirmative votes of the shares entitled to be voted will be elected as directors. For purposes of the election of directors, abstentions and broker non-votes will not be counted as votes cast and will have no effect on the result of the vote. Stockholders may not cumulate votes in the election of directors.

## Advisory Vote to Approve Executive Compensation

The affirmative vote of a majority of the votes cast on the matter is required to approve, on an advisory basis, executive compensation. The Compensation Committee of the Board of Directors will review the results of this matter and will take the results into account in making future determinations concerning executive compensation. For purposes of the advisory vote on executive compensation, abstentions and broker non-votes will not be counted as votes cast and will have no effect on the result of the vote.

## Ratification of Independent Registered Public Accounting Firm

The appointment of PricewaterhouseCoopers LLP as our independent registered public accounting firm for the fiscal quarter ended March 31, 2013 will be ratified if this proposal receives the affirmative vote of a majority of the votes cast on the matter. Brokers have the authority to vote **FOR** this proposal in the absence of contrary instructions from a beneficial owner. If this appointment is not ratified by stockholders, the Audit Committee and Board of Directors may reconsider its recommendation and appointment, respectively. With respect to this proposal, abstentions and broker non-votes will not be counted as votes cast and will have no effect on the result of the vote.

## Who conducts the proxy solicitation?

Our Board of Directors is soliciting the proxies, and we will bear all costs of this solicitation, including the preparation, assembly, printing and mailing of this Proxy Statement. Copies of proxy materials will be furnished to banks, brokerage houses and other agents and nominees holding shares in their names that are beneficially owned by others so that they may forward the proxy materials to those beneficial owners. In addition, if asked, we will reimburse these persons for their reasonable expenses in forwarding the proxy materials to the beneficial owners. We have requested banks, brokerage houses and other custodians, nominees and fiduciaries to forward all proxy materials to the beneficial owners of the shares that they hold of record. Certain of our officers and employees also may solicit proxies on our behalf by mail, email, phone or fax or in person.

## What should I do if I want to attend in person?

You will need an admission ticket to attend the Annual Meeting. Attendance at the Annual Meeting will be limited to stockholders of record at the close of business on April 9, 2013 (or their authorized representatives) having an admission ticket or proof of their share ownership, and guests of the Company. If you plan to attend the meeting, please indicate this when you are voting by telephone or Internet or follow the instructions on your proxy card, and we will promptly mail an admission ticket to you.

If your shares are held in the name of a bank, broker, or other holder of record and you plan to attend the meeting, you can obtain an admission ticket in advance by providing proof of your ownership, such as a bank or brokerage account statement, to the corporate Secretary at the address listed under "Questions" on page 53. If you do not have an admission ticket, you must show proof of your ownership of the Company's common stock at the registration table at the door.

## PROPOSAL ONE - ELECTION OF DIRECTORS

#### General

At the recommendation of the Nominating and Corporate Governance Committee, our Board of Directors has nominated the director candidates named below.

Our Board of Directors oversees our management on your behalf. The Board of Directors reviews our long-term strategic plans and exercises direct decision-making authority on key issues, such as the authorization of dividends, the selection of the Chief Executive Officer, setting the scope of his authority to manage our day-to-day operations and the evaluation of his performance.

Our Board of Directors is not classified; thus, all of our directors are elected annually. The Nominating and Corporate Governance Committee has recommended, and our Board of Directors has nominated, for re-election all 21 persons currently serving as directors whose terms are expiring at the 2013 Annual Meeting of Stockholders.

If elected, each of the persons nominated as a director will serve until the next annual meeting of stockholders and until their successors are duly elected and qualified. Personal information on each of our nominees is given below.

In connection with our acquisition of PlainsCapital, we agreed to expand our Board of Directors and appoint nine additional directors from the directors serving on the PlainsCapital board of directors immediately prior to the closing of the acquisition. As a result, the Nominating and Corporate Governance Committee recommended the appointment of, and the Board of Directors appointed, the following legacy PlainsCapital directors to our Board of Directors effective November 30, 2012: Charlotte Jones Anderson, Tracy A. Bolt, Hill A. Feinberg, James R. Huffines, Lee Lewis, Andrew J. Littlefair, A. Haag Sherman, Robert C. Taylor, Jr. and Alan B. White.

Our Board of Directors has affirmatively determined that 12 of the 21 nominees for election as directors at the Annual Meeting have no material relationship with us (either directly or as a partner, stockholder or officer of an organization that has a relationship with us) and are independent within the meaning of the director independence requirements of the listing standards of the New York Stock Exchange, or NYSE. The independent directors are Charlotte Jones Anderson, Rhodes Bobbitt, Tracy A. Bolt, W. Joris Brinkerhoff, Charles R. Cummings, J. Markham Green, Jess T. Hay, William T. Hill, Jr., Andrew J. Littlefair, W. Robert Nichols, III, A. Haag Sherman and Robert C. Taylor, Jr. The determinations regarding the independence of these individuals were based upon information known by the members of the Board of Directors concerning each other and supplied by each of the directors for the purpose of this determination. In making its annual review on director independence, the Board of Directors considered transactions and relationships between each director and any member of his or her immediate family and the Company. The Board of Directors considered that four directors it determined to be independent-Ms. Anderson and Messrs. Bolt, Littlefair and Taylor-have, or a member of their immediate family or an affiliated company in which they are employed or in which they are a principal equity holder has, received loans from the Bank in the ordinary course of business that our Board of Directors did not view as compensation. In our management's opinion, these loans were made on substantially the same terms, including interest rates and collateral, as those prevailing at the time for comparable transactions by the Bank with other unaffiliated persons and do not involve more than normal risk of collectability. In addition, the Board of Directors considered transactions between the Bank and Clean Energy Finance, Inc., a subsidiary of Clean Energy Fuels Corp., a company for which Andrew J. Littlefair serves as a director and president and chief executive officer. Mr. Littlefair also beneficially owned 2.0% of Clean Energy Fuels Corp. at March 18, 2013. In 2012 and late 2011, the Bank purchased, in a series of transactions, an aggregate of approximately \$6.1 million in original principal amount of promissory notes issued by unaffiliated third parties from Clean Energy Finance, Inc. Although purchased at premium to the outstanding principal balance on the notes, at the time of purchase, the interest rates on the notes exceeded the market rates charged by the Bank on similar-type loans that it originated. Clean Energy Finance, Inc. performs the servicing on the notes at no cost to the Bank and sold the notes with recourse to Clean Energy Finance, Inc. in the event of default. The aggregate payments of the purchase prices in these transactions constituted less than 2% of the consolidated gross revenues of each of Clean Energy Fuels Corp. and the Company in 2012 and were made in the ordinary course of business in arms-length transactions, Mr. Littlefair did not have a direct financial interest in any of the transactions with Clean Energy Finance, Inc. Assuming the election of our 21 nominees, all of our directors, other than Messrs. Hill A. Feinberg,

Gerald Ford, Jeremy Ford, James R. Huffines, Lee Lewis, Clifton Robinson, Kenneth D. Russell, Carl Webb and Alan B. White, also will be "independent" directors, as set forth in our Director Independence Criteria. The full text of the Director Independence Criteria can be found in the "Corporate Information — Governance Documents" section of our website at www.hilltop-holdings.com. A copy also may be obtained upon request by writing our corporate Secretary at the address provided on page 53.

Our Board of Directors met six times during 2012. During 2012, no director attended fewer than 75% of the meetings of the Board of Directors and of the board committees on which he or she served. Because fewer than ten non-management stockholders usually attend our annual meetings in person, our Board of Directors has not adopted a formal policy with regard to director attendance at the annual meetings of stockholders. We, however, encourage members of the Board of Directors to attend annual meetings. Messrs. Jeremy Ford and Robert Nichols attended the 2012 annual meeting of stockholders.

#### Nominees for Election as Directors

## **Charlotte Jones Anderson** Age 46

Ms. Anderson has served as a director of Hilltop since our acquisition of PlainsCapital in November 2012. She previously served as a director of PlainsCapital from September 2009 to November 2012. She currently serves as Executive Vice President, Brand Management and President of Charities for the Dallas Cowboys Football Club, Ltd., a National Football League team. She has worked in various capacities for the Dallas Cowboys organization since 1990. A native of Little Rock, Arkansas, Ms. Anderson is a graduate of Stanford University where she earned a Bachelor of Science degree in Human Biology. Ms. Anderson is actively involved with a number of charitable and philanthropic organizations, including The Boys and Girls Clubs of America (regional trustee), the Salvation Army (board of directors), The Rise School (board of directors), the Southwest Medical Foundation (board of directors), the Dallas Symphony (board of directors), and the President's Advisory Counsel for The Dallas Center for Performing Arts Foundation.

## Rhodes R. Bobbitt Age 67

Mr. Bobbitt has served as a director of Hilltop since November 2005. Mr. Bobbitt is retired. From 1987 until June 2004, he served as a Managing Director and the Regional Office Manager of the Private Client Service Group of Credit Suisse First Boston/Donaldson, Lufkin & Jenrette. Mr. Bobbitt was formerly Vice President of Security Sales in the Dallas office of Goldman, Sachs & Company from 1969 until 1987. He also serves on the Board of Directors of First Acceptance Corporation, including the Nominating and Corporate Governance, Investment, and Audit Committees of that company.

## Tracy A. Bolt Age 49

Mr. Bolt has served as a director of Hilltop since our acquisition of PlainsCapital in November 2012. He previously served as a director of PlainsCapital from September 2009 to November 2012. In 1994, Mr. Bolt co-founded Hartman Leito & Bolt, LLP, an accounting and consulting firm based in Fort Worth, Texas, where he serves as a partner and is a member of the firm's executive and compensation committees. Mr. Bolt holds a Bachelor of Science and Master of Science from the University of North Texas, and he is a certified public accountant. He currently serves as a business advisor to numerous management teams, public and private company boards, not for profit organizations and trusts.

## W. Joris Brinkerhoff Age 61

Mr. Brinkerhoff has served as a director of Hilltop since June 2005. Mr. Brinkerhoff founded a Native American-owned joint venture, Doyon Drilling Inc. J.V., in 1981 and served as its operations Chief Executive Officer and Chief Financial Officer until selling his venture interests in 1992. Doyon Drilling Inc. J.V. designed, built, leased and operated state of the art mobile drilling rigs for ARCO and British Petroleum in conjunction with their development of the North Slope Alaska petroleum fields. Mr. Brinkerhoff currently manages, on a full-time basis, family interests, including oil and gas production, a securities portfolio and various other business interests. He

actively participates in numerous philanthropic organizations.

Charles R. Cummings Age 76 Mr. Cummings has served as a director of Hilltop since October 2005. Mr. Cummings currently serves as the Co-Manager of Acoustical Control LLC, a provider of noise abatement primarily for the oil and gas industry; DQB Solutions, LLC, a service provider to the waste industry; and Argyle Equipment, LLC, a lessor of equipment to the waste industry. In addition, Mr. Cummings is the President and Chief Executive Officer of CB Resources LLC, an investor in the oil and natural gas industry, and Container Investments, LLC, a lessor of equipment to the waste industry, each of which positions he has held since 1999 and 1991, respectively. He also currently serves as Chairman of Aaren Scientific, Inc., a manufacturer of intraocular lenses used in cataract surgery. From 1998 through 2008, he was the Chairman and Chief Executive Officer of Aaren Scientific, Inc. and its predecessors. In 1994, Mr. Cummings co-founded I.E.S.I. Corporation, a regional, non-hazardous waste management company, and serving as a director until its sale in 2005. Prior to that, he served as a Managing Director of AEA Investors, Inc., a private investment firm. Prior to 1979, he was a partner with Arthur Young & Company.

Hill A. Feinberg Age 66 Mr. Feinberg has served as Chairman and Chief Executive Officer of First Southwest since 1991. He has also served as a director of Hilltop since our acquisition of PlainsCapital in November 2012. He previously served as a director of PlainsCapital from December 31, 2008 (in conjunction with PlainsCapital's acquisition of First Southwest) to November 2012. Prior to joining First Southwest, Mr. Feinberg was a senior managing director at Bear Stearns & Co. Mr. Feinberg is a past chairman of the Municipal Securities Rulemaking Board, the self-regulatory organization with responsibility for authoring the rules that govern the municipal securities activities of registered brokers. Mr. Feinberg also is a member of the board of directors of Energy XXI (Bermuda) Limited, a public company, and serves as an advisory director of Hall Phoenix Energy, LLC and as the non-executive chairman of the board of directors of General Cryogenics, Inc.

Gerald J. Ford Age 68 Mr. Ford has served as Chairman of the Board of Hilltop since August 2007, and has served as a director of Hilltop since June 2005. Mr. Ford served as interim Chief Executive Officer of Hilltop from January 1, 2010 until March 11, 2010. Mr. Ford is a banking and financial institutions entrepreneur who has been involved in numerous mergers and acquisitions of private and public sector financial institutions, primarily in the Southwestern United States, over the past 35 years. In that capacity, he acquired and consolidated 30 commercial banks from 1975 to 1993, forming First United Bank Group, Inc., a multi-bank holding company for which he functioned as Chairman of the Board and Chief Executive Officer until its sale in 1994. During this period, he also led investment consortiums that acquired numerous financial institutions, forming in succession, First Gibraltar Bank, FSB, First Madison Bank, FSB and First Nationwide Bank. Mr. Ford also served as Chairman of the Board of Directors and Chief Executive Officer of Golden State Bancorp Inc. and its subsidiary, California Federal Bank, FSB, from 1998 to 2002. He currently participates on the boards of directors of McMoRan Exploration Co., Freeport McMoRan Copper and Gold Inc., SWS Group, Inc. and Scientific Games Corporation. Mr. Ford previously served as Chairman of Pacific Capital Bancorp and a director of First Acceptance Corporation and Triad Financial Corporation. Mr. Ford also currently serves on the Board of Trustees of Southern Methodist University, is the Co-Managing Partner of Ford Financial Fund II, L.P., a private equity fund. Hilltop's President and Chief Executive Officer, Jeremy B. Ford, is the son of Mr. Ford, and Hilltop's General Counsel and Secretary, Corey G. Prestidge, is the son-in-law of Mr. Ford.

Jeremy B. Ford Age 38

Mr. Jeremy B. Ford has served as President, Chief Executive Officer and a director of Hilltop since March 2010. Mr. Jeremy B. Ford worked in the financial services industry for over twelve years, primarily focused on investments in, and acquisitions of, depository institutions and insurance and finance companies. He also is one of the individuals who provided services to Hilltop under the prior Management Services Agreement with Diamond A Administration Company, LLC. Accordingly, he has been actively involved in numerous potential acquisitions for Hilltop, the acquisition of NLASCO, Inc. in 2007 and PlainsCapital in 2012, and the divestiture of the mobile home communities business in 2007. Mr. Jeremy B. Ford also is currently Chairman of the Board of First Acceptance Corporation. Prior to becoming President and Chief Executive Officer of Hilltop, he was a principal of Ford Financial Fund, L.P., a private equity fund. From 2004 to 2008, he worked for Diamond A-Ford Corporation, where he was involved in various investments made by a family limited partnership. Prior to that, he worked at Liberté Investors Inc. (now First Acceptance Corporation), California Federal Bank, FSB (now Citigroup Inc.), and Salomon Smith Barney (now Citigroup Inc.). Jeremy Ford is the son of Gerald J. Ford, Hilltop's Chairman of the Board, and the brother-in-law of Corey G. Prestidge, Hilltop's general counsel and secretary.

J. Markham Green Age 69 Mr. Green has served as a director of Hilltop since February 2004. Mr. Green is a private investor. From 2001 to 2003, he served as Vice Chairman of the Financial Institutions and Governments Group in investment banking at JP Morgan Chase. From 1993 until joining JP Morgan Chase, Mr. Green was involved in the start-up, and served on the boards; of eight companies, including Affordable Residential Communities Inc., the predecessor company to Hilltop Holdings Inc. From 1973 to 1992, Mr. Green served in various capacities at Goldman, Sachs & Co. in investment banking. He was a general partner of Goldman, Sachs & Co. and co-head of its Financial Services Industry Group. Mr. Green is a member of the board of directors of MENTOR/The National Mentoring Partnership. Mr. Green previously served as Chairman of the Board of PowerOne Media LLC.

Jess T. Hay Age 82 Mr. Hay has served as a director of Hilltop since March 2009. Mr. Hay is the retired Chairman and Chief Executive Officer of Lomas Financial Corporation, formerly a diversified financial services company engaged principally in mortgage banking, retail banking, commercial leasing and real estate lending, and of Lomas Mortgage USA, a mortgage banking institution, from which he retired in December 1994. Since 1987, Mr. Hay has been Chairman of the Texas Foundation for Higher Education, a non-profit organization dedicated to promoting higher education in the State of Texas. As Chairman and Chief Executive Officer of Lomas Financial Corporation, which included during his tenure, a total of five different corporations listed on the New York Stock Exchange, Mr. Hay has had extensive experience with all of the major functions within the operations of a public company. He is retiring as a director of Viad Corp. at its annual meeting in 2013, and previously served as a director of Trinity Industries, Inc. from 1965 to 2011, Exxon Mobil from 1982 to 2001, SBC Communications (now AT&T) from 1985 to 2004 and MoneyGram International, Inc. from 2004 to 2010.

William T. Hill, Jr. Age 70 Mr. Hill has served as a director of Hilltop since April 2008. He currently has his own law firm. Prior to 2012, Mr. Hill was of counsel at Fitzpatrick Hagood Smith & Uhl, a criminal defense firm. Prior to that, Mr. Hill served as the Dallas District Attorney and the Chief Prosecuting Attorney of the Dallas District Attorney's office. During his tenure at the District Attorney's office, Mr. Hill restructured the office of 250 lawyers and 150 support personnel, including the computerization of the office in 1999. For more than four decades, Mr. Hill has been a strong community leader serving on a number of charitable boards and receiving numerous civic awards, including President of the SMU Mustang Board of Directors and Chairman of the

Doak Walker Running Back Award for its first year. Mr. Hill currently serves on the board of directors of Oncor Electric Delivery Company LLC, Oncor Electric Delivery Holdings Company LLC and Baylor Hospital Foundation, and is actively involved in the Mercy Street Mission. Mercy Street is a Christian-based organization serving West Dallas children by placing mentors with the children.

**James R. Huffines** Age 62

Mr. Huffines is the President and Chief Operating Officer of PlainsCapital, a position he has held since November 2010. He has served as a director of Hilltop since our acquisition of PlainsCapital in November 2012. He previously served as a director of PlainsCapital from May 2011 to November 2012. Prior to that, Mr. Huffines served as the Chairman of the Central and South Texas region of PlainsCapital Bank, a position he held since joining PlainsCapital in 2001. Mr. Huffines holds a Bachelor of Business Administration in Finance from the University of Texas. He serves on the board of privately held Energy Future Holdings (formerly TXU Corp.), and is the chairman of its audit committee. In addition, Mr. Huffines previously served as Chairman of the University of Texas System Board of Regents for over four years. Mr. Huffines also participates in many community and business organizations, including serving as a member of the advisory board of Texas Lyceum; the Board of Trustees of the Bob Bullock Texas State History Museum Foundation; the Executive Committee of the Chancellor's Council at the University of Texas System; and a member of the Texas Philosophical Society.

Lee Lewis Age 61 Mr. Lewis has served as a director of Hilltop since our acquisition of PlainsCapital in November 2012. He previously served as a director of PlainsCapital from 1989 to November 2012. He founded in 1976, and currently serves as the chief executive officer of, Lee Lewis Construction, Inc., a construction firm based in Lubbock, Texas. Mr. Lewis graduated from Texas Tech University and is a member of the American General Contractors Association, West Texas Chapter, the Chancellors Council for the Texas Tech University System, and the Red Raider Club.

Andrew J. Littlefair Age 52

Mr. Littlefair has served as a director of Hilltop since our acquisition of PlainsCapital in November 2012. He previously served as a director of PlainsCapital from September 2009 to November 2012. He is a co-founder of Clean Energy Fuels Corp., a provider of compressed and liquefied natural gas in the United States and Canada that is publicly traded on the NASDAQ Global Select Market, and has served as that company's President, Chief Executive Officer and a director since 2001. From 1996 to 2001, Mr. Littlefair served as President of Pickens Fuel Corp., and from 1987 to 1996, he served in various management positions at Mesa, Inc., an energy company. From 1983 to 1987, Mr. Littlefair served in the Reagan Administration as a Staff Assistant to the President. He is currently Chairman of NGV America, the leading U.S. advocacy group for natural gas vehicles. He earned a Bachelor of Arts in Political Science from the University of Southern California.

W. Robert Nichols, III Age 68 Mr. Nichols has served as a director of Hilltop since April 2008. Mr. Nichols has been a leader in the construction machinery business since 1966. He was the president of Conley Lott Nichols, a dealer for several manufacturers of construction machinery, until its sale in 2012. He has served on numerous bank and bank holding company boards, including United Mexico Bancorp and Ford Bank Group. Mr. Nichols is active in civic and charitable activities, serving as an active director at M.D. Anderson Hospital, The Nature Conservancy of Texas, Mercy Street and Baylor Hospital Emergency Center capital campaign.

## C. Clifton Robinson Age 75

Mr. Robinson has served as a director of Hilltop since March 2007. From 2000 until its acquisition by a subsidiary of Hilltop in January 2007, Mr. Robinson was Chairman of the Board and Chief Executive Officer of NLASCO, Inc., an insurance holding company domiciled in Texas. Until December 2012, Mr. Robinson served as Chairman of the Board of NLASCO, Inc. In 2000, Mr. Robinson formed NLASCO, Inc. in conjunction with the acquisition of American Summit Insurance Company and the reacquisition of National Lloyds Insurance Company, which he had initially acquired in 1964 and later sold. In 1979, he organized National Group Corporation for the purpose of purchasing insurance companies and related businesses. In 1964, he became the President and Chief Executive Officer of National Lloyds Insurance Company in Waco, Texas, one of the two current insurance subsidiaries of NLASCO, Inc. From 1964 to the present, Mr. Robinson has participated in the formation, acquisition and management of numerous insurance business enterprises. Mr. Robinson established the Robinson-Lanham Insurance Agency in 1961. He previously has held positions with various insurance industry associations, including Vice-Chairman of the Board of Texas Life and Health Guaranty Association, President of the Independent Insurance Agents of Waco-McLennan County and member of the board of directors of the Texas Life Insurance Association and the Texas Medical Liability Insurance Underwriting Association. Mr. Robinson currently serves on the Board of Trustees of the Scottish Rite Hospital for Children in Dallas, Texas.

## Kenneth D. Russell Age 64

Mr. Russell has served as a director of Hilltop since August 2010. Mr. Russell is a former member of the managing board of directors for KPMG Deutsche Treuhand-Gesellschaft Aktiengesellschaft (KPMG DTG). While a member of KPMG DTG, Mr. Russell served in leadership of Audit-Financial Services. Subsequent to his service as a member of the German firm leadership, he functioned as a freelance strategic advisory to KPMG DTG's managing board of directors, working directly with members of its executive committee. Most recently he has participated in the integration of the UK and German KPMG firms in the formation of KPMG Europe and headed a partner development program, which focuses on assisting partners in becoming better businessmen, as well as technicians. Prior to joining KPMG DTG, Mr. Russell was the lead financial services partner in the US KPMG LLP's Department of Professional Practice in New York. His responsibilities in the Department of Profession Practice included leading the financial instruments, structured financing and securitization topic teams, and he was one of KPMG's leading consultants on financial instruments, hedging and securitization accounting issues. Prior to joining the Department of Professional Practice at KPMG in 1993, Mr. Russell spent 20 years in KPMG's Dallas office and had engagement responsibilities for several significant regional banking, thrift and other financial services clients. He currently serves as a Financial Advisor with Diamond A Administration Company, LLC, an affiliate of Gerald J. Ford.

## A. Haag Sherman Age 47

Mr. Sherman has served as a director of Hilltop since our acquisition of PlainsCapital in November 2012. He previously served as a director of PlainsCapital from September 2009 to November 2012. Mr. Sherman co-founded and is a partner and non-executive vice chairman of Salient Partners, L.P., a \$16 billion investment firm based in Houston, Texas. Mr. Sherman has served in various executive capacities with Salient Partners since 2002, including Chief Executive Officer and Chief Investment Officer. Mr. Sherman serves on the board of directors of The Endowment Fund complex, Salient Absolute Return Fund complex, Salient MLP & Energy Infrastructure Fund (NYSE: SMF) and Blue Dolphin Energy Company (Nasdaq: BDCO). Mr. Sherman is an honors graduate of the University of Texas School of Law and a cum laude graduate of Baylor University. He is a certified public accountant and a member of the State Bar of Texas.

Robert C. Taylor, Jr. Age 65

Mr. Taylor has served as a director of Hilltop since our acquisition of PlainsCapital in November 2012. He previously served as a director of PlainsCapital from 1997 to November 2012. He has been engaged in the wholesale distribution business in Lubbock, Texas since 1971. In February 2009, Mr. Taylor was appointed to serve as Chief Executive Officer for United Supermarkets, LLC, a retail grocery business in Texas since 1915. Prior to that appointment, Mr. Taylor served as the Vice President of Manufacturing and Supply Chain for United Supermarkets since 2007. From 2002 to 2007, Mr. Taylor was the President of R.C. Taylor Distributing, Inc., a business engaged in the business of general merchandise, candy and tobacco to retail outlets in West Texas and Eastern New Mexico. Mr. Taylor is a 1971 graduate of Texas Tech University. He is chairman of the Lubbock Downtown Tax Increment Finance Redevelopment Committee and serves on the Texas Tech Chancellors Advisory Board.

Carl B. Webb Age 63 Mr. Webb has served as a director of Hilltop since June 2005. From August 2010 until December 2012, Mr. Webb served as the Chief Executive Officer of Pacific Capital Bancorp and as Chairman of the Board and Chief Executive Officer of Santa Barbara Bank & Trust, N.A. He was a Senior Principal of Ford Financial Fund, L.P., a private equity fund that was the parent company of SB Acquisition Company LLC, the majority stockholder of Pacific Capital Bancorp prior to its sale to UnionBanCal Corporation. Mr. Webb also is the Co-Managing Partner of Ford Financial Fund II, L.P., a private equity fund. In addition, Mr. Webb has served as a consultant to Hunter's Glen/Ford, Ltd., a private investment partnership, since November 2002. He served as the Co-Chairman of Triad Financial Corporation, a privately held financial services company, from July 2007 to October 2009, as was the interim President and Chief Executive Officer from August 2005 to June 2007. Previously, Mr. Webb was the President and Chief Operating Officer and a Director of Golden State Bancorp Inc. and its subsidiary, California Federal Bank, FSB, from September 1994 to November 2002. Prior to his affiliation with California Federal Bank, FSB, Mr. Webb was the President and Chief Executive Officer of First Madison Bank, FSB (1993 to 1994) and First Gibraltar Bank, FSB (1988 to 1993), as well as President and a Director of First National Bank at Lubbock (1983 to 1988). Mr. Webb also is a director of Prologis, Inc. He is a former director of Pacific Capital Bancorp, M&F Worldwide Corp., Plum Creek Timber Company and Triad Financial Corporation.

Alan B. White Age 64

Mr. White is one of PlainsCapital's founders. He has served as Chairman and Chief Executive Officer of PlainsCapital since 1987. He has served as a director of Hilltop since our acquisition of PlainsCapital in November 2012 and is the Vice-Chairman of the Board of Directors and the Chairman of Hilltop's Executive Committee. Mr. White received his Bachelors of Business Administration in Finance at Texas Tech University. Mr. White's current charitable and civic service includes serving as a member of the Cotton Bowl Athletic Association Board of Directors, the MD Anderson Cancer Center Living Legend Committee and the Dallas Citizens Council. He was also the founding chairman of the Texas Tech School of Business Chief Executive's Roundtable; the former Chairman of the Texas Tech Board of Regents, the Covenant Health System Board of Trustees, and the Methodist Hospital System Board of Trustees; and a member of the Texas Tech University President's Council and the Texas Hospital Association Board.

## **Vote Necessary to Elect Directors**

Election of the director nominees requires the affirmative vote of a plurality of the votes cast on the matter. The director candidates receiving the highest number of affirmative votes of the shares entitled to be voted will be elected as directors. For purposes of the election of directors, abstentions and broker non-votes will not be counted as votes cast and will have no effect on the result of the vote. Under applicable rules, a broker or other nominee

does not possess the authority to vote for the director nominees in the absence of instructions from the beneficial owner of the relevant shares. Stockholders may not cumulate votes in the election of directors.

## THE BOARD OF DIRECTORS UNANIMOUSLY RECOMMENDS A VOTE "FOR" THE ELECTION OF EACH OF THE NOMINEES IDENTIFIED ABOVE.

## **Director Compensation**

#### General

Members of our Board of Directors who also are full-time employees do not receive any compensation for their service on the Board of Directors or any committee of the Board of Directors. All other directors receive the following compensation for their service on the Board of Directors:

- \$40,000 annual retainer; and
- \$2,000 fee for participation in each meeting of the Board of Directors at which attendance in person is requested (one-half of that fee is paid for participation in any meeting at which attendance is requested by telephone).

In addition, members of board committees receive the following additional compensation:

- Audit Committee—\$65,000 annual fee for the chairperson of the committee;
- Nominating and Corporate Governance Committee—\$10,000 annual fee for the chairperson of the committee;
- Compensation Committee—\$10,000 annual fee for the chairperson of the committee;
- Investment Committee—\$25,000 annual fee for the chairperson of the committee;
- Merger and Acquisition Committee—\$10,000 annual fee for the chairperson of the committee; and
- \$1,000 fee for participation in each meeting of a board committee.

Members of our Board of Directors may elect to receive their aggregate Board of Directors and board committee compensation:

- entirely in the form of cash;
- entirely in the form of common stock; or
- one-half in cash and one-half in common stock.

Cash and shares of common stock are paid and issued, respectively, in arrears on a calendar quarterly basis, with no vesting requirements. Customarily, these payments and issuances occur by the 15th day of the month following the applicable calendar quarter-end. The value of the common stock awarded is based upon the average closing price per share of our common stock for the last ten consecutive trading days of the applicable calendar quarter. In lieu of fractional shares of common stock that would otherwise be issuable to directors, we pay cash to the director based upon the value of those fractional shares at the value the shares are awarded to the director. If a director does not serve for the entire calendar quarter, that director is compensated based upon the time of service during the applicable calendar quarter.

Each member of our Board of Directors is reimbursed for out-of-pocket expenses associated with his service on, and attendance at, Board of Directors or board committee meetings. Other than as described above, members of our Board of Directors receive no additional compensation for their service on the Board of Directors or board committees.

## Political Action Committee Matching Program

The NLASCO Political Action Committee, or the PAC, is a separate segregated fund that was formed to make political contributions. To encourage participation in the PAC by eligible participants, for each contribution made to the PAC by an eligible individual contributor, Hilltop makes a matching contribution to any Section 501(c)(3) organization of the contributor's choice, dollar for dollar, up to the maximum amount an eligible individual can contribute to the PAC in a given calendar year. Under this program, no contributor to the PAC receives any financial, tax or other tangible benefit or premium from either Hilltop or the recipient charities. This program is completely voluntary.

## 2012 Director Compensation

## Director Compensation Table for 2012<sup>(a)</sup>

	Fees earned or paid in cash	Stock awards	Total
Name	(\$)	(\$)	(\$)
Charlotte Jones Anderson	3,333	-	3,333 (b)
Rhodes Bobbit	101,000	-	101,000
Tracy A. Bolt	3,333	_	3,333 (b)
W. Joris Brinkerhoff	54,000	-	54,000
Charles R. Cummings	127,000	-	127,000
Hill A. Feinberg	-	-	-
Gerald J. Ford	54,000	-	54,000
Jeremy B. Ford	-	-	-
J. Markham Green	58,000	-	58,000
Jess T. Hay	68,000	-	68,000
William T. Hill, Jr.	62,000	-	62,000
James Huffines		-	-
Lee Lewis	3,333	-	3,333 (b)
Andrew J. Littlefair	3,333	-	3,333 (b)
W. Robert Nichols, III	68,000	-	68,000
C. Clifton Robinson	50,000	-	50,000
Kenneth D. Russell	50,000	-	50,000
A. Haag Sherman	3,333	-	3,333 (b)
Robert C. Taylor, Jr.	3,333	-	3,333 (b)
Carl B. Webb	-	50,000	50,000
Alan B. White	-	-	-

<sup>(</sup>a) Fees earned for services performed in 2012 include annual retainers, meeting fees and chairperson remuneration. Aggregate fees paid to non-employee directors for annual retainers and committee chairmanships were paid quarterly in arrears. Cash was paid in lieu of the issuance of fractional shares. Service for any partial quarter is calculated and paid on the basis of time served during the applicable calendar quarter. Non-employee directors are solely responsible for the payment of taxes payable on remuneration paid by the Company. The value of stock awarded was determined based upon the average closing price per share of our common stock for the last ten consecutive trading days of the calendar quarter during which the stock was earned; however, the amount reported in the table for each stock award was determined in accordance with FASB ASC Topic 718.

<sup>(</sup>b) Represents service as a director since November 30, 2012.

As described above, the 2012 stock awards were issued to each non-employee director who elected to receive all or part of his director compensation in the form of our common stock, generally within 15 days following each applicable calendar quarter-end. All of our personnel, as well as non-employee directors, are subject to trading restrictions with regard to our common stock, and trading may only occur during a "trading window." Provided that any such party does not possess material, non-public information about us, this trading period commences on the second business day after the public release of quarterly or annual financial information and ends one month after the public release of that information.

The following numbers of shares of our common stock were issued to our directors for services performed during 2012: Carl B. Webb—3,765 shares.

Each of the above directors had outstanding the following aggregate numbers of shares of our common stock awarded for services performed on behalf of us from election or appointment through the end of fiscal 2012: Rhodes Bobbitt—1,562 shares; W. Joris Brinkerhoff—9,943 shares; Charles R. Cummings—5,379 shares; Gerald J. Ford—2,893 shares; J. Markham Green—3,872 shares; and Carl B. Webb—32,172 shares. For further information about the stockholdings of these directors and our management, see "Stock Ownership—Security Ownership of Management" commencing on page 23 of this Proxy Statement.

#### **Board Committees**

#### General

The Board of Directors appoints committees to assist it in carrying out its duties. In particular, committees work on key issues in greater detail than would be practical at a meeting of all the members of the Board of Directors. Each committee reviews the results of its deliberations with the full Board of Directors.

The standing committees of the Board of Directors currently consist of the Audit Committee, the Compensation Committee, the Executive Committee, the Merger and Acquisition Committee, the Nominating and Corporate Governance Committee and the Investment Committee. Current copies of the charters for the Audit Committee, the Compensation Committee, the Merger and Acquisition Committee, the Nominating and Corporate Governance Committee and the Investment Committee, as well as our Corporate Governance Guidelines, Code of Business Conduct and Ethics and Code of Ethics for Chief Executive and Senior Financial Officers, may be found on our website at www.hilltop-holdings.com, under the heading "Corporate Information —Governance Documents." Printed versions also are available to any stockholder who requests them by writing to our corporate Secretary at the address listed under "Questions" on page 53. A more detailed description of these committees is set forth below. Our Board of Directors may, from time to time, establish certain other committees to facilitate our management.

#### Committee Membership

The following table shows the current membership of, and the 2012 fiscal meeting information for, each of the committees of the Board of Directors.

Name	Audit Committee	Compensation Committee	Nominating and Corporate Governance Committee	Investment Committee	Merger and Acquisition Committee	Executive Committee (a)
Charlotte Jones Anderson			ŧ		•	
Rhodes Bobbit		•		Chairman	•	
Tracy A. Bolt	1				•	
W. Joris Brinkerhoff		•				
Charles R. Cummings	Chairman				1	
Hill A. Feinberg						•
Gerald J. Ford						•
Jeremy B. Ford						•
J. Markham Green	•			•		
Jess T. Hay					Chairman	
William T. Hill, Jr.		•	•		+	
James Huffines						
Lee Lewis				•		
Andrew J. Littlefair		•				
W. Robert Nichols, III			Chairman		•	
C. Clifton Robinson						
Kenneth D. Russell						
A. Haag Sherman		Chairman		•		
Robert C. Taylor, Jr.			t		•	
Carl B. Webb						•
Alan B. White						Chairman
Meetings in Fiscal 2012	4	4	4	4	4	-

<sup>(</sup>a) The Executive Committee was formed in 2013.

#### **Audit Committee**

We have a standing Audit Committee established within the meaning of Section 3(a)(58)(A) of the Securities Exchange Act of 1934. The Audit Committee helps our Board of Directors ensure the integrity of our financial statements, the qualifications and independence of our independent registered public accounting firm and the performance of our internal audit function and independent registered public accounting firm. In furtherance of those matters, the Audit Committee assists in the establishment and maintenance of our internal audit controls, selects, meets with and assists the independent registered public accounting firm, oversees each annual audit and quarterly review and prepares the report that federal securities laws require be included in our annual proxy statement, which appears on page 50. Mr. Cummings has been designated as Chairman, and Messrs. Green and Bolt are members, of the Audit Committee. Until January 9, 2013, Mr. Bobbitt also served as a member of the Audit Committee. Our Board of Directors has reviewed the education, experience and other qualifications of each member of the Audit Committee. Based upon that review, our Board of Directors has determined that each of Mr. Cummings and Mr. Bolt qualify as an "audit committee financial expert," as defined by the rules of the Securities and Exchange Commission, and each member is independent for purposes of audit committee members, as set forth in the New York Stock Exchange's listing standards. Currently, none of our Audit Committee members serve on the audit committees of three or more public companies.

#### Compensation Committee

The Compensation Committee reviews and approves the compensation and benefits of our executive officers, administers our approved annual incentive plan and our 2003 and 2012 equity incentive plans and produces the annual report on executive compensation for inclusion in our annual proxy statement, which appears on page 36. Each member is independent in accordance with the listing standards of the New York Stock Exchange.

## Nominating and Corporate Governance Committee

The Nominating and Corporate Governance Committee's purpose is as follows:

- Identify, screen and recommend to our Board of Directors individuals qualified to serve as members, and on committees, of the Board of Directors;
- Advise our Board of Directors with respect to the composition, procedures and committees of the Board of Directors;
- Advise our Board of Directors with respect to the corporate governance principles applicable to the Company; and
- Oversee the evaluation of the Board of Directors and our management.

Each member is independent in accordance with the listing standards of the New York Stock Exchange.

## **Investment Committee**

The Investment Committee is responsible for, among other things, reviewing investment policies, strategies and programs; reviewing the procedures that we utilize in determining that funds are invested in accordance with policies and limits approved by the Investment Committee; and reviewing the quality and performance of our investment portfolios and the alignment of asset duration to liabilities.

## Merger and Acquisition Committee

The purpose of the Merger and Acquisition Committee is to review potential mergers, acquisitions or dispositions of material assets or a material portion of any business proposed by management and to report its findings and conclusions to the Board of Directors. Each member is independent in accordance with the listing standards of the New York Stock Exchange.

## **Executive Committee**

The Executive Committee, with certain exceptions, has the power and authority of the Board of Directors to manage the affairs of the Company between meetings of the Board of Directors.

#### **Corporate Governance**

#### General

We are committed to good corporate governance practices and, as such, we have adopted formal corporate governance guidelines to enhance our effectiveness. The guidelines govern, among other things, board member qualifications, responsibilities, education, management succession and executive sessions. A copy of the corporate governance guidelines may be found at our corporate website at www.hilltop-holdings.com under the heading "Corporate Information –Governance Documents." A copy also may be obtained upon request from our corporate Secretary at the address listed under "Questions" on page 53.

## **Board Leadership Structure**

Except for a brief period in 2010 where Mr. Gerald J. Ford served as interim Chief Executive Officer, historically, we have separated the offices of Chief Executive Officer and Chairman of the Board as a means of separating management of the Company from our Board of Director's oversight of management. Separating these roles also enabled an orderly leadership transition when Mr. Larry Willard retired at the conclusion of 2009. We believe, at this time, that this structure provides desirable oversight of our management and affairs. We have in the past appointed, and will continue to appoint, lead independent directors as circumstances require.

#### Risk Oversight

Our Board of Directors oversees an enterprise-wide approach to risk management, intended to support the achievement of organizational objectives, including strategic objectives, to improve long-term organizational performance and enhance stockholder value. Our Board of Directors is actively involved in establishing and

refining our business strategy, including assessing management's appetite for risk and determining the appropriate level of overall risk for the Company. We may conduct assessments in the future as circumstances warrant.

While the Board of Directors has the ultimate oversight responsibility for the risk management process, various committees of the Board of Directors also have responsibility for risk management. In particular, the Audit Committee focuses on financial risk, including internal controls, and, from time to time, discusses and evaluates matters of risk, risk assessment and risk management with our management team. The Compensation Committee is responsible for overseeing the management of risk associated with our compensation policies and arrangements. The Nominating and Corporate Governance Committee ensures that the internal rule processes by which we are governed are consistent with prevailing best governance practices and applicable laws and regulations. Finally, the Investment Committee ensures that our funds are invested in accordance with policies and limits approved by it. Our Senior Officer Code of Ethics, Code of Business Conduct and Ethics, Committee Charters and other governance documents are reviewed by the appropriate committees annually to confirm continued compliance, ensure that the totality of our risk management processes and procedures is appropriately comprehensive and effective and that those processes and procedures reflect established best practices.

## **Board Performance**

Our Board of Directors conducts an annual survey of its members regarding its performance and reviews the results of the survey with a view to improving efficacy and effectiveness of the Board of Directors. In addition, the full Board of Directors reviews annually the qualifications and effectiveness of the Audit Committee and its members.

## **Director Qualifications for Service**

As described below, the Nominating and Corporate Governance Committee considers a variety of factors when a candidate is being considered to fill a vacancy on the Board of Directors or when nomination of an incumbent director for re-election is under consideration. The Nominating and Corporate Governance Committee and the Board of Directors strive to balance a diverse mix of experience, perspective, skill and background with the practical requirement that the Board of Directors will operate collegially, with the common purpose of overseeing our business on behalf of our stockholders. All of our directors possess relevant experience, and each of them approaches the business of the Board of Directors and their responsibilities with great seriousness of purpose. The following describes, with respect to each director, his or her particular experience, qualifications, attributes and skills that qualify him to serve as a director:

Charlotte Jones Anderson	Ms. Anderson has significant managerial and executive officer experience with large entrepreneurial businesses and provides the Board of Directors the perspective of one of PlainsCapital's significant customers.
Rhodes Bobbitt	Mr. Bobbitt has an extensive investment background. This is particularly important given our available cash on hand and the investment portfolios at our subsidiaries.
Tracy A. Bolt	Mr. Bolt has significant experience concerning accounting matters that is essential to our Audit Committee's and Board of Directors' oversight responsibilities.
W. Joris Brinkerhoff	Mr. Brinkerhoff has participated, and continues to participate, in a number of business interests. Accordingly, he brings knowledge and additional perspectives to our Board of Directors from experiences with those interests.
Charles R. Cummings	Mr. Cummings has an extensive operational and accounting background. His expertise in these matters brings considerable strength to our Audit Committee and Board of Directors in these areas.

Hill A. Feinberg

Mr. Feinberg has extensive knowledge and experience concerning PlainsCapital's financial advisory segment and the industry in which it operates through his extended period of service to First Southwest.

Gerald J. Ford

Mr. Ford has been a financial institutions entrepreneur and private investor involved in numerous mergers and acquisitions of private and public sector financial institutions over the past 35 years. His extensive banking industry experience and educational background provide him with significant knowledge in dealing with financial, accounting and regulatory matters, making him a valuable member of our Board of Directors. In addition, his service on the boards of directors and audit and corporate governance committees of a variety of public companies gives him a deep understanding of the role of the Board of Directors.

Jeremy B. Ford

Mr. Jeremy B. Ford's career has focused on mergers and acquisitions in the financial services industry. Accordingly, he has been actively involved in numerous acquisitions, including our acquisition of NLASCO, Inc. and our acquisition of PlainsCapital Corporation. His extensive knowledge of our operations makes him a valuable member of our Board of Directors.

J. Markham Green

Mr. Green has an extensive background in financial services, as well as board service. His investment banking background also provides our Board of Directors with expertise surrounding acquisitions and investments.

Jess T. Hay

Mr. Hay has broad experience in managing and leading significant enterprises in the financial services industry. His service on the boards of other significant companies provides the Board of Directors with additional perspective on the Company's operations. His prior active involvement with the Democratic National Committee also provides him with broad exposure to the political processes on the national, state and local levels.

William T. Hill, Jr.

Mr. Hill's 43 years of experience with legal and compliance matters, along with his management of a large group of highly skilled professionals, have given him considerable knowledge concerning many matters that come before our Board of Directors. Mr. Hill has also served on several civic and charitable boards over the past 35 years, which has given him invaluable experience in corporate governance matters.

James R. Huffines

Mr. Huffines' significant banking and managerial experience and service as a director of a publicly traded company in a non-banking industry provide unique insights and experience to our Board of Directors.

Lee Lewis

Through his prior service on PlainsCapital's Board of Directors, Mr. Lewis has many years of knowledge of PlainsCapital and the challenges and opportunities that it is presented. The background of Mr. Lewis as a manager of a Texasbased company also provides unique insight to the Board of Directors.

Andrew J. Littlefair

Mr. Littlefair has significant experience serving as a chief executive officer and as a director of publicly traded companies and provides the Board of Directors with the perspective of one of PlainsCapital's significant customers.

W. Robert Nichols III

Mr. Nichols has broad experience in managing and leading enterprises. This significant experience provides our Board of Directors with additional perspectives on our operations.

C. Clifton Robinson Mr. Robinson possesses particular knowledge and experience in the insurance

industry, as we purchased NLASCO, Inc. from him in 2007. This provides our

Board of Directors with expertise in regards to our insurance operations.

Kenneth D. Russell's extensive background in accounting and operating entities

provides valuable insight to our Board of Directors, including merger and

acquisition activities.

A. Haag Sherman Mr. Sherman has significant experience concerning accounting matters that is

essential to our Board of Director's oversight responsibilities.

Carl B. Webb mr. Webb possesses particular knowledge and experience in strategic planning

and the financial industry, as well as expertise in finance, that strengthen the

Board of Directors' collective qualifications, skills and experience.

Alan B. White Mr. White possesses knowledge of our business and industry through his

lengthy tenure as PlainsCapital's Chief Executive Officer that aids him in efficiently and effectively identifying and executing our strategic priorities.

#### **Executive Board Sessions**

The current practice of our Board of Directors is to hold an executive session of its non-management directors at least once per quarter. The individual who serves as the chair at these executive sessions rotates each year among the chairs (if such chair is not a member of management) of the committees of the Board of Directors. Executive sessions of the independent directors of the Board of Directors also are held at least once per fiscal year.

## Communications with Directors

Our Board of Directors has established a process to receive communications from stockholders and other interested parties. Stockholders and other interested parties may contact any member or all members of the Board of Directors by mail. To communicate with our Board of Directors, any individual director or any group or committee of directors, correspondence should be addressed to the Board of Directors or any such individual director or group or committee of directors by either name or title. The correspondence should be sent to Hilltop Holdings Inc., c/o Secretary, 200 Crescent Court, Suite 1330, Dallas, Texas 75201.

All communications received as set forth in the preceding paragraph will be opened by the office of our General Counsel for the sole purpose of determining whether the contents represent a message to our directors. Any contents that are not in the nature of advertising, promotions of a product or service or patently offensive material will be forwarded promptly to the addressee(s). In the case of communications to the Board of Directors or any group or committee of directors, the General Counsel's office will make sufficient copies of the contents to send to each director who is a member of the group or committee to whom the communication is addressed. If the amount of correspondence received through the foregoing process becomes excessive, our Board of Directors may consider approving a process for review, organization and screening of the correspondence by the corporate Secretary or other appropriate person.

#### Code of Business Conduct and Ethics

We have adopted a Senior Officer Code of Ethics applicable to our Chief Executive Officer, Chief Financial Officer and Principal Accounting Officer. We also have adopted a Code of Business Conduct and Ethics applicable to all officers, directors and employees. Both codes are available on our website at www.hilltop-holdings.com under the heading "Corporate Information—Governance Documents." Copies also may be obtained upon request by writing our Corporate Secretary at the address listed under "Questions" on page 53. Amendments to, and waivers from, our Senior Officer Code of Ethics and our Code of Business Conduct and Ethics will be disclosed at the same website address provided above and in such filings as may be required pursuant to applicable law or listing standards.

#### **Director Nomination Procedures**

The Nominating and Corporate Governance Committee believes that, at a minimum, candidates for membership on the Board of Directors should have a demonstrated ability to make a meaningful contribution to the Board of Directors' oversight of our business and affairs and have a record and reputation for honest and ethical conduct. The Nominating and Corporate Governance Committee recommends director nominees to the Board of Directors based on, among other things, its evaluation of a candidate's experience, knowledge, skills, expertise, integrity, ability to make independent analytical inquiries, understanding of our business environment and a willingness to devote adequate time and effort to board responsibilities. In making its recommendations to the Board of Directors, the Nominating and Corporate Governance Committee also seeks to have the Board of Directors nominate candidates who have diverse backgrounds and areas of expertise so that each member can offer a unique and valuable perspective.

The Nominating and Corporate Governance Committee expects, in the future, to identify potential nominees by asking current directors and executive officers to notify the committee if they become aware of persons who meet the criteria described above. The Nominating and Corporate Governance Committee also, from time to time, may engage firms, at our expense, that specialize in identifying director candidates. As described below, the Nominating and Corporate Governance Committee also will consider candidates recommended by stockholders.

Once a person has been identified by the Nominating and Corporate Governance Committee as a potential candidate, the committee expects to collect and review publicly available information regarding the person to assess whether the person should be considered further. If the Nominating and Corporate Governance Committee determines that the candidate warrants further consideration, and if the person expresses a willingness to be considered and to serve on the Board of Directors, the Nominating and Corporate Governance Committee expects to request information from the candidate, review the person's accomplishments and qualifications, including in light of any other candidates that the committee might be considering, and conduct one or more interviews with the candidate. In certain instances, members of the Nominating and Corporate Governance Committee may contact one or more references provided by the candidate or may contact other members of the business community or other persons that may have greater first-hand knowledge of the candidate's accomplishments.

In addition to formally nominating individuals for election as directors in accordance with our Second Amended and Restated Bylaws, as summarized below on page 52 under "Stockholder Proposals for 2014," stockholders may send written recommendations of potential director candidates to the Nominating and Corporate Governance Committee for its consideration. Such recommendations should be submitted to the Nominating and Corporate Governance Committee "c/o Secretary" at Hilltop Holdings Inc., 200 Crescent Court, Suite 1330, Dallas, Texas 75201. Director recommendations submitted by stockholders should include the following information regarding the stockholder making the recommendation and the individual(s) recommended for nomination:

- name, age, business address and residence address;
- the class, series and number of any shares of Hilltop stock or other securities of Hilltop or any affiliate
  of Hilltop owned, beneficially or of record (including the name of the nominee holder if beneficially
  owned);
- the date(s) that shares of Hilltop stock or other securities of Hilltop or any affiliate of Hilltop were acquired and the investment intent of such acquisition;
- any short interest (including any opportunity to profit or share in any benefit from any decrease in the price of such stock or other security) in any securities of Hilltop or any affiliate of Hilltop;
- whether and the extent to which such person, directly or indirectly (through brokers, nominees or otherwise), is subject to or during the prior six months has engaged in any hedging, derivative or other transaction or series of transactions or entered into any other agreement, arrangement or understanding (including any short interest, any borrowing or lending of securities or any proxy or voting agreement), the effect or intent of which is to (a) manage risk or benefit of changes in the price of Hilltop securities or any security of any entity listed in the peer group in the stock performance graph included in the materials distributed with this Proxy Statement or (b) increase or decrease the voting power of such person in Hilltop disproportionately to such person's economic interest in Hilltop securities (or, as

- applicable, any security of any entity listed in the peer group in the stock performance graph included in the materials distributed with this Proxy Statement);
- any substantial interest, direct or indirect (including, without limitation, any existing or prospective
  commercial, business or contractual relationship with us), by security holdings or otherwise of such
  person in us or in any of our affiliates, other than an interest arising from the ownership of securities
  where such person receives no extra or special benefit not shared on a pro rata basis by all other
  holders of the same class or series;
- the investment strategy or objective, if any, of the stockholder making the recommendation and a copy of the prospectus, offering memorandum or similar document, if any, provided to investors, or potential investors, in such stockholder (if not an individual);
- to the extent known by the stockholder making the recommendation, the name and address of any other stockholder supporting the nominee for election or reelection as a director;
- a certificate executed by the proposed nominee that certifies that the proposed nominee is not, and will
  not, become a party to, any agreement, arrangement or understanding with any person or entity other
  than us in connection with service or action as a director that has not been disclosed to us and that the
  proposed nominee consents to being named in a proxy statement and will serve as a director if elected;
- completed proposed nominee questionnaire (which will be provided upon request by writing or telephoning our Corporate Secretary at the address or phone number listed under "Questions" on page 53); and
- all other information that would be required to be disclosed in solicitations of proxies for election of directors in an election contest, or is otherwise required, in each case pursuant to Regulation 14A under the Securities Exchange Act of 1934 and the rules promulgated thereunder.

The stockholder recommendation and information described above must be delivered to the Corporate Secretary not earlier than the 120<sup>th</sup> day and not later than 5:00 p.m., Dallas, Texas time, on the 90<sup>th</sup> day prior to the first anniversary of the date of the proxy statement for the preceding year's annual meeting of stockholders; *provided*, *however*, that if the date of the annual meeting is advanced more than thirty days prior to, or delayed by more than thirty days after, the first anniversary of the date of the preceding year's annual meeting, the stockholder recommendation and information must be delivered not earlier than the 120<sup>th</sup> day prior to the date of such annual meeting and not later than 5:00 p.m., Dallas, Texas time, on the later of the 90<sup>th</sup> day prior to the date of such annual meeting of stockholders and the 10<sup>th</sup> day following the date on which public announcement of the date of such annual meeting is first made. In the event, however, the number of directors to be elected to the Board of Directors is increased and there is no public announcement of such action at least 100 days prior to the first anniversary of the date of the proxy statement for the preceding year's annual meeting, a stockholder recommendation also will be considered timely, but only with respect to nominees for any new positions created by the increase, if it is delivered to the Corporate Secretary not later than 5:00 p.m., Dallas, Texas time, on the tenth day following the day on which the public announcement is first made.

The Nominating and Corporate Governance Committee expects to use a similar process to evaluate candidates to the Board of Directors recommended by stockholders as the one it uses to evaluate candidates otherwise identified by the committee.

Pursuant to an action of the Board of Directors at a meeting held March 8, 2012, the mandatory retirement age for directors was waived with regard to the service of Messrs. Cummings, Hay and Robinson.

No fee was paid to any third party or parties to identify or evaluate, or assist in identifying or evaluating, potential nominees.

The Nominating and Corporate Governance Committee did not receive the name of any recommended director nominee from a stockholder.

#### STOCK OWNERSHIP

## **Principal Stockholders**

The following table sets forth information regarding our common stock beneficially owned on April 9, 2013 by any person or "group," as that term is used in Section 13(d)(3) of Securities Exchange Act of 1934, known to us to beneficially own more than five percent of the outstanding shares of our common stock.

Name and Addresss of Beneficial Owner	Amount and Nature of Beneficial Ownership	Percent of Class (a)
Gerald J. Ford (b)		
200 Crescent Court, Suite 1350	15,048,102	18.0 %
Dallas, Texas 75201		
Burgundy Asset Management Ltd. (c)	4,708,996	5.6 %
181 Bay Street, Suite 4510		
Toronto, Ontario M5J 2T3		

<sup>(</sup>a) Based on 83,487,340 shares of common stock outstanding on April 9, 2013. Shares issuable under instruments to purchase our common stock that are exercisable within 60 days of April 9, 2013 are treated as if outstanding for computing the percentage ownership of the person holding these instruments, but are not treated as outstanding for purposes of computing the percentage ownership of any other person.

<sup>(</sup>b) The shares of common stock beneficially owned by Mr. Ford include 15,044,616 shares owned by Diamond A Financial, LP. Mr. Ford is the sole general partner of Diamond A Financial, LP. Mr. Ford has sole voting and dispositive power of these shares.

<sup>(</sup>c) Based upon Schedule 13G/A (Amendment No. 1) filed on February 11, 2013. Burgundy Asset Management Ltd. has sole voting and dispositive power of these shares. Clients for whom Burgundy Asset Management Ltd. acts as investment adviser may withdraw dividends or proceeds from the sale securities from the accounts managed by Burgundy Asset Management Ltd. No one client of Burgundy Asset Management Ltd. has an interest in the common stock of Hilltop in excess of five percent of the total outstanding shares.

## **Security Ownership of Management**

The following table sets forth information regarding the number of shares of our common stock beneficially owned on April 9, 2013, by:

- each of our directors;
- each of our named executive officers; and
- all of our directors and executive officers presently serving, as a group.

Except as otherwise set forth below, the address of each of the persons listed below is c/o Hilltop Holdings Inc., 200 Crescent Court, Suite 1330, Dallas, Texas 75201. Except as otherwise indicated in the footnotes to this table, the persons named in the table have specified that they have sole voting and investment power with respect to all shares of stock shown as beneficially owned by them, subject to any applicable community property law.

	Common Stock			
	Amount and Nature of		Percent of	
Name of Beneficial Owner	Beneficial Ownership		Class (a)	
Charlotte Jones Anderson	2,782		*	
Rhodes Bobbitt	126,059	(b)	*	
Tracy A. Bolt	2,782		*	
W. Joris Brinkerhoff	35,228		*	
Charles R. Cummings	37,476		*	
Hill A. Feinberg	1,398,052	(c)	1.7%	
Gerald J. Ford	15,048,102	(d)	18.0%	
200 Crescent Court, Suite 1350				
Dallas, Texas 75201				
Jeremy B. Ford	200,000	(e)	*	
J. Markham Green	119,152		*	
Jess T. Hay	-		*	
William T. Hill, Jr.	53,250	(f)	*	
James R. Huffines	281,080	(g)	*	
Lee Lewis	656,199	(h)	*	
Andrew J. Littlefair	11,282		*	
W. Robert Nichols, III	41,000	(i)	*	
Darren Parmenter	361		*	
C. Clifton Robinson	1,218,880		1.5%	
Kenneth D. Russell	-		*	
Todd L. Salmans	63,546	(j)	*	
A. Haag Sherman	14,422		*	
Robert C. Taylor, Jr.	28,295		*	
Carl B. Webb	94,865		*	
Alan B. White	2,282,635	(k)	2.7%	
All Directors and Executive Officers,				
as a group (26 persons)	22,021,261	<b>(1)</b>	26.3%	

<sup>\*</sup> Represents less than 1% of the outstanding shares of such class.

<sup>(</sup>a) Based on 83,487,340 shares of common stock outstanding on April 9, 2013. Shares issuable under instruments to purchase our common stock that are exercisable within 60 days of April 9, 2013, are treated as if outstanding for computing the percentage ownership of the person holding these instruments, but are not treated as outstanding for purposes of computing the percentage ownership of any other person.

<sup>(</sup>b) Includes 62,100 shares of common stock held in an IRA account for the benefit of Mr. Bobbitt.

<sup>(</sup>c) Includes 25,776 shares of common stock held directly by Mr. Feinberg's wife. Also includes 776 shares of common stock held by the Max McDermott Trust for the benefit of Mr. Feinberg's stepson. Mr. Feinberg's wife is the trustee of the trust.

- (d) The shares of common stock beneficially owned by Mr. Ford include 15,044,616 shares owned by Diamond A Financial, LP. Mr. Ford is the sole general partner of Diamond A Financial, LP. Mr. Ford has sole voting and dispositive power of these shares.
- (e) Jeremy Ford is a beneficiary of a trust that owns a 49% limited partnership interest in Diamond A Financial, LP (see footnote (d)). Includes 200,000 shares of common stock acquirable pursuant to the exercise of a stock option. Excludes 300,000 shares of common stock acquirable pursuant to the exercise of a stock option that will not vest within 60 days of April 9, 2013.
- (f) Includes 10,000 shares of common stock held in a SEP IRA account for the benefit of Mr. Hill and 15,750 shares of common stock held by the William T. Hill P.C. retirement account for the benefit of Mr. Hill.
- (g) Includes 7,078 shares of common stock allocated to an account pursuant to the Plains Capital Corporation Employee Stock Ownership Plan (the "ESOP") for the benefit of Mr. Huffines. Each ESOP participant has the right to direct the ESOP trustees how to vote the shares allocated to his account and may therefore be deemed to beneficially own such shares. Also includes 47,000 shares of common stock held by the James Huffines 1994 Trust for the benefit of Mr. Huffines.
- (h) Includes 603,417 shares of common stock held by Lee Lewis Construction. Mr. Lewis is the sole owner of Lee Lewis Construction and may be deemed to have voting and/or investment power with respect to the shares owned by Lee Lewis Construction.
- (i) Includes 11,000 shares of common stock held in an IRA account for the benefit of Mr. Nichols.
- (j) Includes 1,699 shares of common stock allocated to an account pursuant to the ESOP for the benefit of Mr. Salmans. Each ESOP participant has the right to direct the ESOP trustees how to vote the shares allocated to his account and may therefore be deemed to beneficially own such shares.
- (k) Includes 9,787 shares of common stock held directly by Mr. White's wife; 23,806 shares of common stock held by Double E Investments ("Double E"); 12,883 shares of common stock held by EAW White Family Partnership, Ltd. ("EAW"); 8,045 shares of common stock held by Maedgen, White and Maedgen ("MW&M"); 1,853,958 shares of common stock held by Maedgen & White, Ltd.; and 36,300 shares of common stock allocated to an account pursuant to the ESOP for the benefit of Mr. White. Each ESOP participant has the right to direct the ESOP trustees how to vote the shares allocated to his account and may therefore be deemed to beneficially own such shares. As the manager of Double E, the managing partner of MW&M and the sole member of the general partner of EAW, Mr. White has exclusive authority to vote and/or dispose of the securities held by Double E, MW&M and EAW, respectively, and may, therefore, be deemed to have sole voting and dispositive power over the shares of common stock held by Double E, MW&M and EAW. Mr. White is the sole general partner of Maedgen & White, Ltd. and may be deemed to beneficially own the shares held by Maedgen & White, Ltd. As the sole general partner of Maedgen & White, Ltd., Mr. White has the power to vote the shares held by Maedgen & White, Ltd. The Agreement of Limited Partnership of Maedgen & White, Ltd. requires the approval of 80% of the limited partnership interests in Maedgen & White, Ltd. before its general partner may dispose of the shares held by Maedgen & White, Ltd. Mr. White, directly and indirectly, controls approximately 77% of the limited partnership interests of Maedgen & White, Ltd. and therefore may be deemed to share dispositive power over the shares held by Maedgen & White, Ltd.
- (1) Represents 26 persons and includes 240,000 shares of common stock acquirable pursuant to the exercise of stock options. Excludes 360,000 shares of common stock acquirable by our executive officers pursuant to the exercise of stock options that will not vest within 60 days of April 9, 2013.

#### **MANAGEMENT**

## **Executive Officers**

#### General

We have identified the following officers as "executive officers," consistent with the definition of that term as used by the SEC:

	Age	Position	Officer Since
Hill A. Feinberg	66	Chief Executive Officer of First Southwest	2012
Jeremy B. Ford	38	President, Chief Executive Officer and Director	2010
James Huffines	62	President and Chief Operating Officer of Plains Capital	2012
John A. Martin	65	Executive Vice President, Chief Financial Officer of Plains Capital	2012
Darren Parmenter	50	Senior Vice President Finance	2007
		Chief Operating Officer of NLASCO, Inc.	
Corey G. Prestidge	39	General Counsel and Secretary	2008
Todd L. Salmans	64	President and Chief Executive Officer of PrimeLending	2012
Jerry L. Schaffner	55	President and Chief Executive Officer of Plains Capital Bank	2012
Alan B. White	64	Chief Executive Officer of Plains Capital	2012

## **Business Experience of Executive Officers**

Information concerning the business experience of Messrs. Hill A. Feinberg, Jeremy B. Ford, James R. Huffines and Mr. Alan B. White is set forth above under "Proposal One – Election of Directors – Nominees for Election as Directors" on page 6.

John A. Martin. Mr. Martin has served as the Executive Vice President and Chief Financial Officer of PlainsCapital since November 2010 and has continued in that position since our acquisition of PlainsCapital in November 2012. Mr. Martin also serves on the board of directors of the Bank, PrimeLending, First Southwest and various other subsidiaries of PlainsCapital. Prior to joining PlainsCapital, Mr. Martin most recently served as executive vice president and chief financial officer of Family Bancorp, Inc. and its subsidiary, San Antonio National Bank, from April 2010 until October 2010. Before joining Family Bancorp, from 2009 to 2010, Mr. Martin served as a consultant to community banks, providing strategic planning services. Beginning in 2005, Mr. Martin served as chief financial officer of Texas Regional Bancshares, Inc. and later served as director of financial planning and analysis for BBVA Compass after its acquisition of Texas Regional Bancshares in 2006.

Darren Parmenter. Mr. Parmenter has served as Senior Vice President of Finance of Hilltop since June 2007. In March 2012, Mr. Parmenter also was appointed Chief Operating Officer of NLASCO, Inc. From January 2000 to June 2007, Mr. Parmenter was with Hilltop's predecessor, Affordable Residential Communities Inc., and served as the Controller of Operations from April 2002 to June 2007. Prior to 2000, Mr. Parmenter was employed by Albertsons Inc., as an Assistant Controller.

Corey G. Prestidge. Mr. Prestidge has served as General Counsel and Secretary of Hilltop since January 2008. From November 2005 to January 2008, Mr. Prestidge was the Assistant General Counsel of Mark Cuban Companies. Prior to that, Mr. Prestidge was an associate in the corporate and securities practice group at Jenkens & Gilchrist, a Professional Corporation, which is a former national law firm. Mr. Prestidge is the son-in-law of our Chairman of the Board, Gerald J. Ford, and the brother-in-law of our President and Chief Executive Officer, Jeremy B. Ford.

Todd L. Salmans. Mr. Salmans has served as President and Chief Executive Officer of PrimeLending since January 2011 and has continued in that position since our acquisition of PlainsCapital in November 2012. As President and Chief Executive Officer, Mr. Salmans is responsible for the strategic direction and day-to-day management of PrimeLending, including financial performance, compliance, business development, board and strategic partner communications and team development. He also serves as a member of PrimeLending's Board of

Directors. Mr. Salmans joined PrimeLending in 2006 as Executive Vice President and Chief Operating Officer, with responsibility over daily operations, loan processing and sales. He was promoted to President in April 2007. Mr. Salmans has over 30 year of experience in the mortgage banking industry. Prior to joining PrimeLending, he served as regional executive vice president of CTX/Centex, regional senior vice president of Chase Manhattan/Chase Home Mortgage Corp., and regional senior vice president of First Union National Bank/First Union Mortgage Corp. Mr. Salmans is currently a board member of the Texas Mortgage Bankers Association.

Jerry L. Schaffner. Mr. Schaffner has served as the President and Chief Executive Officer of the Bank since November 2010 and has continued in that position since our acquisition of PlainsCapital in November 2012. He currently serves as a director of the Bank, PrimeLending, First Southwest and various other subsidiaries, and previously served as a director of PlainsCapital from 1993 until March 2009. Mr. Schaffner has over 25 years of banking experience and joined PlainsCapital in 1988 as part of its original management group. He received his Bachelor of Business Administration in finance from Texas Tech University. Mr. Schaffner is a licensed Texas real estate broker.

## Terms of Office and Relationships

Our executive officers are elected annually or, as necessary, to fill vacancies or newly created offices by our Board of Directors. Each executive officer holds office until his successor is duly elected or qualifies or, if earlier, until his retirement, death, resignation or removal. Any officer or agent elected or appointed by our Board of Directors may be removed by our Board of Directors whenever, in its judgment, our best interests will be served, but any removal will be without prejudice to the contractual rights, if any, of the person so removed.

Except as disclosed elsewhere in this Proxy Statement, there are no familial relationships among any of our current directors or executive officers. Except as described under "Proposal One – Election of Directors – Nominees for Election as Directors" commencing on page 6, none of our director nominees hold directorships in any company with a class of securities registered pursuant to Section 12 of the Securities Exchange Act of 1934 or pursuant to Section 15(d) of the Securities Exchange Act of 1934 or any company registered as an investment company under the Investment Company Act of 1940.

Except as set forth in this Proxy Statement, there are no arrangements or understandings between any nominee for election as a director or officer and any other person pursuant to which that director was nominated or that officer was selected.

## **Compensation Discussion and Analysis**

## Introduction and Executive Summary

For 2012 and prior years, the compensation program at Hilltop consisted of base salary and a discretionary cash bonus awarded by the Compensation Committee following the review of the achievements and audited financial statements for that fiscal year. Executive officers also were granted long-term incentive compensation in the form of stock options from time to time by the Compensation Committee. NLASCO, Inc., Hilltop's insurance holding company subsidiary, however, utilized pre-determined performance criteria for compensation in addition to base salary.

On May 9, 2012, Hilltop announced the entry into a definitive agreement to acquire PlainsCapital Corporation. That acquisition was consummated on November 30, 2012, and the primary lines of business of Hilltop going forward will be materially different. As described in our proxy statements in previous years, the Compensation Committee envisioned adopting a more comprehensive compensation program upon a substantial acquisition. The Compensation Committee, accordingly, has determined to implement a compensation program for fiscal 2013 that is consistent with a corporation with material operations and furthers our pay-for-performance philosophy.

Given the significant changes in the compensation program going forward, in the paragraphs that follow, in addition to discussing the compensation of our named executive officers during 2012, we will discuss the overall objectives of our compensation program for fiscal 2013 and how it is designed to reward participants over the life of the program. We also will address each element of compensation and explain the reasons for the compensation decisions we have made regarding the following individuals, whom we refer to as our "named executive officers":

- Jeremy B. Ford President and Chief Executive Officer and a director;
- Darren Parmenter Senior Vice President of Finance (principal financial officer);
- Alan B. White Chief Executive Officer of PlainsCapital Corporation and Vice-Chairman of the Board of Directors;
- Todd Salmans President and Chief Executive Officer of PrimeLending; and
- Hill A. Feinberg Chief Executive Officer of First Southwest and a director.

Following this discussion, we provide specific information about compensation earned or awarded to our named executive officers for 2012.

We made the following key compensation decisions with respect to our named executive officers, which build upon our compensation governance framework and our overall pay-for-performance philosophy:

- Base Salary. In March 2013, the Compensation Committee determined to increase the salaries of Mr. Ford by 20% and Mr. Parmenter by 3% in light of their increased responsibilities following the acquisition of PlainsCapital. The Compensation Committee determined to keep the base salaries of our other named executive officers consistent with the salaries they received from PlainsCapital before the acquisition.
- Adoption of the Hilltop Holdings Inc. 2012 Equity Incentive Plan. The Board of Directors adopted, and the stockholders approved, the Hilltop Holdings Inc. 2012 Equity Incentive Plan, or the 2012 Equity Incentive Plan. We believe the 2012 Equity Incentive Plan will help focus directors, officers and other employees and consultants on business performance that creates stockholder value, encourage innovative approaches to our business, encourage ownership of our common stock by directors, officers and other employees and consultants and continue to attract and retain employees in a competitive labor market, which is essential to our long-term growth and success.
- Long-Term Incentive Compensation. The Compensation Committee has under consideration the grant of long-term incentive awards under the 2012 Equity Incentive Plan in the form of restricted stock to named executive officers and other key employees. These awards will be designed to align the interests of our named executive officers and key employees with those of our stockholders.
- Adoption of the Hilltop Holdings Inc. 2012 Annual Incentive Plan. The Board of Directors adopted, and the stockholders approved, the Hilltop Holdings Inc. 2012 Annual Incentive Plan, or the Annual Incentive Plan. The purposes of the Annual Incentive Plan are to reward executives whose performance during the fiscal year enabled us to achieve favorable business results and to assist us in attracting and retaining executives. The Annual Incentive Plan is designed to allow the Compensation Committee to grant awards that focus the executive's efforts on the achievement of specific goals in support of the Company's business strategy.
- Bonus Opportunity. Following a performance review of Messrs. Ford and Parmenter, including their leadership through the completion of the acquisition of PlainsCapital, the Compensation Committee awarded them discretionary cash bonuses in the amounts of \$300,000 and \$100,000, respectively. The Compensation Committee also awarded bonuses to our named executive officers that are employed by PlainsCapital and its subsidiaries based upon PlainsCapital, PlainsCapital Bank and PrimeLending producing their highest recorded earnings in any given year and exceeding their budgets in 2012. In March 2013, the Compensation Committee set target bonus opportunities for each of our named executive officers under the Annual Incentive Plan, which are designed to motivate and reward performance.
- Engagement of a Compensation Consultant. In January 2013, the Compensation Committee engaged an
  independent compensation consultant that does not provide any services to management and that has no
  prior relationship with management prior to the engagement.
- <u>Incentive Award Claw-back Program</u>. The Compensation Committee implemented a claw-back program in April 2013 for any annual incentive awards for improper risk and significant compliance issues.

The following discussion summarizes in more detail our executive compensation program, objectives and philosophy, the processes and sources of input that are considered in determining compensation for our named executive officers and an analysis of the compensation earned by our named executive officers in 2012.

## Philosophy and Objectives of Our Executive Compensation Program for 2013

Our compensation program for 2013 includes the following components: base salary, annual and long-term incentive awards that are linked to performance and the creation of stockholder value and perquisites. The named executive officers who are employed by PlainsCapital or its subsidiaries currently have certain contractual post-termination benefits; however, other than Mr. White, those benefits will expire two years from November 30, 2012. The 2013 program also includes a claw-back from any annual cash incentive award for improper risk and significant compliance issues. In structuring our compensation programs for 2013, the Compensation Committee selected the particular components and the weight given to those components, based upon our strategic objectives. We believe that it is critical to structure the compensation program in such a manner to retain those with the talent, skill and experience necessary for us to realize our strategic objectives.

With this in mind, the following principles help guide our decisions regarding compensation of our named executive officers:

- Compensation opportunities should be competitive with market practices. In order to attract and retain executives with the experience and skills necessary to lead our company and motivate them to deliver strong performance to our stockholders, we are committed to providing total annual compensation opportunities that are competitive.
- A significant portion of compensation should be performance-based. Our executive compensation
  program emphasizes pay for performance. This means that compensation based on corporate
  performance, as assessed under the criteria established pursuant to the Annual Incentive Plan, has the
  possibility to represent a significant portion of the named executive officer's total compensation. An
  additional component, which has the ability to reduce annual incentive compensation, is based upon
  improper risk taking and non-compliance with applicable laws and regulations.
- Management's interests should be aligned with those of our stockholders. Our long-term incentive
  compensation is being delivered in the form of restricted stock, the value of which is ultimately
  dependent upon the performance of our stock price. Although we have no mandatory requirement of
  stock ownership by our employees, including our named executive officers, stock ownership is
  encouraged.
- Compensation should be perceived as fair and equitable. We strive to create a compensation program that will be perceived as fair and equitable, both internally and externally.

## How We Determine and Assess Executive Compensation Generally

## PlainsCapital Acquisition

We completed the acquisition of PlainsCapital on November 30, 2012, and the compensation of our named executive officers who were employed by PlainsCapital is therefore largely based upon the compensation they were paid by PlainsCapital prior to the acquisition. Three of our named executive officers, Messrs. White, Salmans and Feinberg, were employed by PlainsCapital prior to the acquisition and each had an employment agreement with PlainsCapital. Although we entered into a retention agreement with Mr. White, which replaced his employment agreement, and amendments to the employment agreements with Messrs. Salmans and Feinberg, which, among other things, removed the guaranteed minimum bonus for Mr. Feinberg, each of these persons is entitled to the same base salary as he was paid prior to the acquisition. Mr. White's retention agreement further entitles him to a guaranteed minimum bonus. Mr. White's retention agreement has an initial term expiring on November 30, 2015 and renews automatically for an additional year on each anniversary beginning with the second anniversary of acquisition, and each of Messrs. Salmans' and Feinberg's employment agreements expires on November 30, 2014 and does not automatically renew.

## Role of the Compensation Committee

The Compensation Committee of our Board of Directors is responsible for reviewing and approving all aspects of the compensation programs for our named executive officers and making all decisions regarding specific compensation to be paid or awarded to them. The Compensation Committee is responsible for, among its other duties, the following:

- Review and approval of corporate incentive goals and objectives relevant to compensation;
- Evaluation of individual performance results in light of these goals and objectives;
- Evaluation of the competitiveness of the total compensation package; and
- Approval of any changes to the total compensation package, including, but not limited to, base salary, annual and long-term incentive award opportunities and payouts and retention programs.

The Compensation Committee is responsible for determining all aspects of compensation of the Chief Executive Officers of Hilltop and PlainsCapital, as well as assessing their individual performance.

In setting the compensation of our named executive officers, the Compensation Committee, in its discretion, considers (i) the transferability of managerial skills, (ii) the relevance of each named executive officer's experience to other potential employees, and (iii) the readiness of the named executive officer to assume a different or more significant role, either within our organization or with another organization. When making pay-related decisions, the Compensation Committee also has considered our specific circumstances and the associated difficulties with attraction, retention and motivation of talent and the importance of compensation in supporting achievement of our strategic objectives.

Information about the Compensation Committee and its composition, responsibilities and operations can be found under "Board Committees" beginning on page 14 of this Proxy Statement and in the "Corporate Information-Committee Charting" section of our website.

## Role of the Chief Executive Officers in Compensation Decisions

The Chief Executive Officers of Hilltop and PlainsCapital recommend to the Compensation Committee any compensation changes affecting the other named executive officers. Within the framework of the compensation programs approved by the Compensation Committee and based on management's review of market competitive positions, each year the Chief Executive Officers will recommend the level of base salary increase, if any, review and recommend the specific individual performance objectives, and whether the officer has achieved performance objectives, in the annual incentive program and recommend the long-term incentive grant value, if any, for the other named executive officers. Their recommendations will be based upon their assessment of the individual officer's performance, performance of the officer's respective business or function and employee retention considerations. The Compensation Committee reviews and considers the Chief Executive Officers' recommendations when determining any compensation changes affecting our officers or executives. Each Chief Executive Officer does not play any role with respect to any matter impacting his own compensation.

#### Role of Stockholder Say-on-Pay Votes

The Company provides its stockholders with the opportunity to cast an annual advisory vote on executive compensation. At the Company's annual meeting of stockholders held in June 2012, 94% of the votes cast (excluding abstentions and broker non-votes) on the say-on-pay proposal at that meeting were voted in favor of the proposal. The Compensation Committee believes this affirms stockholders' support of the Company's approach to executive compensation, and did not change its approach in 2012. The compensation program for fiscal 2013 is included this Compensation, Discussion & Analysis in order to assist stockholders in evaluating the material changes to the program going forward. Accordingly, the Compensation Committee will continue to consider the outcome of the Company's say-on-pay votes when making future compensation decisions for the named executive officers. A vote on the frequency of advisory votes on executive compensation will be submitted to stockholders at the 2014 annual meeting of stockholders.

## Role of Compensation Consultant

Pursuant to its charter, the Compensation Committee is authorized to retain and terminate any consultant, as well as to approve the consultant's fees and other terms of the engagement. The Compensation Committee also has the authority to obtain advice and assistance from internal or external legal, accounting or other advisors. In January 2013, the Compensation Committee engaged Pearl Meyer & Partners, or Pearl Meyer, as its compensation consultant. The Compensation Committee has not engaged any other advisors and did not engage a compensation consultant for any of the previous five years.

Pearl Meyer provides research, data analyses, survey information and design expertise in developing compensation programs for executives and incentive programs for eligible employees. In addition, Pearl Meyer keeps the Compensation Committee apprised of regulatory developments and market trends related to executive compensation practices. Pearl Meyer does not determine or recommend the exact amount or form of executive compensation for any of the named executive officers. A representative of Pearl Meyer generally attends meetings of the Compensation Committee, is available to participate in executive sessions and communicates directly with the Compensation Committee.

Prior to the retention of a compensation consultant or any other external advisor, and from time to time as the Compensation Committee deems appropriate, the Compensation Committee assesses the independence of such advisor from management, taking into consideration all factors relevant to such advisor's independence, including the factors specified in the NYSE listing standards.

Pursuant to the Compensation Committee's charter, if the Compensation Committee chooses to use a compensation consultant, the consultant must be independent. The Compensation Committee assessed Pearl Meyer's independence, taking into account the following factors:

- compliance with the NYSE listing standards;
- the policies and procedures the consultant has in place to prevent conflicts of interest;
- any business or personal relationships between the consultant and the members of the Compensation Committee;
- any ownership of Company stock by the individuals at Pearl Meyer performing consulting services for the Compensation Committee; and
- any business or personal relationship of Pearl Meyer with an executive officer of the Company.

Pearl Meyer has provided the Compensation Committee with appropriate assurances and confirmation of its independent status pursuant to the charter and other factors. The Compensation Committee believes that Pearl Meyer has been independent throughout its service for the Committee and there is no conflict of interest between Pearl Meyer and the Compensation Committee.

#### Other Factors

The Compensation Committee makes executive compensation decisions following a review and discussion of both the financial and operational performance of our businesses and the annual performance reviews of the named executive officers and other members of the management team.

## Elements of our Executive Compensation Program

Overall, our executive compensation program is designed to be consistent with the objectives and principles set forth above. The basic elements of our executive compensation program are summarized below, followed by a more detailed discussion of those programs.

Our compensation policies and programs are considered by the Compensation Committee in a total rewards framework, considering both "pay"—base salary, annual incentive compensation and long-term incentive compensation; and "benefits"—benefits, perquisites and executive benefits and other compensation. Our executive compensation program consists primarily of the following components:

Compensation Component	Purpose				
Base Salary	Fixed component of pay intended to compensate the individual fairly for the responsibility level of the position held.				
Annual Incentive Awards	Variable component of pay intended to motivate and reward the individual's contribution to achieving our short-term/annual objectives.				
Long-term Incentive Awards	Variable component of pay intended to motivate and reward the individual's contribution to achieving our long-term objectives.				
Perquisites	Fixed component of pay intended to provide an economic benefit to us in attracting and retaining executive talent.				

## Base Salary

We provide base salaries for each named executive officer, commensurate with the services each provides to us, because we believe a portion of total direct compensation should be provided in a form that is fixed and liquid. In determining the salary of Messrs. Ford and Parmenter, the Compensation Committee evaluated the salaries of other named executive officers of the Company and the level of responsibility assumed, among other items. As a result of that analysis, the Compensation Committee determined to increase the annual salaries of Messrs. Ford and Parmenter in March 2013. With respect to the other named executive officers of the Company for 2013, the Compensation Committee determined to maintain the current salary at the level they received as employees of PlainsCapital prior to the acquisition. The following are the base salaries for the named executive officers in 2012 and 2013:

	Base Salary							
Name	2012			2013			\$ Change	
Jeremy B. Ford	\$	400,000	\$	500,000		\$	100,000	
Darren Parmenter	\$	290,000	\$	300,000		\$	10,000	
Alan B. White	\$	1,350,000	\$	1,350,000	(a)	\$	•	
Todd Salmans	\$	750,000	\$	750,000	(b)	\$	-	
Hill A. Feinberg	\$	240,000	\$	240,000	(b)	\$	-	

<sup>(</sup>a) Mr. White's salary is the base salary set forth in his retention agreement, which became effective upon the closing of the acquisition of PlainsCapital.

## Annual Incentive Awards

Our named executive officers and other employees are eligible to receive annual cash incentive awards based upon our financial performance and other factors, including individual performance. The Compensation Committee believes that this element of compensation is important to focus management efforts on, and provide rewards for, annual financial and strategic results that are aligned with creating value for our stockholders. During 2012, we had a management incentive plan in effect for employees of NLASCO. Annual cash incentive awards also are subject to claw back for improper risk management and non-compliance with applicable laws and regulations. This component of the compensation program is pre-determined at the outset of the year and based upon measurable criteria.

<sup>(</sup>b) Messrs. Salmans' and Feinberg's salaries are the same as those in effect prior to the acquisition of PlainsCapital.

The Compensation Committee, in its sole discretion, determines the amount of each participant's award based on attainment of the applicable performance goals and assessments of individual performance. For 2013, the applicable performance goals are among the following:

- Consolidated financial results for Hilltop for named executive officers employed directly by Hilltop Holdings Inc.;
- Consolidated financial results of PlainsCapital, after removing purchase accounting adjustments, for employees of PlainsCapital and its subsidiaries;
- Financial results of lines of business for business heads after removing any purchase accounting adjustments; and/or
- Pre-determined individual objectives.

An amount of up to 15% of any available annual cash incentive award remains subject to the discretion of the Compensation Committee. Additionally, as previously mentioned, a claw back of 15% of any available annual cash incentive award will occur in the event that any improper risk management or non-compliance with applicable laws or regulations is identified.

The elements of the annual cash incentive award do not become available until net income equals 60% of the budgeted earnings for 2013 for the entity at which that named executive officer is employed. In order to be eligible to receive the target cash annual incentive award, actual earnings must meet budgeted amounts. Further, in the event actual earnings exceed budgeted amounts, up to 150% of the target amount of the annual incentive award becomes available. Between the threshold and target amounts, a range of the potential annual cash incentive award is available; however, such amount becomes larger the closer actual earnings are to the budgeted earnings. Proportionate increases in the available annual cash incentive award are made to the extent actual earnings exceed budgeted earnings, up to a maximum of 150% of the target annual cash incentive award. We have chosen not to disclose the specific budgeted amount targets for 2013 because we believe such disclosure would result in serious competitive harm and would be detrimental to our operating performance. Our 2013 goals are intended to be realistic and reasonable but challenging in order to drive performance. The Compensation Committee and management believe that by using these metrics we are encouraging profitable top line growth and cash generation for stockholders. For 2013, the Compensation Committee set annual cash incentive compensation targets are at 333% of base salary for Mr. Feinberg and 120% of base salary for Mr. Salmans. The Compensation Committee has not yet set the annual cash incentive compensation targets for Messrs. Ford or Parmenter. See "Narrative Disclosure to Summary Compensation Table and Grants of Plan-Based Awards Table—Annual Incentive Plan" for more information on possible future payments to the named executive officers.

## Long-Term Incentive Awards

As described above, we believe that a portion of each named executive officer's compensation should be tied to the performance of our company's stock price, aligning the officer's interest with that of our stockholders. In this regard, our long-term incentive compensation is delivered in the form of restricted stock, the value of which is ultimately dependent upon the performance of our stock price. Further discussion of the 2012 Equity Incentive Plan pursuant to which such shares of restricted stock are awarded is found after the "Grants of Plan-Based Awards" section below.

Although Mr. Ford has an award outstanding under the Hilltop Holdings Inc. 2003 Equity Incentive Plan, or the 2003 Equity Incentive Plan, with the adoption of the 2012 Equity Incentive Plan, all equity-based awards made to eligible employees, including the named executive officers, have since been made pursuant to the 2012 Equity Incentive Plan. All equity-based awards made to the named executive officers are made by the Compensation Committee and not pursuant to delegated authority.

## Perquisites and Other Benefits

We provide a limited number of perquisites and other benefits to our named executive officers at Hilltop. The only perquisite currently offered to the named executive officers employed directly by Hilltop is \$150 per month to be applied to a gym membership to promote wellness. With respect to named executive officers employed by PlainsCapital and its subsidiaries, those entities provide them with a monthly car allowance and reimbursement for country club membership dues. In addition, Mr. White is provided access to company aircraft and bank-owned life insurance. Otherwise, generally, our named executive officers receive only medical benefits, life insurance and long-term disability coverage, as well as supplemental contributions to the Company's 401(k) program, on the same terms and conditions as available to all employees of that entity.

## Severance and Other Post-Termination Compensation

Other than change in control provisions in our 2012 Equity Incentive Plan, we do not currently maintain any severance or change in control programs for named executive officers employed directly by Hilltop. We, however, have historically paid severance, the amount of which is generally determined both by length of tenure and level of compensation, when termination occurs other than for cause and pursuant to which certain benefits may be provided to the named executive officers. Absent the negotiation of specific agreements with the named executive officers, severance benefits would be provided on the same basis as provided to other employees of the Company.

In connection with acquisition of PlainsCapital, we entered into a retention agreement with Mr. White. Pursuant to that agreement, he is entitled to following:

- (1) \$6,430,890, including interest thereon from November 30, 2012, in full satisfaction of Mr. White's rights under Section 6 (Termination Upon Change in Control) of his previous employment agreement with PlainsCapital, dated January 1, 2009, payable in a cash lump-sum upon any termination of his employment;
- upon termination of his employment by us other than for cause or death or disability, or after non-renewal, cash severance of (i) the sum of Mr. White's annual base salary and the average of the annual bonus amounts paid to him for the three most recently completed fiscal years ending immediately prior to the date of termination, multiplied by (ii) the greater of (A) two, and (B) the number of full and partial years from the date of termination through the end of the applicable employment period under the retention agreement. Such severance is payable over the "severance period," which is the greater of two years from the date of termination and the number of full and partial years from the date of termination through the end of the applicable employment period under the retention agreement.

The foregoing cash amounts in subparagraph (1) represent "modified single trigger" benefits, payable assuming the termination of employment for any reason, and the foregoing cash amounts in subparagraph (2) represent "double trigger" benefits, payable assuming a qualifying termination of employment. With respect to the amounts described in subparagraph (1) that are paid in full satisfaction of Section 6 of Mr. White's previous employment agreement with PlainsCapital, such amounts are payable upon any termination of employment at any time, subject to any delay required by Section 409A of the Internal Revenue Code and the execution of a release of claims. The cash severance amounts described in subparagraph (2) are payable upon a termination of employment other than for cause, death or disability or a termination due to non-renewal by Hilltop, subject to any delay required by Section 409A of the Internal Revenue Code and the execution of a release of claims.

Pursuant to the employment agreements of Messrs. Salmans and Feinberg with PlainsCapital, each executive is entitled to cash severance based on three times the sum of (i) annual base salary, and (ii) the higher of the bonus paid for the most recently completed calendar year and the average bonus paid with respect to the three most recently completed calendar years ending immediately prior to the date of termination. The foregoing cash amounts represent "double trigger" benefits, which are payable upon a termination of the applicable executive's employment by us without cause or by the executive for good reason during the six (6) months prior to, or the twenty-four (24) months following, the effective time of the acquisition of PlainsCapital, which constituted a change in control, subject to the execution of a release of claims.

Further discussion of the employment agreements with Messrs. White, Salmans and Feinberg and payments made pursuant thereto may be found under the headings "Narrative Disclosure to Summary Compensation Table and Grants of Plan-Based Awards Table" and "Potential Payments Upon Termination or Change-in-Control" below.

The 2012 Equity Incentive Plan, pursuant to which we anticipate granting awards to the named executive officers, contains specific termination and change in control provisions. We determined to include a change in control provision in the plan to be competitive with what we believe to be the standards for the treatment of equity upon a change in control for similar companies and so that employees who remain after a change in control would be treated the same with regard to equity as the general stockholders who could sell or otherwise transfer their equity upon a change in control. Under the terms of the plan, if a change in control (as defined below in the discussion of the plan) were to occur, all awards then outstanding would become vested and/or exercisable and any applicable performance goals with respect thereto would be deemed to be fully achieved. Further discussion of the change in control payments made pursuant to the 2012 Equity Incentive Plan may be found in the "Potential Payments Upon Termination or Change-in-Control" section below.

The Annual Incentive Plan, pursuant to which annual incentive bonuses are awarded, does not contain specific change in control provisions. Accordingly, the Compensation Committee, in its discretion, may determine what constitutes a change in control and what effects such an event may have any awards made pursuant to such plan.

#### 2012 Hilltop Performance

Significant achievements in 2012 include the following, which are discussed in more detail in our Annual Report on Form 10-K for the year ended December 31, 2012:

- Total assets grew to \$7.3 billion at December 31, 2012, compared to \$0.9 billion at December 31, 2011;
- Total stockholders' equity increased 75% in 2012 to \$1.1 billion at December 31, 2012;
- Closing stock price increased from \$7.96 on May 8, 2012, the day prior to the announcement to acquire PlainsCapital, to \$13.54 at December 31, 2012;
- Hilltop was well capitalized at December 31, 2012, with a Tier 1 Leverage Ratio<sup>a</sup> of 13.08% and Total Capital Ratio of 17.81%; and
- Hilltop maintains over \$200 million of freely usable cash.

#### 2012 Bonus Awards

The Compensation Committee conducted a performance review of each named executive officer employed directly by Hilltop. During 2012, the named executive officers of Hilltop completed the acquisition of PlainsCapital. In addition to those activities, the Compensation Committee also evaluated the contributions by the named executive officers of Hilltop to other areas of the Company. Based upon those evaluations, together with operations of the Company, it determined the discretionary bonuses for 2012 as follows for Hilltop named executive officers.

		Amount of Discretionary			
Name	<u>Ca</u>	Cash Bonus			
Jeremy B. Ford	\$	300,000	75.0%		
Darren Parmenter	\$	100,000	34.5%		

<sup>&</sup>lt;sup>a</sup> Based on the end of period Tier 1 capital divided by total average assets for the month of December 2012 excluding goodwill and intangible assets.

The Compensation Committee also conducted a performance review of each named executive officer employed by PlainsCapital and its subsidiaries. The financial results of PlainsCapital, PlainsCapital Bank and PrimeLending produced their highest recorded earnings in any given year and well exceeded budget. In addition to those activities, the Compensation Committee also evaluated the contributions by the named executive officers to other areas. Based upon those evaluations, together with financial results of PlainsCapital and its subsidiaries, it approved bonuses in the following amounts to the named executive officers employed by PlainsCapital and its subsidiaries:

Name	_	Amount of ash Bonus	Percent of 2012 Base Salary	
Alan B. White	\$	1,350,000 (a)	100.0%	
Todd Salmans	\$	900,000	120.0%	
Hill A. Feinberg	\$	850,000	354.2%	

<sup>(</sup>a) Determined pursuant to Mr. White's retention agreement for the achievement of earnings threshold.

#### Risk Considerations in Our Compensation Program

We do not believe that our compensation policies and practices for 2012 give rise to risks that are reasonably likely to have a material adverse effect on our Company. In reaching this conclusion for 2012, we considered the following factors:

- Base salary is fixed and the only compensation components that are variable are the annual bonuses and restricted stock awards to named executive officers, which, other than the annual bonus with respect to Mr. White, were awarded in the complete discretion of the Compensation Committee. Mr. White's annual bonus was based upon attainment of a pre-determined level of earnings.
- Annual bonuses were determined or approved following the completion, or substantial completion, of
  the audit of the Company's financial statements by the Company's independent registered public
  accounting firm. Thus, the Compensation Committee had ample knowledge of the financial condition
  and results of the Company, as well as reports of other committees of the Board of Directors, upon
  which to base any decisions.
- Because the annual bonus to named executive officers of Hilltop is purely discretionary and not linked to any performance criteria, the employee has no basis on which to take risks to meet certain predetermined performance criteria.
- The Annual Incentive Plan awards are subject to claw-back for improper risk and significant compliance issues.

## Trading Controls and Hedging, Short Sale and Pledging Policies

Executive officers, including the named executive officers, are required to receive the permission of the General Counsel prior to entering into any transactions in our securities, including gifts, grants and those involving derivatives. Generally, trading is permitted only during announced trading periods. Employees who are subject to trading restrictions, including the named executive officers, may enter into a trading plan under Rule 10b5-1 of the Securities Exchange Act of 1934. These trading plans may be entered into only during an open trading period and must be approved by the General Counsel. We require trading plans to include a waiting period and the trading plans may not be amended during their term. The named executive officer bears full responsibility if he or she violates our policy by permitting shares to be bought or sold without pre-approval or when trading is restricted.

Executive officers are prohibited from entering into hedging and short sale transactions and are subject to restrictions on pledging our securities.

## **Compensation Committee Report**

The Compensation Committee of the Board of Directors of Hilltop Holdings Inc. has reviewed and discussed with management the Compensation Discussion and Analysis contained in this Proxy Statement. Based on its review, the Compensation Committee recommended to the Board of Directors that the Compensation Discussion and Analysis be included in the Proxy Statement.

The foregoing report has been submitted by the following members of the Compensation Committee:

Haag Sherman (Chairman)

**Rhodes Bobbitt** 

W. Joris Brinkerhoff

William T. Hill, Jr.

Andrew Littlefair

## **Executive Compensation**

The following tables set forth information concerning the compensation earned for services performed during 2012, 2011 and 2010 by the named executive officers, who were either serving in such capacities on December 31, 2012, or during 2012, or are reportable pursuant to applicable SEC regulations.

## Summary Compensation Table Fiscal Years 2012, 2011 and 2010

Change in pension value and onqualified deferred All other Option ompens atio Salary Bonus (a) earnings compensation Total Name and principal position (\$) (\$) (\$) (\$) Year (\$) (\$) 400,000 300,000 700,000 Jeremy B. Ford 2012 President and Chief 2011 400.000 230,000 782,602 (c) 1.412.602 303,077 (b) 230,000 533.077 **Executive Officer** 2010 Darren Parmenter 2012 290,000 (d) 100,000 390,000 Senior Vice President - Finance 275,000 350,000 2011 75,000 275,000 75,000 350,000 Alan B. White 2012 112,500 (e) 1,350,000 6,431,982 1,716 (f) 7,896,198 Chief Executive Officer of Plains Capital Corporation Hill A. Feinberg 2012 870,826 20,000 (e) 850,000 826 (g) Chief Executive Officer of First Southwest Company Todd L. Salmans 2012 62,500 (e) 900,000 429 (g) 962,929 President and Chief Executive Officer of PrimeLending

<sup>(</sup>a) Represents bonuses paid for services during 2012, 2011 and 2010, as applicable.

<sup>(</sup>b) Represents annual salary of \$400,000 prorated for service from April 1, 2010 to December 31, 2010.

<sup>(</sup>c) Represents the FASB ASC Topic 718 expense recognized for stock options granted in fiscal 2011. For more information regarding outstanding stock options held by named executives officers, refer to section "Outstanding Equity Awards at Fiscal Year-End" below.

<sup>(</sup>d) Reflects increase in annual salary to \$290,000 per year on April 1, 2012.

<sup>(</sup>e) Represents annual salaries (Mr. White - \$1,350,000; Mr. Feinberg - \$240,000; Mr. Salmans - \$750,000) prorated for service from December 1, 2012 to December 31, 2012.

<sup>(</sup>f) Includes gross-up for the payment of taxes on personal airplane usage and group life insurance premiums paid during December 2012.

<sup>(</sup>g) Includes group life insurance premiums paid during December 2012.

## Grants of Plan-Based Awards

None of our named executive officers were granted plan-based awards in 2012.

## Narrative Disclosure to Summary Compensation Table and Grants of Plan-Based Awards Table

#### **Employment Contracts and Incentive Plans**

Set forth below is a summary of our retention agreement with Mr. White and our employment agreements with Messrs. Feinberg and Salmans. Our employment agreement with Mr. Parmenter expired in 2010, and we do not have an employment agreement with Mr. Jeremy Ford. Also set forth below is a description of our incentive plans, pursuant to which the awards included in the "Outstanding Equity Awards at Fiscal Year-End 2012" below were made to our named executive officers. The Compensation Committee believes that the arrangements described below serve our interests and the interests of our stockholders because they help secure the continued employment and dedication of our senior officers prior to or following a change in control, without concern for their own continued employment.

#### **Employment Contracts**

Mr. White

On November 30, 2012, in connection with our acquisition of PlainsCapital, we entered into a retention agreement with Mr. White. The term of the retention agreement is three years, with automatic one-year renewals at the end of the second year of the agreement and each anniversary thereof unless notice has been given otherwise. Pursuant to the agreement, Mr. White's annual base salary is \$1,350,000. He is also entitled to an annual bonus that varies based upon the performance of PlainsCapital. If PlainsCapital's annual net income is less than or equal to \$70,000,000 but greater than \$15,000,000, Mr. White is entitled to a bonus equal to the average of his annual bonus in the prior three calendar years. If PlainsCapital's annual net income exceeds \$70,000,000, he will be entitled to a bonus equal to 100% of his annual base salary. Additionally, in accordance with the agreement, Mr. White is entitled to participate in all of the Company's employee benefit plans and programs. Further, the agreement provides that the Company will provide Mr. White with the use of corporate aircraft and an automobile allowance, each at the same level that such benefits were available to Mr. White immediately prior to our acquisition of PlainsCapital. He continues to have bank-owned life insurance and access to the country club that was available to him through PlainsCapital's membership prior to our acquisition of PlainsCapital. For a description of compensation and benefits to which Mr. White is entitled in the event of his termination or a change in control, see "Potential Payments Upon Termination or Change-in-Control" below.

#### Mr. Feinberg

PlainsCapital previously entered into an employment agreement with Mr. Feinberg. In connection with our acquisition of PlainsCapital, we entered into an amendment to the employment agreement with Mr. Feinberg, which became effective upon the closing of the acquisition on November 30, 2012 and, among other things, removed his minimum guaranteed bonus. The term of the employment agreement is two years. The annual base salary under the agreement is \$240,000. Mr. Feinberg is entitled to an annual bonus to be determined by our Compensation Committee. For a description of compensation and benefits to which Mr. Feinberg is entitled in the event of his termination or a change in control, see "Potential Payments Upon Termination or Change-in-Control" below.

## Mr. Salmans

PlainsCapital previously entered into an employment agreement with Mr. Salmans. In connection with our acquisition of PlainsCapital, we entered into an amendment to the employment agreement with Mr. Salmans, which became effective upon the closing of the acquisition on November 30, 2012. The term of the employment agreement is two years. The annual base salary under the agreement is \$750,000. Mr. Salmans is entitled to an annual bonus to be determined by our Compensation Committee. For a description of compensation and benefits to which Mr.

Salmans is entitled in the event of his termination or a change in control, see "Potential Payments Upon Termination or Change-in-Control" below.

#### **Equity Incentive Plans**

On December 23, 2003, we adopted the 2003 Equity Incentive Plan, which provides for the grant of equity-based awards, including restricted shares of our common stock, stock options, grants of shares and other equity-based incentives, to our directors, officers and other employees and certain of our subsidiaries selected by our Compensation Committee. At inception, 1,992,387 shares were authorized for issuance pursuant to this plan. All shares granted and outstanding pursuant to the plan, whether vested or unvested, are entitled to receive dividends and to vote, unless forfeited. No participant in our 2003 Equity Incentive Plan may be granted awards in any fiscal year representing more than 500,000 shares of our common stock.

On September 20, 2012, our stockholders approved the 2012 Equity Incentive Plan, and as a result, we may no longer grant awards pursuant to the 2003 Equity Incentive Plan. However, all awards that were previously granted and outstanding under the 2003 Equity Incentive Plan will remain in full force and effect according to their respective terms and dividend equivalents may continue to be issued in respect of awards that were outstanding thereunder as of September 20, 2012.

The 2012 Equity Incentive Plan provides for the grant of equity-based awards, including restricted shares of our common stock, stock options, grants of shares, stock appreciation rights (SARs) and other equity-based incentives, to our directors, officers and other employees and those of our subsidiaries selected by our Compensation Committee. At inception, 4,000,000 shares were authorized for issuance pursuant to this plan. All shares granted and outstanding pursuant to this plan, whether vested or unvested, are entitled to receive dividends and to vote, unless forfeited. No participant in our 2012 Equity Incentive Plan may be granted performance-based equity awards in any fiscal year representing more than 500,000 shares of our common stock or stock options SARs representing in excess of 750,000 shares of our common stock. The maximum number of shares underlying incentive stock options granted under this plan may not exceed 2,000,000.

The 2003 Equity Incentive Plan and the 2012 Equity Incentive Plan are administered by our Compensation Committee, which has the discretion to, among other things, determine the persons to whom awards will be granted, the number of shares of our common stock to be subject to awards and the other terms and conditions of the awards. The Compensation Committee also has authority to establish performance goals for purposes of determining cash bonuses to be paid under the incentive plans. Such performance goals may be applied to our Company as a whole, any of our subsidiaries or affiliates, and/or any of our divisions or strategic business units, and may be used to evaluate performance relative to a market index or a group of other companies. Further, the Compensation Committee has the authority to adjust the performance goals in recognition of unusual or non-recurring events. The 2003 Equity Incentive Plan and the 2012 Equity Incentive Plan each provide that in no event will the Compensation Committee be authorized to reprice stock options, or to lower the base or exercise price of any other award granted under such plan, without obtaining the approval of our stockholders.

Stock options granted under the 2003 Equity Incentive Plan and the 2012 Equity Incentive Plan may be either "incentive stock options" within the meaning of Section 422 of the Internal Revenue Code, or nonqualified stock options. Generally, holders of restricted stock will be entitled to vote and receive dividends on their restricted shares, but our Compensation Committee may determine, in its discretion, whether dividends paid while the shares are subject to restrictions may be reinvested in additional shares of restricted stock. Except as otherwise permitted by our Compensation Committee, awards granted under the 2003 Equity Incentive Plan and the 2012 Equity Incentive Plan will be transferable only by will or through the laws of descent and distribution, and each stock option will be exercisable during the participant's lifetime only by the participant or, upon the participant's death, by his or her estate. Director compensation paid in the form of our common stock, whether at our or the director's election, is issued through the 2012 Equity Incentive Plan.

#### Annual Incentive Plan

On September 20, 2012, our stockholders approved the 2012 Annual Incentive Plan, which provides for a cash bonus to key employees of Hilltop and our subsidiaries who are selected by the Compensation Committee for participation in the plan. The Annual Incentive Plan is intended to permit the payment of amounts that constitute "performance-based compensation" under Section 162(m) of the Internal Revenue Code and is designed to reward executives whose performance during the fiscal year enabled Hilltop to achieve favorable business results and to assist Hilltop in attracting and retaining executives. A participant may receive a cash bonus under the Annual Incentive Plan based on the attainment, during each performance period, of performance objectives in support of our business strategy that are established by our Compensation Committee. These performance objectives may be based on one or more of the following criteria:

- stock price
- earnings (including earnings before interest, taxes, depreciation and amortization)
- earnings per share (whether on pre-tax, aftertax, operations or other basis)
- operating earnings
- total return to shareholders
- ratio of debt to debt plus equity
- net borrowing
- credit quality or debt ratings
- return on assets or operating assets
- asset quality
- net interest margin
- loan portfolio growth
- efficiency ratio
- deposit portfolio growth
- liquidity
- market share
- objective customer service measures or indices
- shareholder value added
- embedded value added
- loss ratio
- expense ratio
- combined ratio
- premiums
- premium growth
- investment income
- pre- or after-tax income
- net income
- cash flow (before or after dividends)

- expense or expense levels
- economic value added
- cash flow per share (before or after dividends)
- free cash flow
- gross margin
- risk-based capital
- revenues
- revenue growth
- sales growth
- return on capital (including return on total capital or return on invested capital)
- capital expenditures
- cash flow return on investment
- cost
- cost control
- gross profit
- operating profit
- economic profit
- profit before tax
- net profit
- cash generation
- unit volume
- sales
- net asset value per share
- asset quality
- cost saving levels
- market-spending efficiency
- core non-interest income
- change in working capital

The performance objectives may be applied with respect to Hilltop or any one or more of our subsidiaries, divisions, business units or business segments and may be applied to performance relative to a market index or a group of other companies. The Compensation Committee may adjust the performance goals applicable to any awards to reflect any unusual or non-recurring events.

Participation in the Annual Incentive Plan does not guarantee the payment of an award. All awards payable pursuant to the Annual Incentive Plan are discretionary and subject to approval by our Compensation Committee. After the performance period ends, the Compensation Committee will determine the payment amount of individual awards based on the achievement of the performance objectives. No participant in the Annual Incentive Plan may receive an award that exceeds \$10,000,000 per year. Except as otherwise provided in a participant's employment or other individual agreement, the payment of a cash bonus to a participant for a performance period will be

conditioned upon the participant's active employment on the date that the final awards are approved by the Compensation Committee. We may amend or terminate the Annual Incentive Plan at any time.

## Outstanding Equity Awards at Fiscal Year End

The following tables presents information pertaining to all outstanding equity awards held by the named executive officers as of December 31, 2012.

## Outstanding Equity Awards at Fiscal Year End Table

Fiscal Year 2012

	Option Awards								
	Number of securities underlying unexercised options (#)		Number of securities underlying unexercised options (#)	e	Option xercise rice (b)	Option expiration			
Name	exercisable		unexercisable		(\$)	date			
Jeremy B. Ford President & Chief Executive Officer	200,000	(a)	300,000 (a)	\$	7.70	November 2, 2016			

<sup>(</sup>a) These stock options vest in five equal installments on each of November 2, 2011, 2012, 2013, 2014 and 2015.

## Option Exercises and Stock Vested in 2012

During the fiscal year ended December 31, 2012, none of our named executive officers exercised any options to purchase shares of common stock or held any outstanding awards of restricted stock, restricted stock units or similar instruments.

## Non-Qualified Deferred Compensation

The following table shows the non-qualified deferred compensation activity for our named executive officers during the fiscal year ended December 31, 2012.

Name	Executive contributions in last fiscal year (\$)	Registrant contributions in last fiscal year (\$) (1)	Aggregate earnings in last fiscal year (\$) (1)	Aggregate withdrawals/ distributions (\$)	Aggregate balance at last fiscal year end (\$)
Alan B. White		\$6,430,890	\$1,092		\$6,431,892

<sup>(1)</sup> All amounts reported as registrant contributions in last fiscal year and aggregate earnings in last fiscal year are reported as compensation in the last completed fiscal year in the Summary Compensation Table.

In connection with acquisition of PlainsCapital, we entered into a retention agreement with Mr. White. Pursuant to that agreement, we agreed to contribute an amount in cash equal to \$6,430,890 as deferred compensation to Mr. White in satisfaction of his rights under Section 6 (Termination Upon Change of Control) of his previous employment agreement with PlainsCapital. Such amount accrues interest at the prevailing money market rate and is payable to Mr. White on the 55th day following termination of his employment.

<sup>(</sup>b) Represents the exercise price of stock options held by the named executive officer, which is the average of the high and low sales prices of Hilltop common stock on the date of grant of the stock option.

## Potential Payments Upon Termination or Change-in-Control

## **Employment Contracts**

With respect to each of Messrs. Feinberg, Salmans and White, if his employment contract is terminated by us for cause, by the executive or due to the executive's death or disability (as such terms are defined below), he or his estate, as applicable, is entitled to:

- (i) his annual base salary through the date of termination, to the extent not already paid and not deferred;
- (ii) any annual bonus earned by the executive for a prior award period, to the extent not already paid and not deferred;
- (iii) any business expenses he incurred that are not yet reimbursed as of the date of termination; and
- (iv) any other amounts or benefits, including all unpaid and/or vested, nonforfeitable amounts owing or accrued to him, required to be paid or provided or which he is eligible to receive under any plan, program, policy or practice or contract or agreement, to the extent not already paid and not deferred, through the date of termination.

In addition, Mr. White or his estate, as applicable, is entitled to a lump-sum cash payment equal to \$6,430,890, which represents the amount Mr. White would have been entitled to receive under his prior employment agreement with PlainsCapital if his employment there was terminated. Such amounts described in the preceding paragraph are referred to as the "Accrued Amounts."

For each of Messrs. Feinberg and Salmans, if his employment is terminated by us without cause (as such term is defined below), he is entitled to the Accrued Amounts, as well as a cash amount equal to the sum of:

- (i) his annual base salary rate; and
- (ii) the average of the bonuses he received for each of the three calendar years immediately preceding the year of termination of his employment.

Such amount is payable in a lump-sum within 60 days of the effective date of the termination of the executive's employment.

If Mr. White's employment is terminated by us other than for cause (as such term is defined below) or his death or disability, or if his employment terminates due to non-renewal by us, he is entitled to the Accrued Amounts, including the lump-sum cash payment equal to \$6,430,890 and interest thereon from November 30, 2012, as well as payments generally equal to the sum of the average of Mr. White's prior annual bonuses over the preceding three years plus his annual base salary, multiplied by the greater of (i) the number of full and partial years remaining until the end of the term of his retention agreement and (ii) two. Mr. White will retain the right to be grossed-up for any excise tax relating to "excess parachute payments" (as defined in Section 280G of the Internal Revenue Code), which is set forth in his prior employment agreement, provided that the gross-up will only relate to any excise taxes arising in connection with our acquisition of PlainsCapital. These severance amounts are payable subject to Mr. White's execution of a release of claims.

For each of Messrs. Feinberg and Salmans, in the event that his employment is terminated (a) by us without cause within the 24 months immediately following, or the six months immediately preceding, a change in control (as such term is defined below), or (b) by the executive for good reason (as such term is defined below) within the 24 months immediately following, or the six months immediately preceding, a change in control, he is entitled to the Accrued Amounts, as well as a cash amount equal to three times the sum of:

- (i) his annual base salary rate; and
- (ii) the greater of (A) the annual bonus paid or payable with respect to the calendar year prior to the calendar year in which the effective date of such termination of employment occurs and (B) the average of the bonuses he received for each of the three calendar years immediately preceding the year of termination of his employment.

Such amount is payable in a lump-sum within 60 days of the effective date of the termination of the executive's employment, subject to the execution of a release of claims. In addition, Messrs. Feinberg and Salmans are entitled to continued participation in our benefit plans for a period of two years following their respective dates of

termination, and full vesting of all outstanding stock options then held, with the option to receive a cash payment equal to the then difference between the option price and the current fair market value of the stock as of the effective date of such termination of employment in lieu of the right to exercise such options. In the event that any of the benefits payable upon a termination of employment in connection with a change in control would constitute "excess parachute payments," such benefits would be reduced to the level necessary such that no excise tax will be due. Mr. White's retention agreement does not provide for such payments upon a change in control.

Pursuant to their respective employment agreements, each of Messrs. Feinberg and Salmans will not, during the term of his employment agreement and for a period of one year following the earlier of his termination or the termination of the agreement, compete with any business that provides services similar to us anywhere within the State of Texas. Pursuant to his retention agreement, Mr. White will not, during the period of his employment and for three years following his termination: (i) solicit any person who is employed by us or any of our affiliates; (ii) interfere with our relationships with our customers, suppliers or other business contacts; nor (iii) compete with any business that provides services similar to us anywhere within the State of Texas. Mr. White has also agreed that all confidential records, material and information concerning us or our affiliates shall remain our exclusive property and Mr. White shall not divulge such information to any person.

For the purposes of each employment contract described above:

• "cause" means: (i) an intentional act of fraud, embezzlement or theft in connection with the executive's duties or in the course of his employment with the Company or our affiliates; (ii) intentional wrongful damage to property of the Company or our affiliates; (iii) intentional wrongful disclosure of trade secrets or confidential information of the Company or our affiliates; (iv) intentional violation of any law, rule or regulation (other than traffic violations or similar offenses) or a final "Cease and Desist Order;" (v) intentional breach of fiduciary duty involving personal profit; or (vi) intentional action or inaction that causes material economic harm to the Company or our affiliates.

For the purposes of Mr. White's retention agreement:

• "disability" means Mr. White shall have been absent from full-time performance of his duties for 180 consecutive days as a result of incapacity due to physical or mental illness that is determined to be total and permanent by a physician.

For the purposes of the employment agreements with each of Messrs. Feinberg and Salmans:

- the acquisition of PlainsCapital constituted a "change in control";
- "disability" is defined in accordance with our disability policy in effect at the time of the disability; and
- "good reason" means (i) without his express written consent, the assignment to the executive of any duties materially inconsistent with his positions, duties, responsibilities and status as then in effect or a significant material diminishment in his titles or offices as then in effect, or any removal of the executive from or any failures to re-elect executive to any of such positions, in any case, subject to certain exceptions; (ii) a significant and material adverse diminishment in the nature or scope of the authorities, powers, functions or duties attached to the position with which the executive had immediately prior to a change in control or a reduction in the executive's aggregate base salary without his prior written consent; (iii) the Company relocates its principal executive offices or requires the executive to have as his principal location of work any location which is in excess of fifty (50) miles from the location thereof immediately prior to a change in control; or (iv) any substantial and material breach of his employment agreement by the Company.

Set forth below are the amounts that Messrs. Ford, White, Feinberg and Salmans would have received if the specified events had occurred on December 31, 2012.

Jeremy B. Ford	Termination for cause	Termination due to death or dis ability	Termination without cause or non-renewal of employment agreement	Termination upon change in control		
Accrued Amounts	-	-	-		-	
Cash Payment	-	-				
Cash Severance	-	-	-			
Stock Options <sup>2</sup>	-	-	-	\$	1,752,000	
Tax Gross-Up	-	-	-		, ,	
Welfare Benefits		•	-		_	
Total		-	-	\$	1,752,000	

- (1) Pursuant to the provisions of the 2003 equity incentive plan under which issuances of stock option awards are made, if a change in control event, as defined under the plan, were to occur, all awards then outstanding would become vested and, if applicable, exercisable and any applicable performance goals with respect thereto would be deemed to be fully achieved. The Company has the discretion to require payment by the option holder of any amount it deems necessary to satisfy its liability to withhold income or any other taxes incurred by reason of exercise of options. Further, pursuant to the terms of the non-qualified stock option agreements that govern the issuance of options, upon the death of the option holder all options become fully vested and exercisable.
- (2) Represents the value of unvested stock option grants that would vest upon a change in control, assuming a change in control event on the last business day of 2012. The value realized assumes the exercise of all stock options that became vested as a result of the event and is calculated as the difference between the option exercise price per share and the closing market price of \$13.54 on December 31, 2012.

Alan B. White	1	Termination for cause		mination due to death or disability	Termination without cause or non-renewal of employment agreement		
Accrued Amounts 1	\$	1,350,000	\$	1,350,000	\$	1,350,000	
Cash Payment <sup>2</sup>	\$	6,431,982	\$	6,431,982	\$	6,431,982	
Cash Severance <sup>3</sup>		-		· -	\$	5,491,616	
Stock Options		-		-		, , , <u>-</u>	
Tax Gross-Up		-		-		-	
Welfare Benefits		_		_		_	
Total	\$	7,781,982	\$	7,781,982	\$	13,273,598	

- (1) Accrued Amounts calculation based upon the sum of: (i) Mr. White's annual base salary through December 31, 2012, to the extent not already paid and not deferred; (ii) any annual bonus earned, to the extent not already paid and not deferred; (iii) any business expenses incurred that have not yet been reimbursed as of the date of termination; and (iv) any other amounts or benefits, including all unpaid and/or vested, nonforfeitable amounts owing or accrued to Mr. White.
- (2) Cash Payments refers to a lump-sum cash payment that represents the amount, including interest thereon, Mr. White would have been entitled to receive under his prior employment agreement with PlainsCapital if his employment had been terminated.
- (3) Cash Severance calculation based upon the sum of the average of Mr. White's prior annual bonuses for each of the preceding three years plus his annual base salary, multiplied by the greater of: (i) the number of full and partial years remaining until the end of the term of his employment agreement and (ii) two.

Hill A. Feinberg		Termination due				
	Termination for cause	to death or disability	<u> </u>	of employment agreement		ination upon ge in control
Accrued Amounts <sup>1</sup>	-	-		-		-
Cash Payment	-	-		-		-
Cash Severance <sup>2</sup>	-	-	\$	1,186,778	\$	3,560,333
Stock Options	-	-		-		-
Tax Gross-Up	-	-		-		-
Welfare Benefits <sup>3</sup>	-	· <u>-</u>				46,247
Total	\$	\$ -	\$	1,186,778	\$_	3,606,580

- (1) Accrued Amounts calculation based upon the sum of: (i) Mr. Feinberg's annual base salary through December 31, 2012, to the extent not already paid and not deferred; (ii) any annual bonus earned, to the extent not already paid and not deferred; (iii) any business expenses incurred that have not yet been reimbursed as of the date of termination; and (iv) any other amounts or benefits, including all unpaid and/or vested, nonforfeitable amounts owing or accrued to Mr. Feinberg.
- (2) Cash severance calculation if Mr. Feinberg is terminated without cause is based upon the sum of: (i) Mr. Feinberg's annual base salary rate and (ii) the average of the bonuses he received for each of the last three calendar years immediately preceding the year of termination of his employment. If his employment is terminated upon a change in control, the cash severance calculation is based upon three times the sum of: (i) Mr. Feinberg's annual base salary rate and (ii) the greater of (A) the annual bonus paid or payable with respect to the calendar year prior to the calendar year in which termination occurs and (B) the averages of the bonuses he received for each of the last three calendar years immediately preceding the year of termination of his employment.
- (3) Welfare Benefits calculation based on the cost of continuing coverage under the medical, dental, vision, group life and long-term disability plans for two years.

Todd L. Salmans	mination or cause	Termination without cause or Termination non-renewal o due to death or employmen disability agreemen				or of Terminati nt upon chan		
Accrued Amounts <sup>1</sup>	-		_;		-		-	
Cash Payment	-		-		-		-	
Cash Severance <sup>2</sup>	-		-	\$	1,225,000	\$	4,950,000	
Stock Options	-		-		-	,	-	
Tax Gross-Up	-		-		-	:	-	
Welfare Benefits <sup>3</sup>	-				_	\$	28,502	
Total	\$ 	\$		\$	1,225,000	\$	4,978,502	

- (1) Accrued Amounts calculation based upon the sum of: (i) Mr. Salmans' annual base salary through December 31, 2012, to the extent not already paid and not deferred; (ii) any annual bonus earned, to the extent not already paid and not deferred; (iii) any business expenses incurred that have not yet been reimbursed as of the date of termination; and (iv) any other amounts or benefits, including all unpaid and/or vested, nonforfeitable amounts owing or accrued to Mr. Salmans.
- (2) Cash severance calculation if Mr. Salmans is terminated without cause is based upon the sum of: (i) Mr. Salmans' annual base salary rate and (ii) the average of the bonuses he received for each of the last three calendar years immediately preceding the year of termination of his employment. If his employment is terminated upon a change in control, the cash severance calculation is based upon three times the sum of: (i) Mr. Salmans' annual base salary rate and (ii) the greater of (A) the annual bonus paid or payable with respect to the calendar year prior to the calendar year in which termination occurs and (B) the averages of the bonuses he received for each of the last three calendar years immediately preceding the year of termination of his employment.
- (3) Welfare Benefits calculation based on the cost of continuing coverage under the medical, dental, vision, group life and long-term disability plans for two years.

#### Incentive Plans

Each of the incentive plans has a complex definition of "change in control". Generally speaking, under the 2003 Equity Incentive Plan, a change in control occurs if: (i) with certain exceptions, any person becomes the owner of 50% or more of the combined voting power of our outstanding stock and other voting securities; (ii) a majority of the directors serving on our Board of Directors are replaced other than by new directors approved by at least two-thirds of the members of our Board of Directors; (iii) we are not the surviving company after a merger or consolidation; or (iv) with certain exceptions, our stockholders approve a plan of complete liquidation or dissolution or an agreement for the sale or disposition of all or substantially all of our assets is consummated. Under the 2012 Equity Incentive Plan, a change in control occurs if: (i) with certain exceptions, any person becomes the owner of 33% or more of the outstanding shares of our common stock or the combined voting power of our outstanding stock and other voting securities; (ii) a majority of the directors serving on our Board of Directors are replaced other than by new directors approved by at least two-thirds of the members of our Board of Directors; (iii) we are not the surviving company after a merger or consolidation or sale of all or substantially all of our assets; or (iv) with certain exceptions, our stockholders approve a plan of complete liquidation or dissolution.

Both our 2003 Equity Incentive Plan and our 2012 Equity Incentive Plan are "single trigger" plans, meaning that stock option acceleration occurs upon a change in control even if the option holder remains with us after the change in control, regardless of whether options are assumed or substituted by the surviving company. We believe a "single trigger" change in control provision was appropriate because it allows management to pursue all alternatives for us without undue concern for their own financial security.

In the event of a change in control, all awards then outstanding under the 2003 Equity Incentive Plan will become vested and, if applicable, exercisable, and any performance goals imposed with respect to then-outstanding awards will be deemed to be fully achieved. With respect to awards granted pursuant to the 2012 Equity Incentive Plan, in the event of a change in control: (i) all outstanding stock options and SARs will become fully vested and exercisable; (ii) all restrictions on any restricted stock, restricted stock units or other stock-based awards that are not subject to performance goals will become fully vested; and (iii) all restrictions on any restricted stock, restricted stock units, performance units or other stock-based awards that are subject to performance goals will be deemed to be fully achieved.

In addition to acceleration of benefits upon a change in control event, the non-qualified stock option agreements pursuant to which all option awards are granted provide for acceleration of vesting upon the death of the option holder. No other rights of acceleration are provided for under the terms of the Company's benefit plans.

## Compensation Committee Interlocks and Insider Participation

During fiscal year 2012, directors Rhodes Bobbitt, W. Joris Brinkerhoff and William T. Hill, Jr. served on the Compensation Committee. During fiscal year 2012:

- none of the members of our Compensation Committee is, or has ever been, one of our officers or employees;
- none of the members of our Compensation Committee had any relationships with the Company requiring disclosure under "Certain Relationships and Related Party Transactions";
- none of our executive officers served as a member of the compensation committee of another entity, one of whose executive officers served on our compensation committee;
- none of our executive officers served as a director of another entity, one of whose executive officers served on our compensation committee; and
- none of our executive officers served as a member of the compensation committee of another entity, one of whose executive officers served as one of our directors.

Mr. White, PlainsCapital's Chief Executive Officer, Mr. Martin, PlainsCapital's Executive Vice President and Chief Financial Officer, Mr. Huffines, PlainsCapital's President and Chief Operating Officer, and Mr. Schaffner, President and Chief Executive Officer of PlainsCapital Bank, each serve as a director of First Southwest, a wholly owned subsidiary of PlainsCapital. Hill A. Feinberg serves as the Chief Executive Officer of First Southwest and on the Board of Directors of Hilltop. Hilltop's Compensation Committee is comprised of

independent directors, reviews and sets the compensation of each of Messrs. White, Martin, Feinberg, Huffines and Schaffner and does not believe that these interlocks pose any risks that are likely to have a material adverse effect on

## Section 16(a) Beneficial Ownership Reporting Compliance

Section 16(a) of the Securities Exchange Act of 1934 requires officers and directors, and persons who beneficially own more than ten percent of our stock, to file initial reports of ownership and reports of changes in ownership with the SEC. Officers, directors and greater than ten percent beneficial owners are required by SEC regulations to furnish us with copies of all Section 16(a) forms they file.

Based solely on a review of the copies furnished to us and representations from our officers and directors, we believe that all Section 16(a) filing requirements for the year ended December 31, 2012, applicable to our officers, directors and greater than ten percent beneficial owners were timely satisfied.

Based on written representations from our officers and directors, we believe that all Forms 5 for directors, officers and greater than ten percent beneficial owners that have been filed with the SEC are the only Forms 5 required to be filed for the period ended December 31, 2012.

## CERTAIN RELATIONSHIPS AND RELATED PARTY TRANSACTIONS

#### General

Transactions with related persons are governed by our Code of Business Conduct and Ethics, which applies to all officers, directors and employees. This code covers a wide range of potential activities, including, among others, conflicts of interest, self-dealing and related party transactions. Waiver of the policies set forth in this code will only be permitted when circumstances warrant. Such waivers for directors and executive officers, or that provide a benefit to a director or executive officer, may be made only by the Board of Directors, as a whole, or the Audit Committee of the Board of Directors and must be promptly disclosed as required by applicable law or regulation. Absent such a review and approval process in conformity with the applicable guidelines relating to the particular transaction under consideration, such arrangements are not permitted.

## **Management Services Agreement**

Prior to December 2012, Diamond A Administration Company, LLC, or Diamond A, an affiliate of Gerald J. Ford, the current Chairman of the Board of Hilltop and the beneficial owner of 18.0% of Hilltop common stock as of April 9, 2013, provided certain management services to Hilltop and its subsidiaries, including, among others, financial and acquisition evaluation, and office space to Hilltop, pursuant to a Management Services Agreement. The services and office space were provided at a cost of \$91,500 per month, plus reasonable out-of-pocket expenses. The services provided under this agreement included those of several of Hilltop's directors, including Gerald J. Ford, Kenneth Russell and Carl B. Webb. Prior to Jeremy B. Ford assuming the role of Chief Executive Officer of Hilltop, he provided services to Hilltop under the Management Services Agreement. The Management Services Agreement was terminated upon our acquisition of PlainsCapital. Hilltop also agreed to indemnify and hold harmless Diamond A for its performance or provision of these services, except for gross negligence and willful misconduct. Further, Diamond A's maximum aggregate liability for damages under this agreement is limited to the amounts paid to Diamond A under this agreement during twelve months prior to that cause of action.

Jeremy B. Ford, a director and the Chief Executive Officer of Hilltop, is the beneficiary of a trust that owns a 49% limited partnership interest in Diamond A Financial, L.P. Diamond A Financial, L.P. owns 18.0% of the outstanding Hilltop common stock at April 9, 2013. He also is a director and the Secretary of Diamond A, which provided management services to Hilltop under the Management Services Agreement described in the preceding paragraph. Diamond A is owned by Hunter's Glen/Ford, Ltd., a limited partnership in which a trust for the benefit of Jeremy B. Ford is a 46% limited partner. The spouse of Corey G. Prestidge is the beneficiary of a trust that also owns a 46% limited partnership interest in Hunter's Glen/Ford, Ltd. and a trust that owns a 49% limited partnership interest in Diamond A Financial, L.P.

Jeremy B. Ford is the son of Gerald J. Ford. Corey G. Prestidge, Hilltop's General Counsel and Secretary, is the son-in-law of Gerald J. Ford. Accordingly, Messrs. Jeremy B. Ford and Corey G. Prestidge are brothers-in-law.

## Hilltop Sublease

In connection with our acquisition of PlainsCapital, we terminated the Management Services Agreement described above. Hilltop, however, desired to continue to occupy the office space provided pursuant to the Management Services Agreement. Accordingly, Hilltop entered into a sublease with Hunter's Glen/Ford, Ltd., an affiliate of Mr. Gerald J. Ford and the tenant of the office space (See "- Management Service Agreement" above for a further discussion regarding Hunter's Glen/Ford, Ltd.). The Sublease is subject to the base Lease and on the same terms as the base Lease. Pursuant to the Sublease, Hilltop leases 5,491 square feet for \$219,640 annually, plus additional rent due under the base Lease. The Sublease is coterminous with the base Lease, which terminates on June 30, 2015.

## The NLASCO Acquisition

ARC Insurance Holdings Inc., or Holdings, a subsidiary of us, on the one hand, and C. Clifton Robinson, C.C. Robinson Property Company, Ltd. and The Robinson Charitable Remainder Unitrust, on the other hand, entered into a stock purchase agreement, dated as of October 6, 2006, or the NLASCO Agreement. Pursuant to the NLASCO Agreement, on January 31, 2007, Holdings acquired all of the outstanding shares of capital stock of NLASCO, Inc., or NLASCO, a privately held property and casualty insurance holding company domiciled in the state of Texas. In exchange for the stock, NLASCO's shareholders, consisting of C. Clifton Robinson and affiliates, as specified above, received \$105.75 million in cash and 1,218,880 shares of our common stock issued to Mr. Robinson, for a total consideration of \$122.0 million. The NLASCO Agreement included customary representations, warranties and covenants, as well as indemnification provisions. The purchase price was subject to specified post-closing adjustments that resulted in the following additional aggregate consideration paid to Mr. Robinson and his affiliates: \$2,852,879 on March 16, 2010 and \$252,997 on March 25, 2011. As a result of these payments, no further post-closing adjustments are required under the stock purchase agreement. The parties also entered into several ancillary agreements, including a non-competition agreement, a registration rights agreement, a release, employment agreements and a share lock-up agreement.

## C. Clifton Robinson Relationship with the Company

In furtherance of the terms of the NLASCO Agreement, C. Clifton Robinson, Chairman of NLASCO and a member of our Board of Directors, entered into certain ancillary agreements with us or NLASCO, including, among others, an employment agreement, a non-competition agreement, a lock-up agreement and a registration rights agreement.

In conjunction with the closing of the NLASCO acquisition, NLASCO entered into an employment agreement with C. Clifton Robinson that provides that he was to serve as chairman of NLASCO and will be paid \$100,000 a year. In addition, NLASCO entered into an employment agreement with Mr. Robinson's son, Gordon B. Robinson, the former vice chairman and deputy chief executive officer of NLASCO, pursuant to which he was to serve in an advisory capacity to NLASCO and for which he will be paid \$100,000 per year. Each employment agreement was for a one-year term with automatic one-year extensions by agreement of the parties. Both of these agreements were terminated on January 1, 2011. The employment agreements also included non-competition and non-solicitation provisions similar to that in the non-competition agreement discussed below, but with terms until two years after the termination of employment. Further, each of the Robinsons entered into a non-competition agreement pursuant to which he has agreed not to, directly or indirectly, engage or invest in, own, manage, operate, finance, control, or participate in the ownership, management, operation, financing, or control of, be employed by, lend credit to, or render services to, any business whose products, services or activities compete with those of NLASCO or any of its subsidiaries within certain states. Each non-competition agreement includes customary non-solicitation provisions. The term of the non-competition agreements is five years. Finally, C. Clifton Robinson executed a share lock-up agreement pursuant to which he has agreed not to offer, sell, contract to sell, hypothecate, pledge, sell or grant any option, right or warrant to purchase, or otherwise dispose of, or contract to dispose of, our common stock until 20 months after the closing date of the NLASCO acquisition. Upon the closing of the NLASCO acquisition in January 2007, NLASCO became our wholly-owned subsidiary.

Mr. Robinson was elected to our board of directors in March 2007 pursuant to the terms of the NLASCO Agreement.

## Assumption of NLASCO, Inc. Subsidiary Office Leases

With the acquisition of all of the capital stock of NLASCO, we also assumed all assets and liabilities of its wholly-owned subsidiaries. Prior to Mr. Robinson's disposition of his office building on August 24, 2011, NLASCO and its affiliates in Waco, Texas leased office space from affiliates of Mr. Robinson. There were three separate leases. The first lease was a month-to-month lease for office space at a rate of \$900 per month. The second lease was a month-to-month lease at a monthly rental rate of \$3,500 per month. The first and second leases were terminated in August 2010. The third lease, as amended, currently requires payments of \$40,408 per month and expires on December 31, 2014, but does have renewal options at the discretion of the lessee. Aggregate office space under lease with regard to the foregoing is approximately 28,863 square feet.

## The PlainsCapital Acquisition

Hilltop and PlainsCapital entered into an Agreement and Plan of Merger, dated as of May 8, 2012, pursuant to which we acquired PlainsCapital on November 30, 2012. Pursuant to the Agreement and Plan of Merger, PlainsCapital's shareholders, which included Ms. Anderson and Messrs. Bolt, Feinberg, Huffines, Lewis, Littlefair, Martin, Salmans, Schaffner, Sherman, Taylor and White, received 0.776 shares of Hilltop common stock and \$9.00 in cash for each share of PlainsCapital's outstanding common stock they held. Based on Hilltop's closing stock price on November 30, 2012, the total purchase price in the PlainsCapital acquisition was \$813.5 million, consisting of \$311.8 million in cash and the issuance of 27.1 million shares of common stock and 114,068 shares of Non-Cumulative Perpetual Preferred Stock, Series B. In addition, Mrs. Anderson and Messrs. Bolt, Feinberg, Huffines, Lewis, Littlefair, Sherman, Taylor and White were appointed to serve as members of our Board of Directors. The Agreement and Plan of Merger contained customary representations, warranties and covenants, as well as indemnification provisions.

#### Consultant

We are currently paying Richard P. Hodge \$80,000 per year for tax services. Mr. Hodge also provides tax services Mr. Gerald Ford and his affiliates.

## **Employment of Certain Family Members**

During 2012, Corey Prestidge, the brother-in-law of Jeremy B. Ford, our President and Chief Executive Officer, and the son-in-law of Gerald J. Ford, the Chairman of our Board, served as Hilltop's General Counsel and Secretary; Lee Ann White, the wife of Alan B. White, PlainsCapital's Chairman and Chief Executive Officer, served as our Senior Vice President, Director of Public Relations; and Kale Salmans, the son of Todd Salmans, President and Chief Executive Officer of PrimeLending, served as a Regional Manager of PrimeLending. Pursuant to our employment arrangements with these individuals, we paid Corey Prestidge \$500,000, Lee Ann White \$136,725 and Kale Salmans \$276,440 as compensation for their services as employees during 2012.

## **Cowboys Stadium Suite**

In 2007, PlainsCapital Bank contracted with Cowboys Stadium, L.P., a company affiliated with the employer of Ms. Anderson and that is beneficially owned by Ms. Anderson and certain of her immediate family members, for the 20-year lease of a suite at Cowboys Stadium beginning in 2009. Pursuant to the lease agreement, PlainsCapital Bank has agreed to pay Cowboys Stadium, L.P. annual payments of \$500,000, subject to possible annual escalations, not to exceed 3% per year, beginning with the tenth year of the lease.

#### Indebtedness

The Bank has had, and may be expected to have in the future, lending relationships in the ordinary course of business with our directors and executive officers, members of their immediate families and affiliated companies in

which they are employed or in which they are principal equity holders. In our management's opinion, the lending relationships with these persons were made in the ordinary course of business and on substantially the same terms, including interest rates, collateral and repayment terms, as those prevailing at the time for comparable transactions with persons not related to us and do not involve more than normal collection risk or present other unfavorable features.

#### PROPOSAL TWO – ADVISORY VOTE TO APPROVE EXECUTIVE COMPENSATION

Pursuant to Section 14A(a)(1) of the Securities Exchange Act of 1934, we are asking stockholders to cast an advisory vote on the compensation of our named executive officers disclosed in the Management section of this Proxy Statement. While this vote is a non-binding advisory vote, we value the opinions of stockholders and will consider the outcome of the vote when making future compensation decisions.

We believe that our executive compensation programs effectively aligned the interests of our named executive officers with those of our stockholders by tying compensation of those at NLASCO and PlainsCapital to performance and leaving compensation of those at Hilltop to the discretion of the Compensation Committee after its evaluation of the named executive officer's performance for the applicable period.

This annual vote on this matter is not intended to address any specific item of compensation, but rather the overall compensation of our named executive officers and the policies and practices described in this Proxy Statement. The vote is advisory and, therefore, not binding on the Company, the Board of Directors or the Compensation Committee of the Board of Directors.

We are asking our stockholders to indicate their support for this Proposal Two and the compensation paid to our named executive officers as disclosed commencing on page 26 of this Proxy Statement by voting FOR, on an advisory basis, the following resolution:

"NOW, THEREFORE, BE IT RESOLVED, that the stockholders approve, on an advisory basis, the compensation paid to the named executive officers of the Company, as disclosed pursuant to Item 402 of Regulation S-K, including the Compensation Discussion & Analysis, the compensation tables and the narrative discussion related thereto."

THE BOARD OF DIRECTORS UNANIMOUSLY RECOMMENDS A VOTE "FOR" THE APPROVAL OF THE COMPENSATION OF OUR NAMED EXECUTIVE OFFICERS.

## PROPOSAL THREE - RATIFICATION OF INDEPENDENT REGISTERED PUBLIC ACCOUNTING FIRM

PricewaterhouseCoopers LLP, or PwC, served as our independent registered public accounting firm during 2012 and has been selected to serve in that capacity for the fiscal quarter ended March 31, 2013. Given the acquisition of material operations in connection with the transaction with PlainsCapital, the Audit Committee of the Board of Directors requested proposals from two independent registered public accounting firms, including PwC. The Audit Committee is responsible for the selection and ongoing oversight of the auditors and has the authority to replace auditors, if it deems appropriate to do so. Any change prior to or after the Annual Meeting will not be submitted to stockholders for ratification.

A representative of PwC is expected to be at our Annual Meeting to respond to appropriate questions and, if PwC desires, to make a statement.

## Vote Necessary to Ratify the Appointment

The appointment of PwC as our independent registered public accounting firm for the fiscal quarter ended March 31, 2013 will be ratified if this proposal receives the affirmative vote of a majority of the votes cast on the matter. With respect to this proposal, abstentions and broker non-votes will not be counted as votes cast and will have no effect on the result of the vote. Under applicable rules, a broker will have the authority to vote for this proposal in the absence of instructions from the beneficial owner of the relevant shares.

## Report of the Audit Committee

The Audit Committee of the Board of Directors of Hilltop Holdings Inc. currently consists of three directors and operates under a written charter adopted by the Board of Directors. Hilltop considers all members to be independent as defined by the applicable NYSE listing standards and SEC regulations. Management is responsible for Hilltop's internal controls and the financial reporting process. PricewaterhouseCoopers LLP, or PwC, Hilltop's independent registered public accounting firm, is responsible for performing an independent audit of Hilltop's consolidated financial statements in accordance with generally accepted auditing standards. The Audit Committee's responsibility is to monitor and oversee the financial reporting process.

In this context, the Audit Committee reviewed and discussed with management and PwC the audited financial statements for the year ended December 31, 2012, management's assessment of the effectiveness of the Company's internal control over financial reporting and PwC's evaluation of the Company's internal control over financial reporting. The Audit Committee has discussed with PwC the matters that are required to be discussed by Statement on Auditing Standards Nos. 61, 89 and 90 (Codification of Statements on Auditing Standards, AU §380).

The Audit Committee received from PwC the written disclosures and the letter required by the Public Company Accounting Oversight Board in Rule 3526, and has discussed with PwC the issue of its independence from the Company. The Audit Committee also concluded that PwC's provision of audit and non-audit services to the Company and its affiliates is compatible with PwC's independence.

Based upon the Audit Committee's review of the audited consolidated financial statements and its discussion with management and PwC noted above, the Audit Committee recommended to the Board of Directors that the audited consolidated financial statements be included in the Company's Annual Report on Form 10-K for the year ended December 31, 2012.

This report has been furnished by the r	nembers of the Audit Committee.	
Charles R. Cummings (Chairman)	Tracy A. Bolt	J. Markham Green

## **Independent Auditor's Fees**

For the fiscal years ended December 31, 2012 and 2011, the total fees paid to our independent registered public accounting firm, PwC, were as follows:

	Fiscal Year Ended						
Audit Fees		2012	2011				
	\$	2,265,500	\$	876,000			
Audit-Related Fees		256,000		-			
Tax Fees		_		_			
All Other Fees		1,800		60,046			
Total	\$	2,523,300	\$	936,046			

#### Audit Fees

Represents fees billed for the audit of the Company's consolidated financial statements for the years ended December 31, 2012 and 2011 and for the reviews of the consolidated financial statements included in the Company's Quarterly Reports on Form 10-Q. The increase in fees from 2011 to 2012 is primarily attributable to the acquisition of PlainsCapital on November 30, 2012.

#### Audit-Related Fees

Represents fees billed for services related to SEC registration statements and other SEC filings for the Company in connection with the PlainsCapital transaction. No audit-related fees were incurred during 2011.

#### Tax Fees

No tax fees were incurred during 2012 and 2011.

## All Other Fees

In 2012, these fees related to subscription fees. In 2011, these fees related to consulting work performed with respect to our information technology system at NLASCO and subscriptions for accounting references and financial statement disclosure checklists.

## Audit Committee Pre-Approval Policy

In accordance with applicable laws and regulations, the Audit Committee reviews and pre-approves any non-audit services to be performed by PricewaterhouseCoopers LLP to ensure that the work does not compromise its independence in performing its audit services. The Audit Committee also reviews and pre-approves all audit services. In some cases, pre-approval is provided by the full committee for up to a year, and relates to a particular category or group of services and is subject to a specific budget. In other cases, the Chairman of the Audit Committee has the delegated authority from the committee to pre-approve additional services, and such pre-approvals are then communicated to the full Audit Committee. The Audit Committee pre-approved all fees noted above for 2012 and 2011.

The policy contains a de minimis provision that operates to provide retroactive approval for permissible non-audit services under certain circumstances. No services were provided by PricewaterhouseCoopers LLP during either 2012 or 2011 that fell under this provision.

THE BOARD OF DIRECTORS UNANIMOUSLY RECOMMENDS A VOTE "FOR" RATIFICATION OF THE APPOINTMENT OF PRICEWATERHOUSECOOPERS LLP AS OUR INDEPENDENT REGISTERED PUBLIC ACCOUNTING FIRM FOR THE FISCAL QUARTER ENDED MARCH 31, 2013.

## STOCKHOLDER PROPOSALS FOR 2014

Stockholder proposals intended to be presented at our 2014 annual meeting of stockholders pursuant to Rule 14a-8 under the Securities Exchange Act of 1934 must be received by us at our principal executive offices no later than 5:00 p.m., Dallas, Texas time, on December 31, 2013 and must otherwise comply with the requirements of Rule 14a-8 in order to be considered for inclusion in the 2014 proxy statement and proxy.

In order for director nominations and proposals of stockholders made outside the processes of Rule 14a-8 under the Securities Exchange Act of 1934 to be considered "timely" for purposes of Rule 14a-4(c) under the Securities Exchange Act of 1934 and pursuant to our current bylaws, the nomination or proposal must be received by us at our principal executive offices not before December 31, 2013, and not later than 5:00 p.m. Dallas, Texas time, on January 30, 2014; provided, however, that in the event that the date of the 2014 annual meeting is not within 30 days before or after June 12, 2014, notice by the stockholder in order to be timely must be received not earlier than the 120<sup>th</sup> day prior to the date of the 2014 annual meeting and not later than 5:00 p.m. Dallas, Texas time, on the 90<sup>th</sup> day prior to the date of the 2014 annual meeting or the tenth day following the day on which public announcement of the date of the 2014 annual meeting is first made, whichever is later. Stockholders are advised to review our charter and bylaws, which contain additional requirements with respect to advance notice of stockholder proposals and director nominations, copies of which are available without charge upon request to our corporate Secretary at the address listed under "Questions" below.

#### **OTHER MATTERS**

Our Board of Directors knows of no other matters that have been submitted for consideration at this Annual Meeting. If any other matters properly come before our stockholders at this Annual Meeting, the persons named on the enclosed proxy card intend to vote the shares they represent in their discretion.

#### MULTIPLE STOCKHOLDERS SHARING ONE ADDRESS

In accordance with Rule 14a-3(e)(1) under the Exchange Act, one set of proxy materials will be delivered to two or more stockholders who share an address, unless the Company has received contrary instructions from one or more of the stockholders. The Company will deliver promptly upon written or oral request a separate copy of the proxy materials to a stockholder at a shared address to which a single copy of the Proxy Statement was delivered. Requests for additional copies of the proxy materials, and requests that in the future separate proxy materials be sent to stockholders who share an address, should be directed by writing to Investor Relations, Hilltop Holdings Inc., 200 Crescent Court, Suite 1330, Dallas, Texas 75201, or by calling (214) 855-2177. In addition, stockholders who share a single address but receive multiple copies of the proxy materials may request that in the future they receive a single copy by contacting the Company at the address and phone number set forth in the prior sentence.

## ANNUAL REPORT

A COPY OF OUR ANNUAL REPORT IS INCLUDED WITH THIS PROXY STATEMENT BUT SHALL NOT BE DEEMED TO BE SOLICITATION MATERIAL. A COPY OF THIS PROXY STATEMENT AND OUR ANNUAL REPORT ON FORM 10-K FOR THE FISCAL YEAR ENDED DECEMBER 31, 2012 ALSO IS AVAILABLE WITHOUT CHARGE FROM OUR COMPANY WEBSITE AT WWW.HILLTOP-HOLDINGS.COM OR UPON WRITTEN REQUEST TO: INVESTOR RELATIONS, HILLTOP HOLDINGS INC., 200 CRESCENT COURT, SUITE 1330, DALLAS, TEXAS 75201.

## QUESTIONS

If you have questions or need more information about the annual meeting, you may write to:

Corporate Secretary
Hilltop Holdings Inc.
200 Crescent Court, Suite 1330
Dallas, Texas 75201

You may also call us at (214) 855-2177. We also invite you to visit our website at www.hilltop-holdings.com.



200 Crescent Court, Suite 1330 Dallas, Texas 75201 Telephone: (214) 855-2177 Facsimile: (214) 855-2173

# UNITED STATES SECURITIES AND EXCHANGE COMMISSION

Washington, D.C. 20549

## **FORM 10-K**

☑ ANNUAL REPORT PURSUANT TO SECTION 1 OF 1934	3 OR 15(d) OF THE SECURITIES EXCHANGE ACT
For the fiscal year ende	ed: December 31, 2012
·	ON 13 OR 15(d) OF THE SECURITIES EXCHANGE
For the transition period fr Commission file r	
Hilltop Ho (Exact name of registrant a	
Maryland	84-1477939
(State or other jurisdiction of	(I.R.S. Employer
incorporation or organization)	Identification No.)
200 Crescent Court, Suite 1330 Dallas, TX	75201
(Address of principal executive offices)	<b>75201</b> (Zip Code)
	·
(214) 85 (Registrant's telephone nun	
Securities registered pursuant to Section 12(b) of the Act:	moor, morading area code)
Securities registered pursuant to Section 12(0) of the Act.	
Title of each class	Name of each exchange on which registered
Common Stock, par value \$0.01 per share	New York Stock Exchange
Securities registered pursuant to Section 12(g) of the Act: None	
Indicate by check mark if the registrant is a well-known seasoned issue	er, as defined in Rule 405 of the Securities Act. ☐ Yes ☒ No
Indicate by check mark if the registrant is not required to file reports pu	ursuant to Section 13 or Section 15(d) of the Act. ☐ Yes ☒ No
Indicate by check mark whether the registrant (1) has filed all reports reof 1934 during the preceding 12 months (or for such shorter period that the such filing requirements for the past 90 days. ⊠ Yes □ No	equired to be filed by Section 13 or 15(d) of the Securities Exchange Act registrant was required to file such reports), and (2) has been subject to
Indicate by check mark whether the registrant has submitted electronic File required to be submitted and posted pursuant to Rule 405 of Regulation such shorter period that the registrant was required to submit and post such	S-T (§232.405 of this chapter) during the preceding 12 months (or for
Indicate by check mark if disclosure of delinquent filers pursuant to Ite herein, and will not be contained, to the best of registrant's knowledge, in delinquent III of this Form 10-K or any amendment to this Form 10-K.	
Indicate by check mark whether the registrant is a large accelerated file company. See the definitions of "large accelerated filer," "accelerated filer" Large accelerated filer $\square$	er, an accelerated filer, a non-accelerated filer, or a smaller reporting and "smaller reporting company" in Rule 12b-2 of the Exchange Act.  Accelerated filer   Accelerated Filer
Non-accelerated filer ☐  (Do not check if a smaller reporting company)	Smaller reporting company □
Indicate by check mark whether the registrant is a shell company (as de	efined in Rule 12b-2 of the Act).   Yes  No
Aggregate market value of the voting and non-voting common equity h common stock was last sold on the New York Stock Exchange on June 30, 2 computation, all officers, directors and 10% stockholders are affiliates. The	2012, was approximately \$408 million. For the purposes of this

## **DOCUMENTS INCORPORATED BY REFERENCE**

The Registrant's definitive Proxy Statement pertaining to the 2013 Annual Meeting of Stockholders, filed or to be filed not later than 120 days after the end of the fiscal year pursuant to Regulation 14A, is incorporated herein by reference into Part III.

March 14, 2013 was 83,487,340.

## TABLE OF CONTENTS

## FORWARD-LOOKING STATEMENTS

PART I		
Item 1.	Business	2
Item 1A.	Risk Factors	30
Item 1B.	Unresolved Staff Comments	42
Item 2.	Properties	42
Item 3.	Legal Proceedings	43
Item 4.	Mine Safety Disclosures	43
PART II		
Item 5.	Market for Registrant's Common Equity, Related Stockholder Matters and Issuer Purchases of	43
•	Equity Securities	46
Item 6.		
Item 7.	Management's Discussion and Analysis of Financial Condition and Results of Operations	48
Item 7A.	Quantitative and Qualitative Disclosures About Market Risk	69
Item 8.	Financial Statements and Supplementary Data	71
Item 9.	Changes in and Disagreements With Accountants on Accounting and Financial Disclosure	71
Item 9A.	Controls and Procedures	71
Item 9B.	Other Information	72
PART III		
Item 10.	Directors, Executive Officers and Corporate Governance	72
Item 11.	Executive Compensation	72
Item 12.	Security Ownership of Certain Beneficial Owners and Management and Related Stockholder Matters	72
Item 13.	Certain Relationships and Related Transactions, and Director Independence	72
Item 14.	Principal Accounting Fees and Services	72
PART IV		
Item 15.	Exhibits, Financial Statement Schedules	73

## MARKET AND INDUSTRY DATA AND FORECASTS

Market and industry data and other statistical information and forecasts used throughout this Annual Report on Form 10-K (this "Annual Report") are based on independent industry publications, government publications and reports by market research firms or other published independent sources. We have not sought or obtained the approval or endorsement of the use of this third-party information. Some data also is based on our good faith estimates, which are derived from our review of internal surveys, as well as independent sources. Forecasts are particularly likely to be inaccurate, especially over long periods of time.

Unless the context otherwise indicates, all references in this Annual Report to the "Company," "Hilltop," "HTH," "we," "us," "our" or "ours" or similar words are to Hilltop Holdings Inc. and its direct and indirect wholly owned subsidiaries, references to "PlainsCapital" refer to PlainsCapital Corporation (a wholly owned subsidiary of Hilltop), references to the "Bank" refer to PlainsCapital Bank (a wholly owned subsidiary of PlainsCapital), references to "First Southwest" refer to First Southwest Holdings, LLC (a wholly owned subsidiary of the Bank) and its subsidiaries as a whole, references to "FSC" refer to First Southwest Company (a wholly owned subsidiary of First Southwest), references to "PrimeLending" refer to PrimeLending, a PlainsCapital Company (a wholly owned subsidiary of the Bank) and its subsidiaries as a whole and references to "NLASCO" refer to NLASCO, Inc. (a wholly owned subsidiary of Hilltop Holdings Inc.) and its subsidiaries as a whole. In addition, unless the context otherwise requires, references to "stockholders" are to the holders of our voting securities, which consist of our Common Stock, par value \$0.01 per share.

#### FORWARD-LOOKING STATEMENTS

This Annual Report and the documents incorporated by reference into this report include "forward-looking statements" within the meaning of Section 27A of the Securities Act of 1933, or the Securities Act, and Section 21E of the Securities Exchange Act of 1934, or the Exchange Act, as amended by the Private Securities Litigation Reform Act of 1995. All statements, other than statements of historical fact, included in this Annual Report that address results or developments that we expect or anticipate will or may occur in the future, where statements are preceded by, followed by or include the words "believes," "expects," "may," "would," "could," "should," "seeks," "approximately," "intends," "plans," "projects," "estimates" or "anticipates" or the negative of these words and phrases or similar words or phrases, including such things as our business strategy, our financial condition, our litigation, our efforts to make strategic acquisitions, our revenue, our liquidity and sources of funding, our capital expenditures, our products, market trends, operations and business, expectations concerning mortgage loan origination volume, expectations concerning the hiring of additional mortgage bankers, anticipated changes in our revenues or earnings, the effects of government regulation applicable to our operations, expectations concerning deposit insurance premiums, the appropriateness of our allowance for loan losses and provision for loan losses, and the collectability of margin loans are forward-looking statements.

These forward-looking statements are based on our beliefs, assumptions and expectations of our future performance taking into account all information currently available to us. These beliefs, assumptions and expectations are subject to risks and uncertainties and can change as a result of many possible events or factors, not all of which are known to us. If an event occurs, our business, business plan, financial condition, liquidity and results of operations may vary materially from those expressed in our forward-looking statements. Certain factors that could cause actual results to differ include, among others:

- (1) changes in the default rate of our loans and risks associated with concentration in real estate related loans:
- (2) changes in general economic, market and business conditions in areas or markets where we compete;
- (3) changes in the interest rate environment;
- (4) cost and availability of capital;
- (5) changes in state and federal laws, regulations or policies affecting one or more of our business segments, including changes in regulatory fees, deposit insurance premiums, capital requirements and the Dodd-Frank Wall Street Reform and Consumer Protection Act (the "Dodd-Frank Act");
- (6) our participation in governmental programs, including the Small Business Lending Fund ("SBLF");
- (7) severe catastrophic events in our geographic area;
- (8) failure of our insurance segment reinsurers to pay obligations under reinsurance contracts:
- (9) changes in key management;
- (10) approval of new, or changes in, accounting policies and practices;
- (11) our ability to use net operating loss carry forwards to reduce future tax payments;
- (12) competition for our banking, mortgage origination, financial advisory and insurance segments from other banks and financial institutions as well as insurance companies, mortgage bankers, investment banking and financial advisory firms, asset-based non-bank lenders and government agencies; and

(13) our ability to use excess cash in an effective manner.

For a more detailed discussion of these and other factors that may affect our business and that could cause the actual results to differ materially from those anticipated in these forward-looking statements, see Item 1A, "Risk Factors," and Item 7, "Management's Discussion and Analysis of Financial Condition and Results of Operations," herein. We caution that the foregoing list of factors is not exhaustive, and new factors may emerge, or changes to the foregoing factors may occur, that could impact our business. All subsequent written and oral forward-looking statements concerning our business attributable to us or any person acting on our behalf are expressly qualified in their entirety by the cautionary statements above. We do not undertake any obligation to update any forward-looking statement, whether written or oral, relating to the matters discussed in this Annual Report except to the extent required by federal securities laws.

#### **PART I**

#### Item 1. Business.

#### General Information

We are a holding company that has endeavored, and continues to endeavor, to make acquisitions or effect business combinations. In connection with this strategy, on May 8, 2012 we entered into a definitive agreement and plan of merger with PlainsCapital Corporation, or the Merger Agreement, pursuant to which we acquired PlainsCapital Corporation on November 30, 2012, or the Merger. Concurrent with the consummation of the Merger, we became a financial holding company registered under the Bank Holding Company Act of 1956 (as amended, the "Bank Holding Company Act"), as amended by the Gramm-Leach-Bliley Act of 1999 (the "Gramm-Leach-Bliley Act").

Prior to the consummation of the Merger with PlainsCapital Corporation, our primary operations were to provide fire and homeowners insurance to low value dwellings and manufactured homes primarily in Texas and other areas of the south, southeastern and southwestern United States through our wholly owned property and casualty insurance holding company, NLASCO, Inc., or NLASCO operates through its wholly owned subsidiaries, National Lloyds Insurance Company ("NLIC") and American Summit Insurance Company ("ASIC").

Following the Merger on November 30, 2012, our primary line of business is our wholly owned bank subsidiary, PlainsCapital Bank (the "Bank"). The Bank provides business and consumer banking services from offices located throughout central, north and west Texas. The Bank's subsidiaries have specialized areas of expertise that allow us to provide an array of financial products and services such as mortgage origination and financial advisory services.

Our common stock is listed on the New York Stock Exchange, or NYSE, under the symbol "HTH."

Our principal office is located at 200 Crescent Court, Suite 1330, Dallas, Texas 75201, and our telephone number at that location is (214) 855-2177. Our internet address is www.hilltop-holdings.com.

## **Company Background**

We were formed in 1998 under the name "Affordable Residential Communities Inc." as a Maryland corporation that elected to be taxed as a real estate investment trust, or REIT. Until July 2007, we primarily engaged in the acquisition, renovation, repositioning and operation of all-age manufactured home communities, the retail sale and financing of manufactured homes, the rental of manufactured homes and other related businesses, including acting as agent in the sale of homeowners' insurance and related products, to residents and prospective residents of those communities. Our primary operations previously were conducted through an operating partnership, in which we owned a general partnership interest.

On February 18, 2004, we completed our initial public offering. Through the year ended December 31, 2005, we operated as a fully integrated, self-administered and self-managed equity REIT for U.S. federal income tax purposes. In 2006, we revoked our election as a REIT for U.S. federal income tax purposes.

In January 2007, we acquired NLASCO. NLASCO was incorporated in Delaware in 2000, but its origins trace back to 1948 through one of its subsidiaries, NLIC.

On July 31, 2007, we sold substantially all of the operating assets used in our manufactured home communities business and our retail sales and financing business to American Residential Communities LLC. In conjunction with this transaction, we transferred to the buyer the rights to the "Affordable Residential Communities" name, changed our name to Hilltop Holdings Inc., and moved our headquarters to Dallas, Texas.

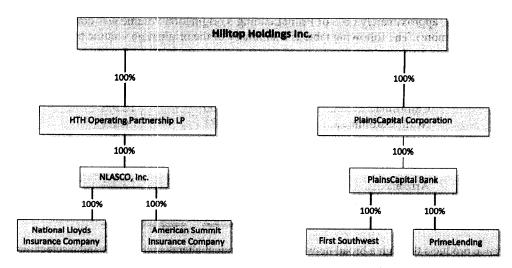
On November 30, 2012, we acquired PlainsCapital Corporation through a plan of merger, whereby PlainsCapital Corporation became our wholly owned subsidiary.

We intend to make acquisitions with certain of the remaining proceeds from the American Residential Communities transaction and, if necessary or appropriate, from additional equity or debt financing sources.

Following the completion of the sale of our manufactured home communities businesses, our operations through November 30, 2012 consisted solely of those of NLASCO and its subsidiaries. Given the significant recent acquisition of PlainsCapital, the remainder of our discussion includes details concerning the banking, mortgage origination and financial advisory operations of PlainsCapital and its subsidiaries, as well as the property and casualty insurance operations of NLASCO and its subsidiaries.

## **Organizational Structure**

Our organizational structure is comprised of two primary operating business units, NLASCO, Inc. (insurance) and PlainsCapital Corporation (financial services and products). Within the PlainsCapital unit are three primary wholly owned subsidiaries: PlainsCapital Bank, PrimeLending and First Southwest. Under U.S. GAAP, our business units are comprised of four reportable business segments: banking, mortgage origination, insurance and financial advisory. Prior to the Merger with PlainsCapital, Hilltop operated as a single segment through its insurance subsidiary, NLASCO, given the integrated monitoring, control and management of its fire and homeowners insurance business lines. The following provides additional details regarding our updated organizational structure at December 31, 2012.



## Geographic Dispersion of our Businesses

At December 31, 2012, we had \$4.7 billion in deposits. The following table summarizes the geographic dispersion of our deposit portfolio at December 31, 2012 (dollars in thousands).

	West Texas (1) DF		DFW (2) Central/South (3)		Other (4)		Total		
Demand deposits	\$	160,158	\$	103,241	\$	53,999	\$	81,277	\$ 398,675
NOW accounts		57,127		41,162		7,948		325	106,562
Money market deposit accounts		804,240		1,181,915		370,547		407	2,357,109
Brokered money market deposit						ŕ			, ,
accounts		_		_				263,193	263,193
Other savings deposits		46,455		52,949		80,635		328	180,367
Time deposits		398,908		689,480		84,251		2,793	1,175,432
Brokered time deposits				· —		´ —		219,123	219,123
Total deposits		1,466,888		2,068,747		597,380		567,446	4,700,461
Percentage of total deposits		31.2%		44.0%		12.7%		12.1%	100.0%

At December 31, 2012, we had \$3.2 billion in loans held for investment. The following table summarizes the geographic dispersion of our loan portfolio at December 31, 2012 (dollars in thousands).

	We	st Texas (1)	exas (1) DFW (2)		Central/South (3)		Other (4)		Total	
Commercial and industrial	\$	319,234	\$	729,492	\$	308,686	\$	302,881	\$ 1,660,293	
Real estate		215,553		609,596		359,088		_	1,184,237	
Construction and land development		23,558		156,379		100,537		<u>-</u>	280,474	
Consumer		11,886		10,906		4,600		_	27,392	
Total loans		570,231		1,506,373		772,911		302,881	3,152,396	
Percentage of total loans		18.1%		47.8%	•	24.5%	ó	9.6%	100.0%	

<sup>(1) &</sup>quot;West Texas" consists of loans originated from Lubbock, Texas.

For the month of December 2012, approximately 60% of PrimeLending's origination volume was concentrated in seven states (no other state had volume of 4% or more). The following table is a summary of the origination volume by state (in thousands).

	Volume	% of Total
Texas	\$ 275,739	21.4%
California	217,100	16.9%
North Carolina	78,881	6.1%
Virginia	56,387	4.4%
Maryland	55,870	4.3%
Tennessee	53,783	4.2%
Arizona	47,507	3.7%
All other states	501,688	39.0%
i .	\$ 1,286,955	100.0%

We distribute our insurance products through a broad network of independent agents in 27 states and a select number of managing general agents, referred to as MGAs. The following table sets forth our total gross written premiums by state for the periods shown (in thousands).

	Year Ended December 31,								
		2012	% of Total		2011	% of Total		2010	% of Total
Texas	\$	118,361	69.5%	\$	117,046	73.0%	\$	107,992	74.8%
Oklahoma	•	15,398	9.0%	·	10,804	6.7%		6,777	4.7%
Arizona		13,914	8.2%		12,376	7.7%		11,268	7.8%
Tennessee		10,527	6.2%		9,489	5.9%		8,562	5.9%
Georgia		5,454	3.2%		4,380	2.7%		3,297	2.3%
Louisiana		3,081	1.8%		2,973	1.9%		3,022	2.1%
Missouri		1,244	0.7%		1,170	0.7%		1,230	0.9%
Nevada		991	0.6%		1,015	0.6%		1,015	0.7%
All other states		1,231	0.7%		1,188	0.7%	_	1,205	0.8%
Total	\$	170,201	100.0%	\$	160,441	100.0%	\$	144,368	100.0%

<sup>(1) &</sup>quot;West Texas" consists of deposits originated in Lubbock, Texas.

<sup>(2) &</sup>quot;DFW" primarily consists of deposits originated in the Dallas/Fort Worth, Texas metroplex area.

<sup>(3) &</sup>quot;Central/South" primarily consists of deposits originated in Austin, Texas and San Antonio, Texas.

<sup>(4) &</sup>quot;Other" consists of deposits that are not managed on a regional basis.

<sup>(2) &</sup>quot;DFW" primarily consists of loans originated in the Dallas/Fort Worth, Texas metroplex area.

<sup>(3) &</sup>quot;Central/South" primarily consists of loans originated from Austin, Texas and San Antonio, Texas.

<sup>(4) &</sup>quot;Other" consists of margin loans held by FSC and lease financing.

FSC, a diversified investment banking firm and a registered broker-dealer, competes for business nation-wide. Over 70% of its public finance financial advisory revenues are from entities located in Texas.

## **Business Segments**

We operate in four business segments: banking, mortgage origination, insurance and financial advisory. For more financial information about each of these business segments, see Item 7, "Management's Discussion and Analysis of Financial Condition and Results of Operations," herein. See also Note 27 in the notes to our consolidated financial statements included under Item 8, "Financial Statements and Supplementary Data."

## Banking

The operations of the Bank comprise our banking segment. At December 31, 2012, our banking segment had \$6.2 billion in assets and total deposits of \$4.7 billion. The primary sources of our deposits are residents and businesses located in the Texas markets we serve.

Business Banking. Our business banking customers primarily consist of agribusiness, energy, health care, institutions of higher education, real estate (including construction and land development) and wholesale/retail trade companies. We provide these customers with extensive banking services, such as Internet banking, business check cards and other add-on services as determined on a customer-by-customer basis. Our treasury management services, which are designed to reduce the time, burden and expense of collecting, transferring, disbursing and reporting cash, are also available to our business customers. We offer these business customers lines of credit, equipment loans and leases, letters of credit, agricultural loans, commercial real estate loans and other loan products.

The table below sets forth a distribution of the banking segment's business loans, by type, and all other loans at December 31, 2012 (dollars in thousands). The commercial and industrial loans category includes a \$1.6 billion warehouse line of credit extended to PrimeLending, of which \$1.3 billion was drawn at December 31, 2012. Amounts advanced against the warehouse line are included in the table below, but are eliminated from the consolidated balance sheet.

	Amount	% of Total Loans
Loans:	- · · · · · · · · · · · · · · · · · · ·	
Commercial and industrial	\$ 2,649,158	64.0%
Real estate	1,184,885	28.5%
Construction and land development	280,474	6.8%
Total business loans	 4,114,517	99.3%
All other loans	27,392	0.7%
Total loans	\$ 4,141,909	100.0%

Commercial and industrial loans are primarily made within our market areas in Texas and are underwritten on the basis of the borrower's ability to service the debt from income. In general, commercial and industrial loans involve more credit risk than residential and commercial mortgage loans and, therefore, usually yield a higher return. The increased risk in commercial and industrial loans results primarily from the type of collateral securing these loans, which typically includes commercial real estate, accounts receivable, equipment and inventory. Additionally, increased risk arises from the expectation that commercial and industrial loans generally will be serviced principally from the operations of the business, and those operations may not be successful. Historical trends have shown these types of loans to have higher delinquencies than mortgage loans. As a result of the additional risk and complexity associated with commercial and industrial loans, such loans require more thorough underwriting and servicing than loans to individuals. To manage these risks, our policy is to attempt to secure commercial and industrial loans with both the assets of the borrowing business and other additional collateral and guarantees that may be available. In addition, depending on the size of the credit, we actively monitor certain fiscal measures of the borrower, including cash flow, collateral value and other appropriate credit factors. We also have processes in place to analyze and evaluate on a regular basis our exposure to industries, products, market changes and economic trends.

The Bank also offers term financing on commercial real estate properties that include retail, office, multi-family, industrial, warehouse and non-owner occupied single family residences. Commercial mortgage lending can involve high principal loan amounts, and the repayment of these loans is dependent, in large part, on a borrower's on-going business operations or on income generated from the properties that are leased to third parties. As a general practice, the Bank requires its commercial mortgage loans to be secured with first lien positions on the underlying property, to generate adequate equity margins, to be serviced by businesses operated by an established management team, and to be guaranteed by the principals of the borrower. The Bank seeks lending opportunities where cash flow from the collateral provides adequate debt service coverage and/or the guarantor's net worth is comprised of assets other than the project being financed.

The Bank offers construction financing for (i) commercial, retail, office, industrial, warehouse and multi-family developments, (ii) residential developments and (iii) single family residential properties. Loans to finance these transactions are generally secured by first liens on the underlying real property. We generally require that the subject property of a construction loan for commercial real estate be pre-leased. The Bank conducts periodic completion inspections, either directly or through an agent, prior to approval of periodic draws on these loans. Construction loans involve additional risks because loan funds are advanced upon the security of a project under construction, and the project is of uncertain value prior to its completion. Because of uncertainties inherent in estimating construction costs, the market value of the completed project and the effects of governmental regulation on real property, it can be difficult to accurately evaluate the total funds required to complete a project and the related loan-to-value ratio. As a result of these uncertainties, construction lending often involves the disbursement of substantial funds with repayment dependent, in part, on the success of the ultimate project rather than the ability of a borrower or guarantor to repay the loan. If the Bank is forced to foreclose on a project prior to completion, it may not be able to recover the entire unpaid portion of the loan. Additionally, it may be required to fund additional amounts to complete a project and may have to hold the property for an indeterminate period of time.

In addition to the real estate lending activities described above, a portion of the Bank's real estate portfolio consists of single family residential mortgage loans typically collateralized by owner occupied properties located in its market areas. These residential mortgage loans are generally secured by a first lien on the underlying property and have maturities of five years or less. Longer term mortgage financing is provided for certain customers within the Bank's private banking group. At December 31, 2012, the Bank had \$199.1 million in one-to-four family residential loans, which represented 4.80% of its total loans held for investment.

Personal Banking. We offer a broad range of personal banking products and services for individuals. Similar to our business banking operations, we also provide our personal banking customers with a variety of add-on features such as check cards, safe deposit boxes, Internet banking, bill pay, overdraft privilege services, gift cards and access to automated teller machine (ATM) facilities throughout the United States. We offer a variety of deposit accounts to our personal banking customers including savings, checking, interest-bearing checking, money market and certificates of deposit.

We loan to individuals for personal, family and household purposes, including lines of credit, home improvement loans, home equity loans, credit cards and loans for purchasing and carrying securities. At December 31, 2012, we had \$27.4 million of loans for these purposes, which are shown in the previous table as "All other loans."

Wealth and Investment Management. Our private banking team personally assists high net worth individuals and their families with their banking needs, including depository, credit, asset management, and trust and estate services. We offer trust and asset management services in order to assist these customers in managing, and ultimately transferring, their wealth. Our wealth management services provide personal trust, investment management and employee benefit plan administration services, including estate planning, management and administration, investment portfolio management, employee benefit accounts and individual retirement accounts.

## Mortgage Origination

Our mortgage origination segment operates through a wholly owned subsidiary of the Bank, PrimeLending. Founded in 1986, PrimeLending is a residential mortgage banker licensed to originate and close loans in all 50 states and the District of Columbia. At December 31, 2012, it operated from 280 locations in 42 states, originating approximately 21% of its mortgages from its Texas locations and approximately 17% of its mortgages from locations in California. The mortgage lending business is subject to seasonality, as we typically experience increased loan origination volume from purchases of homes during the spring and summer, when more people tend to move and buy or sell homes, and the overall demand for mortgage loans is driven largely by the applicable interest rates at any given time.

PrimeLending handles loan processing, underwriting and closings in-house. Mortgage loans originated by PrimeLending are funded through a warehouse line of credit maintained with the Bank. PrimeLending sells substantially all mortgage loans it originates to various investors in the secondary market, servicing released, although PrimeLending may retain servicing under certain conditions. As these mortgage loans are sold in the secondary market, PrimeLending pays down its warehouse line of credit with the Bank. Loans sold are subject to certain standard indemnification provisions with investors, including the repurchase of loans sold and the repayment of sales proceeds to investors under certain conditions.

Our mortgage lending underwriting strategy, driven in large measure by secondary market investor standards, seeks to originate substantially only conforming loans. Our underwriting practices include:

- granting loans on a sound and collectible basis;
- obtaining a balance between maximum yield and minimum risk;
- ensuring that primary and secondary sources of repayment are adequate in relation to the amount of the loan; and

ensuring that each loan is properly documented and, if appropriate, adequately insured.

In addition to its branch office network, PrimeLending, through PrimeLending Ventures, LLC, establishes "affiliated business arrangements" to originate residential mortgages for customers of referring business partners and for other customers not associated with business partners. At December 31, 2012, PrimeLending Ventures, LLC had two active affiliated business arrangements.

Since its inception in 1986, PrimeLending has grown from originating approximately \$80 million in mortgage loans annually with a staff of 20 individuals to originating \$13.7 billion in loans in 2012 with approximately 2,650 employees. PrimeLending offers a variety of loan products catering to the specific needs of borrowers seeking purchase or refinancing options, including 30-year and 15-year fixed rate conventional mortgages, adjustable rate mortgages, jumbo loans, and Federal Housing Administration (FHA) and Veteran Affairs (VA) loans. Mortgage loans originated by PrimeLending are secured by a first lien on the underlying property. PrimeLending does not currently originate subprime loans (which we define to be loans to borrowers having a Fair Isaac Corporation (FICO) score lower than 620 or that do not comply with applicable agency or investor-specific underwriting guidelines).

#### 'Insurance

The operations of NLASCO comprise our insurance segment. NLASCO specializes in providing fire and limited homeowners insurance for low value dwellings and manufactured homes primarily in Texas and other areas of the south, southeastern and southwestern United States. NLASCO's product line also includes enhanced homeowners products offering higher coverage limits with distribution restricted to select agents. NLASCO targets underserved markets through a broad network of independent agents in 27 states and a select number of MGAs, which require underwriting expertise that many larger carriers have been unwilling to develop given the relatively small volume of premiums produced by local agents.

Ratings. Many insurance buyers, agents and brokers use the ratings assigned by A.M. Best and other rating agencies to assist them in assessing the financial strength and overall quality of the companies from which they purchase insurance. The ratings for NLIC and ASIC of "A" (Excellent) were affirmed by A.M. Best in April 2012. An "A" rating is the third highest of 16 rating categories used by A.M. Best. In evaluating a company's financial and operating performance, A.M. Best reviews a company's profitability, leverage and liquidity, as well as its book of business, the adequacy and soundness of its reinsurance, the quality and estimated market value of its assets, the adequacy of its liabilities for losses and loss adjustment expenses ("LAE"), the adequacy of its surplus, its capital structure, the experience and competence of its management and its market presence. This rating assignment is subject to the ability to meet A.M. Best's expectations as to performance and capitalization on an ongoing basis, and is subject to revocation or revision at any time at the sole discretion of A.M. Best. NLASCO cannot ensure that NLIC and ASIC will maintain their present ratings.

*Product Lines.* NLASCO's business is conducted in two product lines: personal lines and commercial lines. The personal lines include homeowners, dwelling fire, manufactured home, flood and vacant policies. The commercial lines include commercial, builders risk, builders risk renovation, sports liability and inland marine policies.

The NLASCO companies specialize in writing fire and homeowners insurance coverage for low value dwellings and manufactured homes. The vast majority of NLASCO's property coverage is written on policies that provide actual cash value payments, as opposed to replacement cost. Under actual cash value policies, the insured is entitled to receive only the cost of replacing or repairing damaged or destroyed property with comparable new property, less depreciation. In 2010, NLASCO expanded its homeowners insurance products to include replacement cost coverage, which also includes limited water coverage. These new products are being marketed and sold primarily in Texas. The development and implementation of these new products contributed to the premium growth at NLASCO in 2011 and 2012.

Underwriting and Pricing. NLASCO applies its regional expertise, underwriting discipline and a risk-adjusted, return-on-equity-based approach to capital allocation to primarily offer short-tail insurance products in its target markets. NLASCO's underwriting process involves securing an adequate level of underwriting information from its independent agents, identifying and evaluating risk exposures and then pricing the risks it chooses to accept. Management reviews pricing on an ongoing basis to monitor any emerging issues on a specific coverage or geographic territory.

Catastrophe Exposure. NLASCO maintains a comprehensive risk management strategy, which includes actively monitoring its catastrophe prone territories by zip code to ensure a diversified book of risks. NLASCO utilizes software and risk support from its reinsurance brokers to analyze its portfolio and catastrophe exposure. Biannually, NLASCO has its entire portfolio analyzed by its reinsurance broker who utilizes hurricane models to predict risk.

Reinsurance. NLASCO purchases reinsurance to reduce its exposure to liability on individual risks and claims and to protect against catastrophe losses. NLASCO's management believes that less volatile, yet reasonable returns are in the long-term interest of NLASCO.

Reinsurance involves an insurance company transferring, or ceding, a portion of its risk to another insurer, the reinsurer assumes the exposure in return for a portion of the premium. The ceding of risk to a reinsurer does not legally discharge the primary insurer from its liability for the full amount of the policies on which it obtains reinsurance. Accordingly, the primary insurer remains liable for the entire loss if the reinsurer fails to meet its obligations under the reinsurance agreement, and as a result, the primary insurer is exposed to the risk of non-payment by its reinsurers. In formulating its reinsurance programs, NLASCO believes that it is selective in its choice of reinsurers and considers numerous factors, the most important of which are the financial stability of the reinsurer, its history of responding to claims and its overall reputation.

NLASCO purchases catastrophe excess of loss reinsurance to a limit that exceeds the Hurricane 250-year return time as modeled by RMS Risk Link v.11.0 and exceeds the Hurricane 500-year return time as modeled by AIR Classic v.14.0.

Liabilities for Unpaid Losses and Loss Adjustment Expenses. NLASCO's liabilities for losses and loss adjustment expenses include liabilities for reported losses, liabilities for incurred but not reported, or IBNR, losses and liabilities for LAE, less a reduction for reinsurance recoverables related to those liabilities. The amount of liabilities for reported claims is based primarily on a claim-by-claim evaluation of coverage, liability, injury severity or scope of property damage, and any other information considered relevant to estimating exposure presented by the claim. The amounts of liabilities for IBNR losses and LAE are estimated on the basis of historical trends, adjusted for changes in loss costs, underwriting standards, policy provisions, product mix and other factors. Estimating the liability for unpaid losses and LAE is inherently judgmental and is influenced by factors that are subject to significant variation. Liabilities for LAE are intended to cover the ultimate cost of settling claims, including investigation and defense of lawsuits resulting from such claims. Based upon the contractual terms of the reinsurance agreements, reinsurance recoverables offset, in part, NLASCO's gross liabilities.

Significant periods of time can elapse between the occurrence of an insured loss, the reporting of the loss to the insurer and the insurer's payment of that loss. NLASCO's liabilities for unpaid losses represent the best estimate at a given point in time of what it expects to pay claimants, based on facts, circumstances and historical trends then known. During the loss settlement period, additional facts regarding individual claims may become known and, consequently, it often becomes necessary to refine and adjust the estimates of liability.

The following tables set forth the annual calendar year-end reserves of NLIC and ASIC since 2003 and the subsequent development of these reserves through December 31, 2012. These tables present accident or policy year development data. The first line of the table shows, for the years indicated, net liability, including IBNR, as originally estimated. The next section of the table sets forth the restimates in later years of incurred losses, including payments, for the years indicated. The changes in the original estimate are caused by a combination of factors, including: (1) claims being settled for amounts different than originally estimated; (2) the net liability being increased or decreased for claims remaining open as more information becomes known about those individual claims; and (3) more or fewer claims being reported after December 31, 2003 than had occurred prior to that date. The bottom section of the table shows, by year, the cumulative amounts of net losses and LAE paid as of the end of each succeeding year.

The "net cumulative redundancy (deficiency)" represents, as of December 31, 2012, the difference between the latest re-estimated net liability and the net liability as originally estimated for losses and LAE retained by us. A redundancy means the original estimate was higher than the current estimate; and a deficiency means that the original estimate was lower than the current estimate. The following tables are presented net of reinsurance recoverable.

## National Lloyds Insurance Company Analysis of Loss Reserve Development (in thousands)

		Year Ended December 31,									
0 1 1 1 5 4	2003	2004	2005	2006	2007	2008	2009	2010	2011	2012	
Original Reserve*	\$ 35,061	\$ 33,951	\$ 41,282	\$ 47,684	\$ 44,613	\$ 65,592	\$ 60,392	\$ 55,482	\$ 81,589	87,943	
1 year later	32,887	28,106	36,332	43,640	44,064	61.061	62.227	54.007	02.065		
2 years later	32,559	27,593	40,391			64,864	62,337	54,987	82,065		
3 years later	31,614	-		43,465	44,134	65,070	62,014	54,672			
4 years later		25,747	41,231	43,394	43,950	64,702	61,759				
	31,030	25,712	39,735	43,387	43,788	64,569					
5 years later	31,088	25,579	39,699	43,366	43,649						
6 years later	31,072	25,582	39,675	43,365							
7 years later	31,066	25,568	39,674								
8 years later	31,054	25,566									
9 years later	31,048										
Net cumulative redundancy (deficiency)  Cumulative amount of net liability paid as of:	4,013	8,385	1,608	4,319	964	1,023	(1,367)	810	(476)		
1 year later	30,867 30,818 30,875 30,989 31,026 31,030 31,029 31,051 31,048	24,747 25,149 25,388 25,462 25,521 25,538 25,564 25,565	32,871 34,625 36,157 39,533 39,646 37,674 39,674	42,301 42,668 43,140 43,361 43,365 43,365	42,478 43,245 43,495 43,563 43,648	63,761 64,203 64,391 64,477	59,977 60,517 61,081	53,387 53,872	79,853		

<sup>\*</sup> Including amounts paid in respective year.

### American Summit Insurance Company Analysis of Loss Reserve Development (in thousands)

		Year Ended December 31,																		
	_	2003		2004		2005		2006		2007	_	2008	_	2009		2010		2011	_	2012
Original Reserve*	\$	6,235	\$	8,297	\$	11,041	\$	13,003	\$	9,351	\$	12,769	\$	9,773	\$	12,486	5	14,829	\$	13,547
1 year later		5,322		7,388		9,932		13,014		9,154		12,009		9,423		13,153		14,126		
2 years later		5,512		6,999		9,918		12,998		9,335		11,943		9,088		12,974				
3 years later		5,563		6,859		9,918		13,435		9,235		11,880		9,023						
4 years later		5,401		6,772		9,797		13,216		9,200		12,048								
5 years later		5,396		6,714		9,820		13,195		9,197										
6 years later		5,394		6,787		9,815		13,188												
7 years later		5,396		6,743		9,812														
8 years later		5,417		6,730								. 4		•						
9 years later		5,417																		
Net cumulative redundancy (deficiency)		818		1,567		1,229		(185	)	154		721		750		(488)		703		
Cumulative amount of net liability paid as of:																				
1 10+0#		4,987	,	6,566		9,341		12,429		8,732		11,560		8,800	)	12,390		13,511		
1 year later 2 years later		5,612		6,610		9,578		12,639		9,095		11,637		8,803		12,632				
3 years later		5,756		6,682		9,679		13,326		9,193		11,726		8,917		Í				
4 years later		5,393		6,699		9,740		13,161		9,196		12,040		•						
5 years later		5,393		6,714		9,813		13,188		9,196										
6 years later		5,394		6,720		9,813		13,188		,,										
		5,394		6,723		9,812		,												
7 years later 8 years later		5,417		6,730		,,012	-													
9 years later		5,417		0,750																

<sup>\*</sup> Including amounts paid in respective year.

Please refer to Note 25 in the notes to consolidated financial statements for a reconciliation of the reserves presented in the tables above to the reserves for losses and loss adjustment expenses set forth in the consolidated balance sheets at December 31, 2012 and 2011.

Current loss reserve development has been favorable with the exception of accident year 2009. In the accident years 2007 and 2008, the developed reserves as of December 31, 2012 were \$1.1 million and \$1.8 million, respectively, less than the initial carried reserve for each year. During accident year 2009, however, loss development was unfavorable by \$0.6 million due to unfavorable development at NLIC of \$1.4 million. The unfavorable development at NLIC in accident year 2009 was due to adverse development on our homeowners product of \$0.6 million. During accident year 2010, the loss development was favorable by \$0.3 million due to favorable development at NLIC of \$0.8 million, offset by unfavorable development at ASIC of \$0.5 million. The unfavorable development of \$0.2 million during accident year 2011 was due to favorable development of \$0.7 million at ASIC, offset by unfavorable development of \$0.2 million at NLIC. For the accident years 2003 through 2007, the reserves were \$22.9 million favorable. Starting in 2002, IBNR loss reserves were strengthened, contributing to the favorable development in accident years 2003, 2004 and 2005. This strengthening of reserves was due to increases in direct premium written and increased net premium written from reductions in quota share reinsurance, a form of pro rata insurance.

The following table is a reconciliation of the gross liability to net liability for losses and loss adjustment expenses (in thousands).

	December 31, *											
	<del></del>	2007		2008		2009		2010		2011		2012
Gross unpaid losses	\$	18,091 (2,692)	\$	34,023 (14,613)	\$ —	33,780 (21,102)	\$	58,882 (43,773)	\$	44,835 (25,083)	\$	34,012 (10,385)
Net unpaid losses	\$	15,399	\$	19,410	\$	12,678	\$	15,109	\$	19,752	\$	23,627

<sup>\*</sup> Information is not presented for the periods ended prior to January 31, 2007, as that is the date Hilltop Holdings Inc. acquired the insurance operations.

### Financial Advisory

Our financial advisory segment operates through First Southwest. FSC, a wholly owned subsidiary of First Southwest, is a diversified investment banking firm and a registered broker-dealer with the Securities and Exchange Commission (the "SEC") and the Financial Industry Regulatory Authority ("FINRA"). First Southwest's primary focus is on providing public finance services.

At December 31, 2012, First Southwest employed approximately 400 people and maintained 26 locations nationwide, nine of which are in Texas. At December 31, 2012, First Southwest maintained \$114.4 million in equity capital and had more than 1,600 public sector clients. At December 31, 2012, it had consolidated assets of \$592.0 million.

First Southwest has five primary lines of business: (i) public finance, (ii) capital markets, (iii) correspondent clearing services, (iv) asset management and (v) corporate finance.

Public Finance. First Southwest's public finance group represents its largest department. This group advises cities, counties, school districts, utility districts, tax increment zones, special districts, state agencies and other governmental entities nationwide. In addition, the group provides specialized advisory and investment banking services for airports, convention centers, healthcare institutions, institutions of higher education, housing, industrial development agencies, toll road authorities, and public power and utility providers.

Capital Markets. Through its capital markets group, First Southwest trades fixed income securities to support sales and other customer activities, underwrites tax-exempt and taxable fixed income securities and trades equities on an agency basis on behalf of its retail and institutional clients. In addition, First Southwest provides asset and liability management advisory services to community banks.

Correspondent Clearing Services. The correspondent clearing services group offers omnibus and fully disclosed clearing services to FINRA member firms for trade executing, clearing and back office services. Services are provided to approximately 75 correspondent firms.

Asset Management. First Southwest Asset Management is an investment advisor registered under the Investment Advisors Act of 1940 providing state and local governments with advice and assistance with respect to arbitrage rebate compliance, portfolio management and local government investment pool administration. In the area of arbitrage rebate, First Southwest Asset Management advises municipalities with respect to the emerging regulations relating to arbitrage rebates. Further, First Southwest Asset Management assists governmental entities with the complexities of investing public funds in the fixed income markets. As an investment adviser registered with the SEC, First Southwest Asset Management promotes cash management-based investment strategies that seek to adhere to the standards imposed by the fiduciary responsibilities of investment officers of public funds. At December 31, 2012, First Southwest Asset Management served as administrator for local government investment pools totaling \$8.3 billion, investment manager of \$6.2 billion in short-term fixed income portfolios of municipal governments and investment advisor for \$6.2 billion invested by municipal governments.

Corporate Finance. First Southwest's corporate finance group provides focused and tailored investment banking services to institutions and corporations. These services include capital raising, advisory services and corporate restructuring.

#### Competition

We face significant competition with respect to the business segments in which we operate and the geographic markets we serve. Our lending and mortgage origination competitors include commercial banks, savings banks, savings and loan associations, credit unions, finance companies, pension trusts, mutual funds, insurance companies, mortgage bankers and brokers, brokerage and investment banking firms, asset-based non-bank lenders, government agencies and certain other non-financial institutions. Competition for deposits and in providing lending and mortgage origination products and services to businesses in our market area is intense and pricing is important. Other factors encountered in competing for savings deposits are convenient office locations, interest rates and fee structures of products offered. Direct competition for savings deposits also comes from other commercial bank and thrift institutions, money market mutual funds and corporate and government securities that may offer more attractive rates than insured depository institutions are willing to pay. Competition for loans includes such additional factors as interest rate, loan origination fees and the range of services offered by the provider. We seek to distinguish ourselves from our competitors through our commitment to personalized customer service and responsiveness to customer needs while providing a range of competitive loan and deposit products and other services.

Our insurance business competes with a large number of other companies in its selected lines of business, including major U.S. and non-U.S. insurers, regional companies, mutual companies, specialty insurance companies, underwriting agencies and diversified financial services companies. The personal lines market in Texas is dominated by a few large carriers and their subsidiaries and affiliates. We seek to distinguish ourselves from our competitors by targeting underserved market segments that provide us with the best opportunity to obtain favorable policy terms, conditions and pricing.

We also face significant competition for financial advisory services on a number of factors such as price, perceived expertise, range of services, and local presence. Our financial advisory business competes directly with numerous other financial advisory and investment banking firms, broker-dealers and banks, including large national and major regional firms and smaller niche companies, some of whom are not broker-dealers and, therefore, are not subject to the broker-dealer regulatory framework. Many of our competitors have substantially greater financial resources, lending limits and larger branch networks than we do, and offer a broader range of products and services. Our financial advisory business competes on the basis of a number of factors, including the quality of advice and service, innovation, reputation and price.

### **Employees**

At December 31, 2012, we employed approximately 3,950 persons, substantially all of which are full-time. None of our employees are represented by any collective bargaining unit or a party to any collective bargaining agreement.

## Government Supervision and Regulation

#### General

We are subject to extensive regulation under federal and state laws. The regulatory framework is intended primarily for the protection of customers and clients of our financial advisory services, depositors, borrowers, the insurance funds of the FDIC and SIPC and the banking system as a whole, and not for the protection of our stockholders or creditors. In many cases, the applicable regulatory authorities have broad enforcement power over bank holding companies, banks and their subsidiaries, including the power to impose substantial fines and other penalties for violations of laws and regulations. The following discussion describes the material elements of the regulatory framework that applies to us and our subsidiaries. References in this Annual Report to applicable statutes and regulations are brief summaries thereof, do not purport to be complete, and are qualified in their entirety by reference to such statutes and regulations.

Recent Regulatory Developments. New regulations and statutes are regularly proposed and/or adopted that contain wide-ranging proposals for altering the structures, regulations and competitive relationships of financial institutions operating and doing business in the United States. Certain of these recent proposals and changes are described below.

On July 21, 2010, President Obama signed into law the Dodd-Frank Act. The Dodd-Frank Act aims to restore responsibility and accountability to the financial system by significantly altering the regulation of financial institutions and the financial services industry. Most of the provisions contained in the Dodd-Frank Act have delayed effective dates. Full implementation of the Dodd-Frank Act will require many new rules to be issued by federal regulatory agencies over the next several years, which will profoundly affect how financial institutions will be regulated in the future. The ultimate effect of the Dodd-Frank Act and its implementing regulations on the financial services industry in general, and on us in particular, is uncertain at this time.

#### The Dodd-Frank Act, among other things:

- Established the Consumer Financial Protection Bureau (the "CFPB"), an independent organization within the Federal
  Reserve which has the authority to promulgate consumer protection regulations applicable to all entities offering consumer
  financial products or services, including banks and mortgage originators. The CFPB has broad rule-making authority for a
  wide range of consumer protection laws, including the authority to prohibit "unfair, deceptive or abusive" acts and practices.
- Established the Financial Stability Oversight Council, tasked with the authority to identify and monitor institutions and systems which pose a systemic risk to the financial system, and to impose standards regarding capital, leverage, liquidity, risk management, and other requirements for financial firms.
- Changed the base for FDIC insurance assessments.
- Increased the minimum reserve ratio for the Deposit Insurance Fund from 1.15% to 1.35% (the FDIC subsequently increased it by regulation to 2.00%).
- Permanently increased the deposit insurance coverage amount from \$100,000 to \$250,000.
- Directed the Federal Reserve to establish interchange fees for debit cards pursuant to a restrictive "reasonable and proportional cost" per transaction standard.
- Limits the ability of banking organizations to sponsor or invest in private equity and hedge funds and to engage in proprietary trading in a provision known as the "Volcker Rule".
- Grants the U.S. government authority to liquidate or take emergency measures with respect to troubled nonbank financial
  companies that fall outside the existing resolution authority of the FDIC, including the establishment of an orderly liquidation
  fund.
- Increases regulation of asset-backed securities, including a requirement that issuers of asset-backed securities retain at least 5% of the risk of the asset-backed securities.
- Increases regulation of consumer protections regarding mortgage originations, including banker compensation, minimum repayment standards, and prepayment consideration.
- Establishes new disclosure and other requirements relating to executive compensation and corporate governance.

On June 21, 2010, the Federal Reserve Board, the Office of the Comptroller of the Currency, the Office of Thrift Supervision and the FDIC jointly issued comprehensive final guidance on incentive compensation policies (the "Incentive Compensation Guidance") intended to ensure that the incentive compensation policies of banking organizations do not undermine the safety and soundness of such organizations by encouraging excessive risk-taking. The Incentive Compensation Guidance sets expectations for banking organizations concerning their incentive compensation arrangements and related risk-management, control and governance processes. The Incentive Compensation Guidance, which covers all employees that have the ability to materially affect the risk profile of an organization, either individually or as part of a group, is based upon three primary principles: (i) balanced risk-taking incentives, (ii) compatibility with effective controls and risk management, and (iii) strong corporate governance. Any deficiencies in compensation practices that are identified may be incorporated into the organization's supervisory ratings, which can affect its ability to make acquisitions or perform other actions. In addition, under the Incentive Compensation Guidance, a banking organization's federal supervisor may initiate enforcement action if the organization's incentive compensation arrangements pose a risk to the safety and soundness of the organization.

On April 14, 2011, the Federal Reserve Board and various other federal agencies published a notice of proposed rulemaking implementing provisions of the Dodd-Frank Act that would require reporting of incentive-based compensation arrangements by a covered financial institution and prohibit incentive-based compensation arrangements at a covered financial institution that provide excessive compensation or that could expose the institution to inappropriate risks that could lead to material financial loss. The Dodd-Frank Act defines "covered financial institution" to include, among other entities, a depository institution or depository institution holding company that has \$1 billion or more in assets. There are enhanced requirements for institutions with more than \$50 billion in assets. The proposed rule states that it is consistent with the Incentive Compensation Guidance.

On January 10, 2013, the CFPB issued a final rule to implement the "qualified mortgage", or "QM" provisions of the Dodd-Frank Act requiring mortgage lenders to consider consumers' ability to repay home loans before extending them credit. The final rule describes certain minimum requirements for creditors making ability-to-repay determinations, but does not dictate that they follow particular underwriting models. Lenders will be presumed to have complied with the ability-to-repay rule if they issue "qualified mortgages", which are generally defined as mortgage loans prohibiting or limiting certain risky features. Loans that do not meet the ability-to-repay standard can be challenged in court by borrowers who default and the absence of ability-to-repay status can be used against a creditor in foreclosure proceedings. The CFPB's QM rule will take effect on January 10, 2014.

We cannot predict whether or in what form any proposed regulation or statute will be adopted or the extent to which our business may be affected by any new regulation or statute.

### Hilltop Holdings Inc.

Hilltop is a legal entity separate and distinct from PlainsCapital and its other subsidiaries. On November 30, 2012, concurrent with the consummation of the Merger with PlainsCapital Corporation, Hilltop became a financial holding company registered under the Bank Holding Company Act, as amended by the Gramm-Leach-Bliley Act. Accordingly, it is subject to supervision, regulation and examination by the Federal Reserve Board. The Dodd-Frank Act, Gramm-Leach-Bliley Act, the Bank Holding Company Act and other federal laws subject financial and bank holding companies to particular restrictions on the types of activities in which they may engage and to a range of supervisory requirements and activities, including regulatory enforcement actions for violations of laws and regulations.

Changes of control. Federal and state laws impose additional notice, approval and ongoing regulatory requirements on any investor that seeks to acquire direct or indirect "control" of a regulated holding company, such as Hilltop. These laws include the Bank Holding Company Act, the Change in Bank Control Act and the Texas Insurance Code. Among other things, these laws require regulatory filings by an investor that seeks to acquire direct or indirect "control" of a regulated holding company. The determination whether an investor "controls" a regulated holding company is based on all of the facts and circumstances surrounding the investment. As a general matter, an investor is deemed to control a depository institution or other company if the investor owns or controls 25% or more of any class of voting stock. Subject to rebuttal, an investor may be presumed to control the regulated holding company if the investor owns or controls 10% or more of any class of voting stock. Accordingly, these laws would apply to a person acquiring 10% or more of Hilltop's common stock. Furthermore, these laws may discourage potential acquisition proposals and may delay, deter or prevent change of control transactions, including those that some or all of our stockholders might consider to be desirable.

Regulatory Restrictions on Dividends; Source of Strength. It is the policy of the Federal Reserve Board that bank holding companies should pay cash dividends on common stock only out of income available over the past year and only if prospective earnings retention is consistent with the organization's expected future needs and financial condition. The policy provides that bank holding companies should not maintain a level of cash dividends that undermines the bank holding company's ability to serve as a source of strength to its banking subsidiaries.

Under Federal Reserve Board policy, a bank holding company is expected to act as a source of financial strength to each of its banking subsidiaries and commit resources to their support. Such support may be required at times when, absent this Federal Reserve Board policy, a holding company may not be inclined to provide it. As discussed herein, a bank holding company, in certain circumstances, could be required to guarantee the capital plan of an undercapitalized banking subsidiary.

Scope of Permissible Activities. Under the Bank Holding Company Act, Hilltop and PlainsCapital generally may not acquire a direct or indirect interest in, or control of more than 5% of, the voting shares of any company that is not a bank or bank holding company. Additionally, the Bank Holding Company Act may prohibit Hilltop from engaging in activities other than those of banking, managing or controlling banks or furnishing services to, or performing services for, its subsidiaries, except that it may engage in, directly or indirectly, certain activities that the Federal Reserve Board has determined to be closely related to banking or managing and controlling banks as to be a proper incident thereto. In approving acquisitions or the addition of activities, the Federal Reserve Board considers, among other things, whether the acquisition or the additional activities can reasonably be expected to produce benefits to the public, such as greater convenience, increased competition, or gains in efficiency, that outweigh such possible adverse effects as undue concentration of resources, decreased or unfair competition, conflicts of interest or unsound banking practices.

Notwithstanding the foregoing, the Gramm-Leach-Bliley Act, effective March 11, 2000, eliminated the barriers to affiliations among banks, securities firms, insurance companies and other financial service providers and permits bank holding companies to become financial holding companies and thereby affiliate with securities firms and insurance companies and engage in other activities that are financial in nature. The Gramm-Leach-Bliley Act defines "financial in nature" to include: securities underwriting; dealing and market making; sponsoring mutual funds and investment companies; insurance underwriting and agency; merchant banking activities; and

activities that the Federal Reserve Board has determined to be closely related to banking. Prior to enactment of the Dodd-Frank Act, regulatory approval was not required for a financial holding company to acquire a company, other than a bank or savings association, engaged in activities that were financial in nature or incidental to activities that were financial in nature, as determined by the Federal Reserve Board.

Under the Gramm-Leach-Bliley Act, a bank holding company may become a financial holding company by filing a declaration with the Federal Reserve Board if each of its subsidiary banks is "well capitalized" under the Federal Deposit Insurance Corporation Improvement Act prompt corrective action provisions, is "well managed", and has at least a "satisfactory" rating under the Community Reinvestment Act of 1977 (the "CRA"). The Dodd-Frank Act underscores the criteria for becoming a financial holding company by amending the Bank Holding Company Act to require that bank holding companies be "well capitalized" and "well managed" in order to become financial holding companies. Hilltop became a financial holding company on December 1, 2012.

Safe and Sound Banking Practices. Bank holding companies are not permitted to engage in unsafe and unsound banking practices. The Federal Reserve Board's Regulation Y, for example, generally requires a holding company to give the Federal Reserve Board prior notice of any redemption or repurchase of its equity securities, if the consideration to be paid, together with the consideration paid for any repurchases or redemptions in the preceding year, is equal to 10% or more of the company's consolidated net worth. In addition, bank holding companies are required to consult with the Federal Reserve Board prior to making any redemption or repurchase, even within the foregoing parameters. The Federal Reserve Board may oppose the transaction if it believes that the transaction would constitute an unsafe or unsound practice or would violate any law or regulation. Depending upon the circumstances, the Federal Reserve Board could take the position that paying a dividend would constitute an unsafe or unsound banking practice.

The Federal Reserve Board has broad authority to prohibit activities of bank holding companies and their nonbanking subsidiaries that represent unsafe and unsound banking practices or that constitute violations of laws or regulations, and can assess civil money penalties for certain activities conducted on a knowing and reckless basis, if those activities caused a substantial loss to a depository institution. The penalties can be as high as \$1.425 million for each day the activity continues. In addition, the Dodd-Frank Act authorizes the Federal Reserve Board to require reports from and examine bank holding companies and their subsidiaries, and to regulate functionally regulated subsidiaries of bank holding companies.

Anti-tying Restrictions. Subject to various exceptions, bank holding companies and their affiliates are generally prohibited from tying the provision of certain services, such as extensions of credit, to certain other services offered by a bank holding company or its affiliates.

Capital Adequacy Requirements. The Federal Reserve Board has adopted a system using risk-based capital guidelines to evaluate the capital adequacy of bank holding companies. Under the guidelines, a risk weight factor of 0% to 100% is assigned to each category of assets based generally on the perceived credit risk of the asset class. The risk weights are then multiplied by the corresponding asset balances to determine a "risk-weighted" asset base. At least half of the risk-based capital must consist of core (Tier 1) capital, which is comprised of:

- common stockholders' equity (includes common stock and any related surplus, undivided profits, disclosed capital
  reserves that represent a segregation of undivided profits and foreign currency translation adjustments, excluding
  changes in other comprehensive income (loss));
- certain noncumulative perpetual preferred stock and related surplus; and
- minority interests in the equity capital accounts of consolidated subsidiaries (excludes goodwill and various intangible assets).

The remainder, supplementary (Tier 2) capital, may consist of:

- allowance for loan losses, up to a maximum of 1.25% of risk-weighted assets;
- certain perpetual preferred stock and related surplus;
- hybrid capital instruments;
- perpetual debt;
- mandatory convertible debt securities;

- term subordinated debt;
- intermediate term preferred stock; and
- certain unrealized holding gains on equity securities.

Total capital is the sum of Tier 1 and Tier 2 capital. The guidelines require a minimum ratio of total capital to total risk-weighted assets of 8.0% (of which at least 4.0% is required to consist of Tier 1 capital elements). At December 31, 2012, our ratio of Tier 1 capital to total risk-weighted assets was 17.72% and our ratio of total capital to total risk-weighted assets was 17.81%.

In addition to the risk-based capital guidelines, the Federal Reserve Board uses a leverage ratio as an additional tool to evaluate the capital adequacy of bank holding companies. The leverage ratio is a company's Tier 1 capital divided by its average total consolidated assets. We are required to maintain a leverage ratio of 4.0%, and, at December 31, 2012, our leverage ratio was 13.08%. The Tier 1 Capital (to average assets) ratio was calculated using the average assets for the month of December 2012.

The federal banking agencies' risk-based and leverage ratios are minimum supervisory ratios generally applicable to banking organizations that meet certain specified criteria, assuming that they have the highest regulatory rating. Banking organizations not meeting these criteria are expected to operate with capital positions well above the minimum ratios. The federal bank regulatory agencies may set capital requirements for a particular banking organization that are higher than the minimum ratios when circumstances warrant. Federal Reserve Board guidelines also provide that banking organizations experiencing internal growth or making acquisitions will be expected to maintain strong capital positions substantially above the minimum supervisory levels, without significant reliance on intangible assets.

The Dodd-Frank Act directs federal banking agencies to establish minimum leverage capital requirements and minimum risk-based capital requirements for insured depository institutions, depository institution holding companies, and nonbank financial companies supervised by the Federal Reserve Board. These minimum capital requirements may not be less than the "generally applicable leverage and risk-based capital requirements" applicable to insured depository institutions, in effect applying the same leverage and risk-based capital requirements that apply to insured depository institutions to most bank holding companies. The Dodd-Frank Act, for the first time, embeds in the law a leverage capital requirement as opposed to leaving it to the regulators to use a risk-based capital requirement. However, it is left to the discretion of the agencies to set the leverage ratio requirement through the rulemaking process.

Imposition of Liability for Undercapitalized Subsidiaries. Bank regulators are required to take "prompt corrective action" to resolve problems associated with insured depository institutions whose capital declines below certain levels. In the event an institution becomes "undercapitalized," it must submit a capital restoration plan. The capital restoration plan will not be accepted by the regulators unless each company having control of the undercapitalized institution guarantees the subsidiary's compliance with the capital restoration plan up to a certain specified amount. Any such guarantee from a depository institution's holding company is entitled to a priority of payment in bankruptcy.

The aggregate liability of the holding company of an undercapitalized bank is limited to the lesser of 5% of the institution's assets at the time it became undercapitalized or the amount necessary to cause the institution to be "adequately capitalized." The bank regulators have greater power in situations where an institution becomes "significantly" or "critically" undercapitalized or fails to submit a capital restoration plan. For example, a bank holding company controlling such an institution can be required to obtain prior Federal Reserve Board approval of proposed dividends, or might be required to consent to a consolidation or to divest the troubled institution or other affiliates.

Acquisitions by Bank Holding Companies. The Bank Holding Company Act requires every bank holding company to obtain the prior approval of the Federal Reserve Board before it may acquire all or substantially all of the assets of any bank, or ownership or control of any voting shares of any bank, if after such acquisition it would own or control, directly or indirectly, more than 5% of the voting shares of such bank. In approving bank acquisitions by bank holding companies, the Federal Reserve Board is required to consider, among other things, the financial and managerial resources and future prospects of the bank holding company and the banks concerned, the convenience and needs of the communities to be served, and various competitive factors. In addition, the Dodd-Frank Act requires the Federal Reserve Board to consider "the risk to the stability of the U.S. banking or financial system" when evaluating acquisitions of banks and nonbanks under the Bank Holding Company Act. With respect to interstate acquisitions, the Dodd-Frank Act amends the Bank Holding Company Act by raising the standard by which interstate bank acquisitions are permitted from a standard that the acquiring bank holding company be "adequately capitalized" and "adequately managed", to the higher standard of being "well capitalized" and "well managed".

Control Acquisitions. The Change in Bank Control Act prohibits a person or group of persons from acquiring "control" of a bank holding company unless the Federal Reserve Board has been notified and has not objected to the transaction. Under a rebuttable presumption established by the Federal Reserve Board, the acquisition of 10% or more of a class of voting stock of a bank holding company with a class of securities registered under Section 12 of the Exchange Act, would, under the circumstances set forth in the presumption, constitute acquisition of control of such company.

In addition, an entity is required to obtain the approval of the Federal Reserve Board under the Bank Holding Company Act before acquiring 25% (5% in the case of an acquiror that is a bank holding company) or more of any class of our outstanding common stock, or otherwise obtaining control or a "controlling influence" over us.

Emergency Economic Stabilization Act of 2008 and the Small Business Jobs Act of 2010. The U.S. Congress, the U.S. Department of the Treasury ("U.S. Treasury") and the federal banking regulators have taken broad action since early September 2008 to address volatility in the U.S. banking system. The Emergency Economic Stabilization Act of 2008 ("EESA") authorized the U.S. Treasury to purchase from financial institutions and their holding companies up to \$700 billion in mortgage loans, mortgage-backed securities and certain other financial instruments, including debt and equity securities issued by financial institutions and their holding companies in the Troubled Asset Relief Program ("TARP"). The Dodd-Frank Act reduced the TARP authorization contained in the EESA to \$475 billion.

The stated purpose of TARP was to restore confidence and stability to the U.S. banking system and to encourage financial institutions to increase their lending to customers and to each other. The U.S. Treasury allocated \$250 billion towards the TARP Capital Purchase Program. Under the Capital Purchase Program, the U.S. Treasury purchased debt or equity securities from eligible participating institutions. The TARP also provided for the direct purchases or guarantees of troubled assets of financial institutions.

On December 19, 2008, PlainsCapital sold 87,631 shares of its Fixed Rate Cumulative Perpetual Stock, Series A and a warrant to purchase, upon net exercise, 4,382 shares of its Fixed Rate Cumulative Perpetual Stock, Series B to the U.S. Treasury for \$87.6 million pursuant to the Capital Purchase Program. The U.S. Treasury immediately exercised its warrant on December 19, 2008, and PlainsCapital issued the underlying shares of its Series B Preferred Stock to the U.S. Treasury. On September 27, 2011, PlainsCapital entered into a Securities Purchase Agreement with the Secretary of the Treasury (the "Purchase Agreement") pursuant to which PlainsCapital issued 114,068 shares of its newly designated Non-Cumulative Perpetual Preferred Stock, Series C for a total purchase price of \$114,068,000. The proceeds from the sale of PlainsCapital's Series C Preferred Stock were used to redeem and repurchase PlainsCapital's Series A and Series B Preferred Stock. PlainsCapital's Series C Preferred Stock was issued pursuant to the Small Business Lending Fund program, a \$30 billion fund established under the Small Business Jobs Act of 2010 that was created to encourage lending to small businesses by providing capital to qualified community banks with assets of less than \$10 billion. In connection with the Merger, Hilltop assumed PlainsCapital's obligations under the Purchase Agreement and redeemed PlainsCapital's outstanding Series C Preferred Stock in exchange for the Hilltop Series B Preferred Stock.

On November 29, 2012, Hilltop filed with the State Department of Assessments and Taxation of the State of Maryland articles supplementary for the Hilltop Series B Preferred Stock, setting forth its terms. Holders of the Hilltop Series B Preferred Stock are entitled to noncumulative cash dividends at a fluctuating dividend rate based on the Bank's level of qualified small business lending. The Hilltop Series B Preferred Stock is non-voting, except in limited circumstances, and ranks senior to Hilltop's common stock with respect to the payment of dividends and distribution of assets upon any liquidation, dissolution or winding up of Hilltop.

The terms of the Hilltop Series B Preferred Stock restrict Hilltop's ability to pay dividends on, make distributions with respect to, or redeem, purchase or acquire, or make a liquidation payment on its common stock and other Hilltop capital stock ranking junior to the Hilltop Series B Preferred Stock, and on other preferred stock and other stock ranking on a parity with the Hilltop Series B Preferred Stock, in the event that Hilltop does not declare dividends on the Hilltop Series B Preferred Stock during any dividend period.

The Series B Preferred Stock qualifies as Tier 1 capital and is entitled to receive non-cumulative dividends, payable quarterly, on each January 1, April 1, July 1 and October 1. The dividend rate, as a percentage of the liquidation amount, fluctuates on a quarterly basis during the first 10 quarters from its original issuance by PlainsCapital is outstanding, based upon changes in the level of "Qualified Small Business Lending" ("QSBL") at the Bank. Until December 31, 2013, the dividend rate we pay on any outstanding shares of Series B Preferred Stock will fluctuate on a quarterly basis between one percent (1%) and five percent (5%) per annum, based upon changes in the level of qualified small business lending by the Bank measured against the Baseline. From January 1, 2014 through March 26, 2016, if we have not sufficiently increased our small business lending we may become subject to a dividend rate as high as seven percent (7%) per annum, and may be required to pay a dividend rate penalty of 0.5% per quarter. Beginning March 27, 2016, the dividend rate on any outstanding shares of Series B Preferred Stock will be fixed at nine percent (9%) per annum.

Except as noted in the next sentence, the Series B Preferred Stock may be redeemed at any time at the Company's option, at a redemption price of 100 percent of the liquidation amount plus accrued but unpaid dividends to the date of redemption for the current period, subject to approval of the Federal Reserve Board. In the Merger Agreement, Hilltop agreed not to redeem or otherwise acquire the Company's Series B Preferred prior to the second anniversary of the closing date of the Merger, or November 30, 2014. For more information, see "Risk Factors—The Treasury's investment in us imposes restrictions and obligations upon us that could adversely affect the rights of our common stockholders."

Governmental Monetary Policies. Our earnings are affected by domestic economic conditions and the monetary and fiscal policies of the U.S. government and its agencies. The monetary policies of the Federal Reserve Board have had, and are likely to continue to have, an important impact on the operating results of commercial banks through its power to implement national monetary policy in order, among other things, to curb inflation or combat a recession. The monetary policies of the Federal Reserve Board affect the levels of bank loans, investments and deposits through its influence over the issuance of U.S. government securities, its regulation of the discount rate applicable to member banks and its influence over reserve requirements to which member banks are subject. We cannot predict the nature or impact of future changes in monetary and fiscal policies.

#### Plains Capital Bank

The Bank is subject to various requirements and restrictions under the laws of the United States, and to regulation, supervision and regular examination by the Texas Department of Banking. The Bank, as a state member bank, is also subject to regulation and examination by the Federal Reserve Board. As a bank with less than \$10 billion in assets, the Bank became subject to the regulations issued by the CFPB on July 21, 2011, although the Federal Reserve Board continues to examine the Bank for compliance with federal consumer protection laws. The Bank is also an insured depository institution and, therefore, subject to regulation by the FDIC, although the Federal Reserve Board is the Bank's primary federal regulator. The Federal Reserve Board, the Texas Department of Banking, the CFPB and the FDIC have the power to enforce compliance with applicable banking statutes and regulations. Such requirements and restrictions include requirements to maintain reserves against deposits, restrictions on the nature and amount of loans that may be made and the interest that may be charged thereon and restrictions relating to investments and other activities of the Bank. In July 2010, the FDIC voted to revise its Memorandum of Understanding with the primary federal regulators to enhance the FDIC's existing backup authorities over insured depository institutions that the FDIC does not directly supervise. As a result, the Bank may be subject to increased supervision by the FDIC.

Restrictions on Transactions with Affiliates. Transactions between the Bank and its nonbanking affiliates, including Hilltop and PlainsCapital, are subject to Section 23A of the Federal Reserve Act. In general, Section 23A imposes limits on the amount of such transactions, and also requires certain levels of collateral for loans to affiliated parties. It also limits the amount of advances to third parties that are collateralized by the securities or obligations of Hilltop or its subsidiaries. Among other changes, the Dodd-Frank Act expands the definition of "covered transactions" and clarifies the amount of time that the collateral requirements must be satisfied for covered transactions, and amends the definition of "affiliate" in Section 23A to include "any investment fund with respect to which a member bank or an affiliate thereof is an investment advisor."

Affiliate transactions are also subject to Section 23B of the Federal Reserve Act, which generally requires that certain transactions between the Bank and its affiliates be on terms substantially the same, or at least as favorable to the Bank, as those prevailing at the time for comparable transactions with or involving other nonaffiliated persons. The Federal Reserve has also issued Regulation W, which codifies prior regulations under Sections 23A and 23B of the Federal Reserve Act and interpretive guidance with respect to affiliate transactions.

Loans to Insiders. The restrictions on loans to directors, executive officers, principal stockholders and their related interests (collectively referred to herein as "insiders") contained in the Federal Reserve Act and Regulation O apply to all insured institutions and their subsidiaries and holding companies. These restrictions include limits on loans to one borrower and conditions that must be met before such a loan can be made. There is also an aggregate limitation on all loans to insiders and their related interests. These loans cannot exceed the institution's total unimpaired capital and surplus, and the Federal Reserve Board may determine that a lesser amount is appropriate. Insiders are subject to enforcement actions for knowingly accepting loans in violation of applicable restrictions. The Dodd-Frank Act amends the statutes placing limitations on loans to insiders by including credit exposures to the person arising from a derivatives transaction, repurchase agreement, reverse repurchase agreement, securities lending transaction, or securities borrowing transaction between the member bank and the person within the definition of an extension of credit.

Restrictions on Distribution of Subsidiary Bank Dividends and Assets. Dividends paid by the Bank have provided a substantial part of PlainsCapital's operating funds and for the foreseeable future it is anticipated that dividends paid by the Bank to PlainsCapital will continue to be PlainsCapital's and Hilltop's principal source of operating funds. Capital adequacy requirements serve to limit the amount of dividends that may be paid by the Bank. Pursuant to the Texas Finance Code, a Texas banking association may not pay a dividend that would reduce its outstanding capital and surplus unless it obtains the prior approval of the Texas Banking

Commissioner. Additionally, the FDIC and the Federal Reserve Board have the authority to prohibit Texas state banks from paying a dividend when they determine the dividend would be an unsafe or unsound banking practice. As a member of the Federal Reserve System, the Bank must also comply with the dividend restrictions with which a national bank would be required to comply. Those provisions are generally similar to those imposed by the state of Texas. Among other things, the federal restrictions require that if losses have at any time been sustained by a bank equal to or exceeding its undivided profits then on hand, no dividend may be paid.

In the event of a liquidation or other resolution of an insured depository institution, the claims of depositors and other general or subordinated creditors are entitled to a priority of payment over the claims of holders of any obligation of the institution to its stockholders, including any depository institution holding company (such as PlainsCapital and Hilltop) or any stockholder or creditor thereof.

Branching. The establishment of a branch must be approved by the Texas Department of Banking and the Federal Reserve Board, which consider a number of factors, including financial history, capital adequacy, earnings prospects, character of management, needs of the community and consistency with corporate powers. The regulators will also consider the applicant's CRA record.

Interstate Branching. Effective June 1, 1997, the Riegle-Neal Interstate Banking and Branching Efficiency Act of 1994 amended the Federal Deposit Insurance Act and certain other statutes to permit state and national banks with different home states to merge across state lines, with approval of the appropriate federal banking agency, unless the home state of a participating bank had passed legislation prior to May 31, 1997 expressly prohibiting interstate mergers. Under the Riegle-Neal Act amendments, once a state or national bank has established branches in a state, that bank may establish and acquire additional branches at any location in the state at which any bank involved in the interstate merger transaction could have established or acquired branches under applicable federal or state law. If a state opted out of interstate branching within the specified time period, no bank in any other state may establish a branch in the state which has opted out, whether through an acquisition or de novo. Under the Dodd-Frank Act, de novo interstate branching by national banks is permitted if, under the laws of the state where the branch is to be located, a state bank chartered in that state would have been permitted to establish a branch.

Prompt Corrective Action. The Federal Deposit Insurance Corporation Improvement Act of 1991 establishes a system of prompt corrective action to resolve the problems of undercapitalized financial institutions. Under this system, the federal banking regulators have established five capital categories ("well capitalized," "adequately capitalized," "undercapitalized," "significantly undercapitalized" and "critically undercapitalized") in which all institutions are placed. Federal banking regulators are required to take various mandatory supervisory actions and are authorized to take other discretionary actions with respect to institutions in the three undercapitalized categories. The severity of the action depends upon the capital category in which the institution is placed. Generally, subject to a narrow exception, the banking regulator must appoint a receiver or conservator for an institution that is critically undercapitalized. The federal banking agencies have specified by regulation the relevant capital level for each category.

An institution that is categorized as "undercapitalized", "significantly undercapitalized" or "critically undercapitalized" is required to submit an acceptable capital restoration plan to its appropriate federal banking agency. A bank holding company must guarantee that a subsidiary depository institution meets its capital restoration plan, subject to various limitations. The controlling holding company's obligation to fund a capital restoration plan is limited to the lesser of 5% of an undercapitalized subsidiary's assets at the time it became undercapitalized or the amount required to meet regulatory capital requirements. An undercapitalized institution is also generally prohibited from increasing its average total assets, making acquisitions, establishing any branches or engaging in any new line of business, except under an accepted capital restoration plan or with FDIC approval. The regulations also establish procedures for downgrading an institution to a lower capital category based on supervisory factors other than capital.

FDIC Insurance Assessments. The FDIC has adopted a risk-based assessment system for insured depository institutions that takes into account the risks attributable to different categories and concentrations of assets and liabilities. The system assigns an institution to one of three capital categories: (1) "well capitalized;" (2) "adequately capitalized;" or (3) "undercapitalized." These three categories are substantially similar to the prompt corrective action categories described above, with the "undercapitalized" category including institutions that are undercapitalized, significantly undercapitalized and critically undercapitalized for prompt corrective action purposes. The FDIC also assigns an institution to one of three supervisory subgroups based on a supervisory evaluation that the institution's primary federal regulator provides to the FDIC and information that the FDIC determines to be relevant to the institution's financial condition and the risk posed to the deposit insurance funds. The FDIC may terminate its insurance of deposits if it finds that the institution has engaged in unsafe and unsound practices, is in an unsafe or unsound condition to continue operations, or has violated any applicable law, regulation, rule, order or condition imposed by the FDIC.

In 2009, the FDIC adopted a final rule requiring a special assessment on insured institutions as part of its effort to rebuild the FDIC deposit insurance fund ("DIF"). The FDIC administers the DIF, and all insured depository institutions are required to pay assessments to the FDIC that fund the DIF. The Dodd-Frank Act broadens the base for FDIC insurance assessments. Assessments will now be based on the average consolidated total assets less tangible equity capital of a financial institution during the assessment period. On

February 7, 2011, the FDIC issued a final rule implementing revisions to the assessment system mandated by the Dodd-Frank Act. The new regulation was effective April 1, 2011 and was reflected in the June 30, 2011 FDIC DIF balance and the invoices for assessments due September 30, 2011. Accruals for DIF assessments were \$0.2 million for the month ended December 31, 2012.

The FDIC is required to maintain a designated reserve ratio of the DIF to insured deposits in the United States. The Dodd-Frank Act requires the FDIC to assess insured depository institutions to achieve a DIF ratio of at least 1.35 percent by September 30, 2020. Pursuant to its authority in the Dodd-Frank Act, the FDIC on December 20, 2010, published a final rule establishing a higher long-term target DIF ratio of greater than 2%. Deposit insurance assessment rates are subject to change by the FDIC and will be impacted by the overall economy and the stability of the banking industry as a whole. The FDIC will notify the Bank concerning an assessment rate that we will be charged for the assessment period. As a result of the new regulations, we expect to incur higher annual deposit insurance assessments, which could have a significant adverse impact on our financial condition and results of operations.

The Dodd-Frank Act permanently increased the standard maximum deposit insurance amount from \$100,000 to \$250,000. The FDIC insurance coverage limit applies per depositor, per insured depository institution for each account ownership category.

The Dodd-Frank Act instituted, for all insured depository institutions, unlimited deposit insurance on noninterest-bearing transaction accounts for the period from December 31, 2010 through December 31, 2012 for all depositors, including consumers, businesses and government entities. This unlimited insurance coverage, which expired on December 31, 2012, was separate from, and in addition to, the insurance coverage provided to a depositor's other deposit accounts held at an FDIC-insured institution up to the permissible limit of \$250,000.

Community Reinvestment Act. The CRA requires, in connection with examinations of financial institutions, that federal banking regulators (in the Bank's case, the Federal Reserve Board) evaluate the record of each financial institution in meeting the credit needs of its local community, including low and moderate-income neighborhoods. These facts are also considered in evaluating mergers, acquisitions and applications to open a branch or facility. Failure to adequately meet these criteria could impose additional requirements and limitations on the Bank. Additionally, the Bank must publicly disclose the terms of various CRA-related agreements.

During the fourth quarter of 2011, the Bank received a "satisfactory" CRA rating in connection with its most-recent CRA Performance Evaluation. A CRA rating of less than "satisfactory" adversely affects a bank's ability to establish new branches and impairs a bank's ability to commence new activities that are "financial in nature" or acquire companies engaged in these activities. See "Risk factors—We are subject to extensive supervision and regulation that could restrict our activities and impose financial requirements or limitations on the conduct of our business and limit our ability to generate income."

Privacy. Under the Gramm-Leach-Bliley Act, financial institutions are required to disclose their policies for collecting and protecting confidential information. Customers generally may prevent financial institutions from sharing nonpublic personal financial information with nonaffiliated third parties except under narrow circumstances, such as the processing of transactions requested by the consumer or when the financial institution is jointly sponsoring a product or service with a nonaffiliated third party. Additionally, financial institutions generally may not disclose consumer account numbers to any nonaffiliated third party for use in telemarketing, direct mail marketing or other marketing to consumers. The Bank and all of its subsidiaries have established policies and procedures to comply with the privacy provisions of the Gramm-Leach-Bliley Act.

Federal Laws Applicable to Credit Transactions. The loan operations of the Bank are also subject to federal laws applicable to credit transactions, such as the:

- Truth-In-Lending Act, governing disclosures of credit terms to consumer borrowers;
- Home Mortgage Disclosure Act of 1975, requiring financial institutions to provide information to enable the public and public officials to determine whether a financial institution is fulfilling its obligation to help meet the housing needs of the community it serves;
- Equal Credit Opportunity Act, prohibiting discrimination on the basis of race, creed or other prohibited factors in extending credit;
- Fair Credit Reporting Act of 1978, governing the use and provision of information to credit reporting agencies and preventing identity theft;
- Fair Debt Collection Practices Act, governing the manner in which consumer debts may be collected by collection agencies;

- Service Members Civil Relief Act, which amended the Soldiers' and Sailors' Civil Relief Act of 1940, governing the repayment terms of, and property rights underlying, secured obligations of persons in military service;
- The Dodd-Frank Act, which establishes the CFPB, an independent entity within the Federal Reserve, dedicated to promulgating and enforcing consumer protection laws applicable to all entities offering consumer financial services or products; and
- The rules and regulations of the various federal agencies charged with the responsibility of implementing these federal laws.

Interest and other charges collected or contracted for by the Bank are subject to state usury laws and federal laws concerning interest rates.

Federal Laws Applicable to Deposit Operations. The deposit operations of the Bank are subject to:

- Right to Financial Privacy Act, which imposes a duty to maintain confidentiality of consumer financial records and prescribes procedures for complying with administrative subpoenas of financial records;
- Truth in Savings Act, which requires the Bank to disclose the terms and conditions on which interest is paid and fees are assessed in connection with deposit accounts; and
- Electronic Funds Transfer Act and Regulation E issued by the Federal Reserve Board and the CFPB to implement that act, which govern automatic deposits to and withdrawals from deposit accounts and customers' rights and liabilities arising from the use of ATMs and other electronic banking services. The Dodd-Frank Act amends the Electronic Funds Transfer Act to, among other things, give the Federal Reserve Board the authority to establish rules regarding interchange fees charged for electronic debit transactions by payment card issuers having assets over \$10 billion and to enforce a new statutory requirement that such fees be reasonable and proportional to the actual cost of a transaction to the issuer.

Capital Requirements. The Federal Reserve Board and the Texas Department of Banking monitor the capital adequacy of the Bank by using a combination of risk-based guidelines and leverage ratios. The agencies consider the Bank's capital levels when taking action on various types of applications and when conducting supervisory activities related to the safety and soundness of individual banks and the banking system.

Under the regulatory capital guidelines, the Bank must maintain a total risk-based capital to risk-weighted assets ratio of at least 8.0%, a Tier 1 capital to risk-weighted assets ratio of at least 4.0%, and a Tier 1 capital to average total assets ratio of at least 4.0% (3.0% for banks receiving the highest examination rating) to be considered "adequately capitalized." See the discussion herein under "The FDIC Improvement Act." At December 31, 2012, the Bank's ratio of total risk-based capital to risk-weighted assets was 11.93%, the Bank's ratio of Tier 1 capital to risk-weighted assets was 8.84%. The Tier 1 Capital (to average assets) ratio was calculated using the average assets for the month of December 2012.

BASEL III. In December 2010 and January 2011, the Basel Committee on Banking Supervision ("BCBS") published the final texts of reforms on capital and liquidity generally referred to as "Basel III". Although Basel III is intended to be implemented by participating countries for large, internationally active banks, its provisions are likely to be considered by the U.S. banking regulators in developing new regulations applicable to other banks in the United States. For banks in the United States, among the most significant provisions of Basel III concerning capital are the following:

- a minimum ratio of common equity to risk-weighted assets reaching 4.5%, plus an additional 2.5% as a capital conservation buffer, after a phase-in period;
- a minimum ratio of Tier 1 capital to risk-weighted assets reaching 6.0% after a phase-in period;
- a minimum ratio of total capital to risk-weighted assets of 8.0%, plus the additional 2.5% capital conservation buffer, reaching 10.5% after a phase-in period;
- a minimum Tier 1 leverage ratio of 4.0%;

- an additional countercyclical capital buffer to be imposed by applicable banking regulators periodically at their discretion, with advance notice;
- restrictions on capital distributions and discretionary bonuses applicable when capital ratios fall within the buffer zone;
- deduction from common equity of deferred tax assets that depend on future profitability to be realized;
- increased capital requirements for counterparty credit risk relating to over-the-counter derivatives, repos and securities financing activities;
- for capital instruments issued on or after January 13, 2013 (other than common equity), a loss-absorbency requirement such that the instrument must be written off or converted to common equity if a trigger event occurs, either pursuant to applicable law or at the direction of the banking regulator. A trigger event is an event under which the banking entity would become nonviable without the write-off or conversion, or without an injection of capital from the public sector. The issuer must maintain authorization to issue the requisite shares of common equity if conversion were required;
- increased capital requirements for holding 1 to 4 family residential mortgages; and
- increased capital requirements for the representations and warranties associated with originating and selling 1 to 4 family residential mortgages.

The Basel III provisions on liquidity include complex criteria establishing: (i) a method to ensure that a bank maintains adequate unencumbered, high quality liquid assets to meet its liquidity needs for 30 days under a severe liquidity stress scenario; and (ii) a method to promote more medium and long-term funding of assets and activities, using a one-year horizon.

Although Basel III is described as a "final text," it is subject to the resolution of certain issues and to further guidance and modification, as well as to adoption by United States banking regulators, including decisions as to whether and to what extent it will apply to United States banks that are not large, internationally active banks. On June 7, 2012, the Federal Reserve Board released notices of proposed rulemaking to implement the capital reforms of Basel III and to implement certain aspects of the "standardized approach" in the BCBS's final text on risk-based capital generally referred to as "Basel II". Although the Basel III notice of proposed rulemaking did not specify an effective date or implementation schedule, it was originally contemplated that implementation would coincide with the Basel III implementation schedule, which commenced on January 1, 2013. However, in light of the volume of comments received and the wide range of issues expressed during the comment period, the Federal Reserve issued a press release on November 9, 2012 clarifying that it did not expect that any of the proposed rules would become effective on January 1, 2013 and will take operational and other considerations into account when determining appropriate implementation dates and associated transition periods. On January 6, 2013, the Group of Governors and Heads of Supervision, the oversight body of the Basel Committee, met and unanimously endorsed a 4 year delay in the Basel Committee's rules establishing a liquidity coverage ratio ("LCR"). Under the revised liquidity requirements, banks would be required to meet 60 percent of the LCR obligations by 2015, and the full rule would be phased in annually through 2019. At this time, it is unclear how these provisions will be implemented in the United States and what impact these delays in the effective dates will have on the capital proposals. We continue to monitor all developments related to Basel III.

FIRREA. The Financial Institutions Reform, Recovery and Enforcement Act of 1989, or FIRREA, includes various provisions that affect or may affect the Bank. Among other matters, FIRREA generally permits bank holding companies to acquire healthy thrifts as well as failed or failing thrifts. FIRREA removed certain cross marketing prohibitions previously applicable to thrift and bank subsidiaries of a common holding company. Furthermore, a multi-bank holding company may now be required to indemnify the DIF against losses it incurs with respect to such company's affiliated banks, which in effect makes a bank holding company's equity investments in healthy bank subsidiaries available to the FDIC to assist such company's failing or failed bank subsidiaries.

In addition, pursuant to FIRREA, any depository institution that has been chartered less than two years, is not in compliance with the minimum capital requirements of its primary federal banking regulator, or is otherwise in a troubled condition must notify its primary federal banking regulator of the proposed addition of any person to its board of directors or the employment of any person as a senior executive officer of the institution at least 30 days before such addition or employment becomes effective. During such 30 day period, the applicable federal banking regulatory agency may disapprove of the addition of or employment of such director or officer. The Bank is not subject to any such requirements. FIRREA also expanded and increased civil and criminal penalties available for use by the appropriate regulatory agency against certain "institution affiliated parties" primarily including: (i) management, employees and agents of a financial institution; (ii) independent contractors such as attorneys and accountants and others who participate in the

conduct of the financial institution's affairs and who caused or are likely to cause more than minimum financial loss to or a significant adverse effect on the institution, who knowingly or recklessly violate a law or regulation, breach a fiduciary duty or engage in unsafe or unsound practices. Such practices can include the failure of an institution to timely file required reports or the submission of inaccurate reports. Furthermore, FIRREA authorizes the appropriate banking agency to issue cease and desist orders that may, among other things, require affirmative action to correct any harm resulting from a violation or practice, including restitution, reimbursement, indemnifications or guarantees against loss. A financial institution may also be ordered to restrict its growth, dispose of certain assets or take other action as determined by the ordering agency to be appropriate.

The FDIC Improvement Act. The Federal Deposit Insurance Corporation Improvement Act of 1991, or FDICIA, made a number of reforms addressing the safety and soundness of the deposit insurance system, supervision of domestic and foreign depository institutions, and improvement of accounting standards. This statute also limited deposit insurance coverage, implemented changes in consumer protection laws and provided for least-cost resolution and prompt regulatory action with regard to troubled institutions.

FDICIA requires every bank with total assets in excess of \$500 million to have an annual independent audit made of the bank's financial statements by a certified public accountant to verify that the financial statements of the bank are presented in accordance with generally accepted accounting principles ("GAAP") and comply with such other disclosure requirements as prescribed by the FDIC.

FDICIA also places certain restrictions on activities of banks depending on their level of capital. FDICIA divides banks into five different categories, depending on their level of capital. Under regulations adopted by the FDIC:

- a bank is deemed to be "well capitalized" if it has a total Risk-Based Capital Ratio of 10.0% or more, a Tier 1 Capital Ratio of 6.0% or more, a Leverage Ratio of 5.0% or more, and the bank is not subject to an order or capital directive to meet and maintain a certain capital level;
- a bank is deemed to be "adequately capitalized" if it has a total Risk-Based Capital Ratio of 8.0% or more, a Tier 1 Capital Ratio of 4.0% or more and a Leverage Ratio of 4.0% or more (unless it receives the highest composite rating at its most recent examination and is not experiencing or anticipating significant growth, in which instance it must maintain a Leverage Ratio of 3.0% or more);
- a bank is deemed to be "undercapitalized" if it has a total Risk-Based Capital Ratio of less than 8.0%, a Tier 1 Capital Ratio of less than 4.0% or a Leverage Ratio of less than 4.0%;
- a bank is deemed to be "significantly undercapitalized" if it has a Risk-Based Capital Ratio of less than 6.0%, a Tier 1 Capital Ratio of less than 3.0% and a Leverage Ratio of less than 3.0%; and
- a bank is deemed to be "critically undercapitalized" if it has a Leverage Ratio of less than or equal to 2.0%.

In addition, the FDIC has the ability to downgrade a bank's classification (but not to "critically undercapitalized") based on other considerations even if the bank meets the capital guidelines. According to these guidelines, the Bank was classified as "well capitalized" at December 31, 2012.

In addition, if a bank is classified as "undercapitalized," the bank is required to submit a capital restoration plan to the federal banking regulators. Pursuant to FDICIA, an "undercapitalized" bank is prohibited from increasing its assets, engaging in a new line of business, acquiring any interest in any company or insured depository institution, or opening or acquiring a new branch office, except under certain circumstances, including the acceptance by the federal banking regulators of a capital restoration plan for the bank.

Furthermore, if a bank is classified as "undercapitalized," the federal banking regulators may take certain actions to correct the capital position of the bank; if a bank is classified as "significantly undercapitalized" or "critically undercapitalized," the federal banking regulators would be required to take one or more prompt corrective actions. These actions would include, among other things, requiring: sales of new securities to bolster capital, improvements in management, limits on interest rates paid, prohibitions on transactions with affiliates, termination of certain risky activities and restrictions on compensation paid to executive officers. If a bank is classified as "critically undercapitalized," FDICIA requires the bank to be placed into conservatorship or receivership within 90 days, unless the federal banking regulators determines that other action would better achieve the purposes of FDICIA regarding prompt corrective action with respect to undercapitalized banks.

The capital classification of a bank affects the frequency of examinations of the bank and impacts the ability of the bank to engage in certain activities and affects the deposit insurance premiums paid by such bank. Under FDICIA, the federal banking regulators are required to conduct a full-scope, on-site examination of every bank at least once every 12 months. An exception to this rule is made,

however, that provides that banks (i) with assets of less than \$100 million, (ii) that are categorized as "well capitalized," (iii) that were found to be well managed and composite rating was outstanding and (iv) have not been subject to a change in control during the last 12 months, need only be examined once every 18 months.

Brokered Deposits. Under FDICIA, banks may be restricted in their ability to accept brokered deposits, depending on their capital classification. "Well capitalized" banks are permitted to accept brokered deposits, but banks that are not "well capitalized" are not permitted to accept such deposits. The FDIC may, on a case-by-case basis, permit banks that are "adequately capitalized" to accept brokered deposits if the FDIC determines that acceptance of such deposits would not constitute an unsafe or unsound banking practice with respect to the bank. At December 31, 2012, the Bank was "well capitalized" and therefore not subject to any limitations with respect to its brokered deposits. Brokered deposits are the subject of a study under the Dodd-Frank Act.

Federal limitations on activities and investments. The equity investments and activities, as a principle of FDIC-insured state-chartered banks, are generally limited to those that are permissible for national banks. Under regulations dealing with equity investments, an insured state bank generally may not directly or indirectly acquire or retain any equity investment of a type, or in an amount, that is not permissible for a national bank.

Check Clearing for the 21st Century Act. The Check Clearing for the 21st Century Act, also known as Check 21, gives "substitute checks," such as a digital image of a check and copies made from that image, the same legal standing as the original paper check.

Federal Home Loan Bank System. The Federal Home Loan Bank, or FHLB, system, of which the Bank is a member, consists of 12 regional FHLBs governed and regulated by the Federal Housing Finance Board. The FHLBs serve as reserve or credit facilities for member institutions within their assigned regions. The reserves are funded primarily from proceeds derived from the sale of consolidated obligations of the FHLB system. The FHLBs make loans (i.e., advances) to members in accordance with policies and procedures established by the FHLB and the boards of directors of each regional FHLB.

As a system member, according to currently existing policies and procedures, the Bank is entitled to borrow from the FHLB of its respective region and is required to own a certain amount of capital stock in the FHLB. The Bank is in compliance with the stock ownership rules with respect to such advances, commitments and letters of credit and home mortgage loans and similar obligations. All loans, advances and other extensions of credit made by the FHLB to the Bank are secured by a portion of the respective mortgage loan portfolio, certain other investments and the capital stock of the FHLB held by the Bank.

Anti-terrorism and Money Laundering Legislation. The Bank is subject to the Uniting and Strengthening America by Providing Appropriate Tools Required to Intercept and Obstruct Terrorism of 2001 (the "USA PATRIOT Act"), the Bank Secrecy Act and rules and regulations of the Office of Foreign Assets Control. These statutes and related rules and regulations impose requirements and limitations on specific financial transactions and account relationships intended to guard against money laundering and terrorism financing. The Bank has established a customer identification program pursuant to Section 326 of the USA PATRIOT Act and the Bank Secrecy Act, and otherwise has implemented policies and procedures intended to comply with the foregoing rules.

#### **PrimeLending**

PrimeLending and the Bank are subject to the rules and regulations of the CFPB, FHA, VA, the Federal National Mortgage Association, the Federal Home Loan Mortgage Corporation and Government National Mortgage Association with respect to originating, processing, selling and servicing mortgage loans and the issuance and sale of mortgage-backed securities. Those rules and regulations, among other things, prohibit discrimination and establish underwriting guidelines which include provisions for inspections and appraisals, require credit reports on prospective borrowers and fix maximum loan amounts, and, with respect to VA loans, fix maximum interest rates. Mortgage origination activities are subject to, among others, the Equal Credit Opportunity Act, Federal Truth-in-Lending Act, Secure and Fair Enforcement of Mortgage Licensing Act, Home Mortgage Disclosure Act, Fair Credit Reporting Act and the Real Estate Settlement Procedures Act and the regulations promulgated thereunder which, among other things, prohibit discrimination and require the disclosure of certain basic information to borrowers concerning credit terms and settlement costs. PrimeLending and the Bank are also subject to regulation by the Texas Department of Banking with respect to, among other things, the establishment of maximum origination fees on certain types of mortgage loan products. PrimeLending and the Bank are also subject to the provisions of the Dodd-Frank Act. Among other things, the Dodd-Frank Act established the CFPB and provides mortgage reform provisions regarding a customer's ability to repay, restrictions on variable-rate lending, loan officers' compensation, risk retention, and new disclosure requirements. The Dodd-Frank Act also clarifies that applicable state laws, rules and regulations related to the origination, processing, selling and servicing of mortgage loans continue to apply to PrimeLending. The additional regulatory requirements affecting our mortgage origination operations will result in increased compliance costs and may impact revenue.

On August 16, 2010, the Federal Reserve Board published a final rule on loan banker compensation, pursuant to the Dodd-Frank Act, which prohibits certain compensation payments to loan bankers and the practice of steering consumers to loans not in their interest when it will result in greater compensation for a loan banker. This final rule became effective on April 1, 2011, however, the Federal Reserve Board noted in the final rule that the CFPB may clarify the rule in the future pursuant to the CFPB's authority granted under the Dodd-Frank Act. In addition, the Dodd-Frank Act directed the Federal Reserve Board to promulgate regulations requiring lenders and securitizers to retain an economic interest in the credit risk relating to loans the lender sells and other asset-backed securities that the securitizer issues if the loans have not complied with the ability to repay standards spelled out in the Dodd-Frank Act and its implementing regulations. The risk retention requirement has not become effective to date but is expected to be 5%, subject to increase or decrease by regulation. Final regulations have not yet been issued.

On March 2, 2011, the Federal Reserve Board published a final rule implementing a provision in the Dodd-Frank Act that provides a separate, higher rate threshold for determining when the escrow requirements apply to higher-priced mortgage loans that exceed the maximum principal obligation eligible for purchase by Freddie Mac.

In January 2013, the CFPB published a series of very detailed and complex final rules that will impact mortgage origination and servicing once they become effective, generally in January 2014 unless noted below. Had these final rules not been published, many of the statutory requirements in Title XIV of the Dodd-Frank Act would have become effective on January 21, 2013 without any implementing regulations.

The final rules concerning mortgage origination and servicing address the following topics:

Ability to Repay. This final rule implements the Dodd-Frank Act provisions requiring that for residential mortgages, creditors must make a reasonable and good faith determination based on verified and documented information that the consumer has a reasonable ability to repay the loan according to its terms. The final rule also establishes a presumption of compliance with the ability to repay determination for a certain category of mortgages called "qualified mortgages" meeting a series of detailed requirements. The final rule also provides a rebuttable presumption for higher-priced mortgage loans.

High-Cost Mortgage. This final rule strengthens consumer protections for high-cost mortgages (generally bans balloon payments and prepayment penalties, subject to exceptions and bans or limits certain fees and practices) and requires consumers to receive information about homeownership counseling prior to taking out a high-cost mortgage.

Appraisals for High-Risk Mortgages. The final rule permits a creditor to extend a higher-priced (subprime) mortgage loan ("HPML) only if the following conditions are met (subject to exceptions): (i) the creditor obtains a written appraisal; (ii) the appraisal is performed by a certified or licensed appraiser; and (iii) the appraiser conducts a physical property visit of the interior of the property. The rule also requires that during the application process, the applicant receives a notice regarding the appraisal process and their right to receive a free copy of the appraisal.

Copies of Appraisals. This final rule amends Regulation B that implements the Equal Credit Opportunity Act. It requires a creditor to provide a free copy of appraisal or valuation reports prepared in connection with any closed-end loan secured by a first lien on a dwelling. The final rule requires notice to applicants of the right to receive copies of any appraisal or valuation reports and creditors must send copies of the reports whether or not the loan transaction is consummated. Creditors must provide the copies of the appraisal or valuation reports for free, however, the creditors may charge reasonable fees for the cost of the appraisal or valuation unless applicable law provides otherwise.

Escrow Requirements. This final rule implements Dodd-Frank Act changes that generally extend the required duration of an escrow account on certain higher-priced mortgage loans from a minimum of one year to a minimum of five years, subject to certain exemptions for loans made by certain creditors that operate predominantly in rural or underserved areas, as long as certain other criteria are met. This final rule is effective on June 1, 2013.

Servicing. Two final rules were published to implement laws to protect consumers from detrimental actions by mortgage servicers and to provide consumers with better tools and information when dealing with mortgage servicers. One final rule amends Regulation Z, which implements the Truth in Lending Act, and a second final rule amends Regulation X, which implements the Real Estate Settlement Procedures Act. The rules cover nine major topics implementing the Dodd-Frank Act provisions related to mortgage servicing. The final rules include a number of exemptions and other adjustments for small servicers, defined as servicers that service 5,000 or fewer mortgage loans and service only mortgage loans that they or an effiliate originated or own.

Mortgage Loan Originator Compensation. This final rule implements Dodd-Frank Act requirements, as well as revises and clarifies existing regulations and commentary on loan originator compensation. The rule also prohibits, among other things: (i) certain arbitration agreements; (ii) financing certain credit insurance in connection with a mortgage loan; (iii) compensation based on a term

of a transaction or a proxy for a term of a transaction; and (iv) dual compensation from a consumer and another person in connection with the transaction. The final rule also imposes a duty on individual loan officers, mortgage brokers and creditors to be "qualified" and, when applicable, registered or licensed to the extent required under applicable State and Federal law.

Additional rules and regulations are expected including risk retention rules which would require lenders and securitizers to retain an economic interest in the credit risk relating to loans the lender sells and other asset-backed securities that the securitizer issues if the loans have not complied with the ability to repay standards spelled out in the Dodd-Frank Act and its implementing regulations. The risk retention requirement has not become effective to date but is expected to be 5%, subject to increase or decrease by regulation. Any additional regulatory requirements affecting PrimeLending mortgage origination operations will result in increased compliance costs and may impact revenue.

#### **NLASCO**

NLASCO's insurance subsidiaries, NLIC and ASIC, are subject to regulation and supervision in each state where they are licensed to do business. This regulation and supervision is vested in state agencies having broad administrative power over the various aspects of the business of NLIC and ASIC.

State insurance holding company regulation. NLASCO controls two operating insurance companies, NLIC and ASIC, and is subject to the insurance holding company laws of Texas, the state in which those insurance companies are domiciled. These laws generally require NLASCO to register with the Texas Department of Insurance and periodically to furnish financial and other information about the operations of companies within its holding company structure. Generally under these laws, all transactions between an insurer and an affiliated company in its holding company structure, including sales, loans, reinsurance agreements and service agreements, must be fair and reasonable and, if satisfying a specified threshold amount or of a specified category, require prior notice and approval or non-objection by the Texas Department of Insurance.

National Association of Insurance Commissioners. The National Association of Insurance Commissioners, or NAIC, is a group consisting of state insurance commissioners that discuss issues and formulate policy with respect to regulation, reporting and accounting for insurance companies. Although the NAIC has no legislative authority and insurance companies are at all times subject to the laws of their respective domiciliary states and, to a lesser extent, other states in which they conduct business, the NAIC is influential in determining the form in which such laws are enacted. Certain Model Insurance Laws, Regulations and Guidelines, or Model Laws, have been promulgated by the NAIC as a minimum standard by which state regulatory systems and regulations are measured. Adoption of state laws that provide for substantially similar regulations to those described in the Model Laws is a requirement for accreditation by the NAIC.

The NAIC provides authoritative guidance to insurance regulators on current statutory accounting issues by promulgating and updating a codified set of statutory accounting practices in its Accounting Practices and Procedures Manual. The Texas Department of Insurance has generally adopted these codified statutory accounting practices.

Texas also has adopted laws substantially similar to the NAIC's risk based capital, or RBC laws, which require insurers to maintain minimum levels of capital based on their investments and operations. Domestic property and casualty insurers are required to report their RBC based on a formula that attempts to measure statutory capital and surplus needs based on the risks in the insurer's mix of products and investment portfolio. The formula is designed to allow the Texas Department of Insurance to identify potential inadequately capitalized companies. Under the formula, a company determines its RBC by taking into account certain risks related to its assets (including risks related to its investment portfolio and ceded reinsurance) and its liabilities (including underwriting risks related to the nature and experience of its insurance business). Among other requirements, an insurance company must maintain related to the nature and experience of its insurance business). Among other requirements, an insurance company must maintain capital and surplus of at least 200% of the RBC computed by the NAIC's RBC model (known as the "Authorized Control Level" of RBC). At December 31, 2012, NLIC and ASIC capital and surplus levels exceeded the minimum RBC requirements that would trigger regulatory attention. In their 2012 statutory financial statements, both NLIC and ASIC complied with the NAIC's RBC reporting requirements.

The NAIC's Insurance Regulatory Information System, or IRIS, was developed to assist state insurance departments in executing their statutory mandates to oversee the financial condition of insurance companies. IRIS identifies twelve industry ratios and specifies a range of "usual values" for each ratio. Departure from the usual values on four or more of these ratios can lead to inquiries from state insurance commissioners as to certain aspects of an insurer's business. For 2012, all ratios for both NLIC and ASIC were within the usual values, with two exceptions. Both companies fell below the indicated minimum investment yield range of 3%, with NLIC at 2.8% and ASIC at 1.9%, due to the concentration in cash at each company. We expect improvement in the yields at both companies as appropriate investment opportunities are identified. Additionally, NLIC's two-year operating ratio was calculated at 101%, which is above the threshold of 100%, primarily due to the weather events experienced over the past two year period.

The NAIC adopted an amendment to its "Model Audit Rule" in response to the passage of the Sarbanes-Oxley Act of 2002, or SOX. The amendment is effective for financial statements for accounting periods after January 1, 2010. This amendment addresses auditor independence, corporate governance and, most notably, the application of certain provisions of Section 404 of SOX regarding internal control reporting. The rules relating to internal controls apply to insurers with gross direct and assumed written premiums of domiciliary commissioner selects from among those identified as in hazardous condition, but exempts SOX compliant entities. Neither NLIC nor ASIC currently has direct and assumed written premiums of at least \$500 million, but it is conceivable that this may change in the future; however, NLASCO must be SOX compliant because it is wholly owned by HTH, a public company subject to SOX.

Legislative changes. From time to time, various regulatory and legislative changes have been, or are, proposed that would adversely affect the insurance industry. Among the proposals that have been, or are being, considered are the possible introduction of Federal regulation in addition to, or in lieu of, the current system of state regulation of insurers and proposals in various state legislatures (some of which proposals have been enacted) to conform portions of their insurance laws and regulations to various Model Laws adopted by the NAIC. NLASCO is unable to predict whether any of these laws and regulations will be adopted, the form in which any such laws and regulations would be adopted, or the effect, if any, these developments would have on its financial condition or results of operations.

In November 2002, in response to the tightening supply in certain insurance and reinsurance markets resulting from, among other things, the September 11, 2001 terrorist attacks, the Terrorism Risk Insurance Act, or TRIA, was enacted. TRIA was modified and extended by the Terrorism Risk Insurance Extension Act of 2005 and extended again by the Terrorism Risk Insurance Program Reauthorization Act of 2007. These Acts created a Federal Program designed to ensure the availability of commercial insurance coverage for terrorist acts in the United States. This Program helped the commercial property and casualty insurance industry cover claims related to terrorism-related losses and requires such companies to offer coverage for certain acts of terrorism. As a result, NLASCO is prohibited from adding certain terrorism exclusions to the policies written by its insurance company subsidiaries. The 2005 Act extended the Program through 2007, but eliminated commercial auto, farm-owners and certain other commercial coverages from its scope. The Reauthorization Act further extended the Program through December 31, 2014 and fixed the reimbursement percentage at 85% and the deductible at 20%. Although NLASCO is protected by federally funded terrorism reinsurance as provided for in the TRIA, there is a substantial deductible that must be met, the payment of which could have an adverse effect on its financial condition and results of operations. NLASCO's deductible under the Program was \$1.6 million for 2012 and is estimated to be \$1.7 million in 2013. Potential future changes to the TRIA could also adversely affect NLASCO by causing its reinsurers to increase prices or withdraw from certain markets where terrorism coverage is required. NLASCO had no terrorism-related losses in 2012.

State insurance regulations. State insurance authorities have broad powers to regulate U.S. insurance companies. The primary purposes of these powers are to promote insurer solvency and to protect individual policyholders. The extent of regulation varies, but generally has its source in statutes that delegate regulatory, supervisory and administrative power to state insurance departments. These powers relate to, among other things, licensing to transact business, accreditation of reinsurers, admittance of assets to statutory surplus, regulating unfair trade and claims practices, establishing actuarial requirements and solvency standards, regulating investments and dividends, and regulating policy forms, related materials and premium rates. State insurance laws and regulations require insurance companies to file financial statements prepared in accordance with accounting principles prescribed by insurance departments in states in which they conduct insurance business, and their operations are subject to examination by those departments.

As part of the broad authority that state insurance commissioners hold, they may impose periodic rules or regulations related to local issues or events. An example is the State of Louisiana's prohibition on the cancellation of policies for nonpayment of premium in the wake of Hurricane Katrina. Due to the extent of damage and displacement of people, inability of mail to reach policyholders and time following that named storm.

Periodic financial and market conduct examinations. The insurance departments in every state in which NLASCO's insurance companies do business may conduct on-site visits and examinations of its insurance companies at any time to review the insurance companies' financial condition, market conduct and relationships and transactions with affiliates. In addition, the Texas Department of Insurance will conduct comprehensive examinations of insurance companies domiciled in Texas every three to five years. Examinations are generally carried out in cooperation with the insurance departments of other licensing states under guidelines promulgated by the NAIC.

The Texas Department of Insurance completed their last examinations of NLIC and ASIC through December 31, 2010 in an examination report dated May 12, 2012. This examination report contained no information of any significant compliance issues and there is no indication of any significant changes to our financial statements as a result of the examination by the domiciliary state.

State dividend limitations. The Texas Department of Insurance must approve any dividend declared or paid by an insurance company domiciled in the state if the dividend, together with all dividends declared or distributed by that insurance company during the preceding twelve months, exceeds the greater of (1) 10% of its policyholders' surplus as of December 31 of the preceding year or (2) 100% of its net income for the preceding calendar year. The greater number is known as the insurer's extraordinary dividend limit. At December 31, 2012, the extraordinary dividend limit for NLIC and ASIC is \$9.5 million and \$2.6 million, respectively. In addition, NLASCO's insurance companies may only pay dividends out of their earned surplus.

Statutory accounting principles. Statutory accounting principles, or SAP, are a comprehensive basis of accounting developed to assist insurance regulators in monitoring and regulating the solvency of insurance companies. SAP rules are different from GAAP, and are intended to reflect a more conservative view of the insurer. SAP is primarily concerned with measuring an insurer's surplus to policyholders. Accordingly, SAP focuses on valuing assets and liabilities of insurers at financial reporting dates in accordance with insurance laws and regulatory provisions applicable in each insurer's domiciliary state.

While GAAP is concerned with a company's solvency, it also stresses other financial measurements, such as income and cash flows. Accordingly, GAAP gives more consideration to appropriate matching of revenues and expenses and accounting for management's stewardship of assets than does SAP. As a direct result, different amounts of assets and liabilities will be reflected in financial statements prepared in accordance with GAAP as opposed to SAP. SAP, as established by the NAIC and adopted by Texas regulators, statements the statutory surplus and statutory net income of the NLASCO insurance companies and, thus, determines the amount they have available to pay dividends.

Guaranty associations. In Texas, and in all of the jurisdictions in which NLIC and ASIC are, or in the future may be, licensed to transact business, there is a requirement that property and casualty insurers doing business within the jurisdiction must participate in guaranty associations, which are organized to pay limited covered benefits owed pursuant to insurance policies issued by impaired, insolvent or failed insurers. These associations levy assessments, up to prescribed limits, on all member insurers in a particular state on the basis of the proportionate share of the premiums written by member insurers in the lines of business in which the impaired, insolvent or failed insurer was engaged. States generally permit member insurers to recover assessments paid through full or partial premium tax offsets.

NLASCO did not incur any levies in 2012, 2011 or 2010. Property and casualty insurance company insolvencies or failures may, however, result in additional guaranty fund assessments at some future date. At this time NLASCO is unable to determine the impact, if any, that these assessments may have on its financial condition or results of operations. NLASCO has established liabilities for guaranty fund assessments with respect to insurers that are currently subject to insolvency proceedings.

National Flood Insurance Program. NLASCO voluntarily participates as a Write Your Own carrier in the National Flood Insurance Program, or NFIP. The NFIP is administered and regulated by the Federal Emergency Management Agency (FEMA). NLASCO operates as a fiscal agent of the Federal government in the selling and administering of the Standard Flood Insurance Policy. This involves writing the policy, the collection of premiums and the paying of covered claims. All pricing is set by FEMA and all collections are made by the Company.

The Company cedes 100% of the policies written by the Company on the Standard Flood Insurance Policy to FEMA; however, if FEMA were unable to perform, the Company would have a legal obligation to the policyholders. The terms of the reinsurance agreement are standard terms, which require the Company to maintain its rating criteria, determine policyholder eligibility, issue policies on the Company's paper, endorse and cancel policies, collect from insureds and process claims. NLASCO receives ceding commissions from NFIP for underwriting administration, claims management, commission and adjuster fees.

Participation in involuntary risk plans. NLASCO's insurance companies are required to participate in residual market or involuntary risk plans in various states where they are licensed that provide insurance to individuals or entities that otherwise would be unable to purchase coverage from private insurers. If these plans experience losses in excess of their capitalization, they may assess participating insurers for proportionate shares of their financial deficit. These plans include the Georgia Underwriting Association, Texas FAIR Plan Association, Texas Windstorm Insurance Agency, or TWIA, the Louisiana Citizens Property Insurance Corporation, the Mississippi Residential Property Insurance Underwriting Association and the Mississippi Windstorm Underwriting Association. For example in 2005, following Hurricanes Katrina and Rita, the above plans levied collective assessments totaling \$10.4 million on NLASCO's insurance subsidiaries. Additional assessments, including emergency assessments, may follow. In some of these instances, NLASCO's insurance companies should be able to recover these assessments through policyholder surcharges, higher rates or reinsurance. The ultimate impact hurricanes have on the Texas and Louisiana facilities is currently uncertain and future assessments can occur whenever the involuntary facilities experience financial deficits.

Other. Insurance activities are subject to state insurance laws and regulations as determined by the particular insurance commissioner for each state in accordance with the McCarran-Ferguson Act, as well as subject to the Gramm-Leach-Bliley Act and the privacy regulations promulgated by the Federal Trade Commission.

Changes in any of the laws governing our conduct could have an adverse impact on our ability to conduct our business or could materially affect our financial position, operating income, expense or cash flow.

#### First Southwest

FSC is a broker-dealer registered with the SEC, FINRA, all 50 U.S. states, the District of Columbia and Puerto Rico. Much of the regulation of broker-dealers, however, has been delegated to self-regulatory organizations, principally FINRA, the Municipal Securities Rulemaking Board and national securities exchanges. These self-regulatory organizations adopt rules (which are subject to approval by the SEC) for governing its members and the industry. Broker-dealers are also subject to the laws and rules of the states in which a broker-dealer conducts business. FSC is a member of, and is primarily subject to regulation, supervision and regular examination by, FINRA.

The regulations to which broker-dealers are subject cover all aspects of the securities business, including sales and trade practices, capital structure, record keeping and the conduct of registered persons, directors, officers and employees. Broker-dealers are also subject to the privacy and anti-money laundering laws and regulations discussed previously. Additional legislation, changes in rules promulgated by the SEC and by self-regulatory organizations or changes in the interpretation or enforcement of existing laws and rules often directly affect the method of operation and profitability of broker-dealers. The SEC, the self-regulatory organizations and states may conduct administrative and enforcement proceedings that can result in censure, fine, suspension or expulsion of a broker-dealer, its registered persons, officers or employees. The principal purpose of regulation and discipline of broker-dealers is the protection of customers and the securities markets rather than protection of creditors and stockholders of broker-dealers.

Limitation on Businesses. The businesses that FSC may conduct are limited by its agreements with, and its oversight by, FINRA and by federal and state law. Participation in new business lines, including trading of new products or participation on new exchanges or in new countries often requires governmental and/or exchange approvals, which may take significant time and resources. In addition, FSC is an operating subsidiary of the Bank, which means its activities are further limited by those that are permissible for the Bank. As a result, FSC may be prevented from entering new businesses that may be profitable in a timely manner, if at all.

Net Capital Requirements. The SEC, FINRA and various other regulatory authorities have stringent rules and regulations with respect to the maintenance of specific levels of net capital by regulated entities. Rule 15c3-1 of the Exchange Act (the "Net Capital Rule") requires that a broker-dealer maintain minimum net capital. Generally, a broker-dealer's net capital is net worth plus qualified subordinated debt less deductions for non-allowable (or non-liquid) assets and other adjustments and operational charges. At December 31, 2012, FSC was in compliance with applicable net capital requirements.

The SEC and FINRA impose rules that require notification when net capital falls below certain predefined criteria. These rules also dictate the ratio of debt-to-equity in the regulatory capital composition of a broker-dealer, and constrain the ability of a broker-dealer to expand its business under certain circumstances. If a broker-dealer fails to maintain the required net capital, it may be subject to suspension or revocation of registration by the SEC or applicable regulatory authorities, and suspension or expulsion by these regulators could ultimately lead to the broker-dealer's liquidation. Additionally, the Net Capital Rule and certain FINRA rules impose requirements that may have the effect of prohibiting a broker-dealer from distributing or withdrawing capital and requiring prior notice to and approval from the SEC and FINRA for certain capital withdrawals.

Securities Investor Protection Corporation. FSC is required by federal law to belong to the SIPC, whose primary function is to provide financial protection for the customers of failing brokerage firms. SIPC provides protection for clients up to \$500,000, of which a maximum of \$250,000 may be in cash.

Changing Regulatory Environment. The regulatory environment in which FSC operates is subject to frequent change. Its business, financial condition and operating results may be adversely affected as a result of new or revised legislation or regulations imposed by the U.S. Congress, the SEC or other U.S. and state governmental regulatory authorities, or FINRA. FSC's business, financial condition and operating results also may be adversely affected by changes in the interpretation and enforcement of existing laws and rules by these governmental and regulatory authorities. In the current era of heightened regulation of financial institutions, FSC can expect to incur increasing compliance costs, along with the industry as a whole.

#### Item 1A. Risk Factors.

#### **Risks Related to our Business**

# We may fail to realize all of the anticipated benefits of our recent Merger with PlainsCapital.

On November 30, 2012, we acquired PlainsCapital pursuant to the Merger. The success of the Merger will depend, in part, on our ability to successfully combine PlainsCapital Corporation's business with our own. We expect to incur substantial expenses in connection with the integration of the business, operations, networks, systems, technologies, policies and procedures of the two previously independent companies. Achieving the anticipated cost savings and financial benefits of the Merger will depend in part on whether we integrate PlainsCapital Corporation's businesses in an efficient and effective manner. It is possible that the integration process could result in the loss of key employees, the disruption of ongoing business or inconsistencies in standards, controls, procedures and policies that adversely affect our ability to maintain relationships with clients, customers, depositors and employees. In addition, the integration of certain operations will require the dedication of significant management resources, which may temporarily distract management's attention from our day-to-day business. Any inability to realize the full extent, or any, of the anticipated cost savings and financial benefits of the Merger, as well as any delays encountered in the integration process, could have an adverse effect on our business and results of operations, which could affect our financial condition and cause a decrease in our earnings per share or decrease or delay the expected accretive effect of the Merger and contribute to a decrease in the price of our common stock.

# An adverse change in real estate market values may result in losses in our banking segment and otherwise adversely affect our profitability.

At December 31, 2012, approximately 29% of the loan portfolio of our banking segment was comprised of loans with real estate as the primary component of collateral. The real estate collateral in each case provides an alternate source of repayment in the event of default by the borrower and may deteriorate in value during the time the credit is extended. A decline in real estate values generally and in Texas specifically could impair the value of our collateral and our ability to sell the collateral upon any foreclosure. In the event of a default with respect to any of these loans, the amounts we receive upon sale of the collateral may be insufficient to recover the outstanding principal and interest on the loan. As a result, our profitability and financial condition may be adversely affected by a decrease in real estate market values.

# If our allowance for loan losses is insufficient to cover actual loan losses, our banking segment earnings will be adversely affected.

As a lender, we are exposed to the risk that we could sustain losses because our borrowers may not repay their loans in accordance with the terms of their loans. We have historically accounted for this risk by maintaining an allowance for loan losses in an amount intended to cover Bank management's estimate of losses inherent in the loan portfolio. As a result of the Merger, we were required under GAAP to estimate the fair value of the loan portfolio after the consummation of the Merger and write-down the recorded value of the portfolio to that estimate. For most loans, this process was accomplished by computing the net present value of estimated cash flows to be received from borrowers of these loans. PlainsCapital's allowance for loan losses that had been maintained prior to the Merger was eliminated in this accounting process. A new allowance for loan losses has been established for loans made subsequent to consummation of the Merger and for any subsequent decrease in the estimate of cash flows to be received from the loans held at the time of the Merger.

The estimate of fair value as of the consummation of the Merger was based on economic conditions at such time and on Bank management's projections concerning both future economic conditions and the ability of the Bank's borrowers to continue to repay their loans. If management's assumptions and projections prove to be incorrect, however, the estimate of fair value may be higher than the actual fair value and we may suffer losses in excess of those estimated. Further, the allowance for loan losses established for new loans or for revised estimates may prove to be inadequate to cover actual losses, especially if economic conditions worsen.

While management will endeavor to estimate the allowance to cover anticipated losses, no underwriting and credit monitoring policies and procedures that we could adopt to address credit risk could provide complete assurance that we will not incur unexpected losses. These losses could have a material adverse effect on our business, financial condition, results of operations and cash flows. In addition, federal regulators periodically evaluate the adequacy of the allowance for loan losses and may require us to increase its provision for loan losses or recognize further loan charge-offs based on judgments different from those of our Bank management.

# Our geographic concentration may magnify the adverse effects and consequences of any regional or local economic downturn.

We conduct our banking operations primarily in Texas. Substantially all of the real estate loans in our loan portfolio are secured by properties located in Texas, with more than 82% secured by properties located in the Dallas/Fort Worth and Austin/San Antonio markets at December 31, 2012. Adverse economic conditions in Texas may result in a reduction in the value of the collateral securing

these loans. Likewise, substantially all of the real estate loans in our loan portfolio are made to borrowers who live and conduct business in Texas. In addition, mortgage origination fee income is dependent to a significant degree on economic conditions in Texas and California. During 2012, approximately 21% and 17% by dollar volume of our mortgage loans originated were collateralized by properties located in Texas and California, respectively. Texas insureds accounted for approximately 70% and 73% of our insurance segment's gross premiums written in 2012 and 2011, respectively. Any regional or local economic downturn that affects Texas or, to a lesser extent, California, may affect us and our profitability more significantly and more adversely than our competitors that are less geographically concentrated.

# Our geographic concentration may also exacerbate the adverse effects on our insurance segment of inherently unpredictable catastrophic events.

Our insurance segment expects to have large aggregate exposures to inherently unpredictable natural and man-made disasters of great severity, such as hurricanes, hail, tornados, windstorms, wildfires and acts of terrorism. Hurricanes Ike, Katrina and Rita highlighted the challenges inherent in predicting the impact of catastrophic events. The catastrophe models utilized by our insurance segment to assess its probable maximum insurance losses generally failed to adequately project the financial impact of these hurricanes. Although our insurance segment may attempt to exclude certain losses, such as terrorism and other similar risks, from some coverage that our insurance segment writes, it may be prohibited from, or may not be successful in, doing so. The occurrence of losses from catastrophic events may have a material adverse effect on our insurance segment's ability to write new business and on its financial condition and results of operations. Increases in the values and geographic concentrations of policyholder property and the effects of inflation have resulted in increased severity of industry losses in recent years, and our insurance segment expects that these factors will increase the severity of losses in the future. Factors that may influence our insurance segment's exposure to losses from these types of events, in addition to the routine adjustment of losses, include, among others:

- exhaustion of reinsurance coverage;
- increases in reinsurance rates;
- unanticipated litigation expenses;
- unrecoverability of ceded losses;
- impact on independent agent operations and future premium income in areas affected by catastrophic events;
- unanticipated expansion of policy coverage or reduction of premium due to regulatory, legislative and/or judicial action following a catastrophic event; and
- unanticipated demand surge related to other recent catastrophic events.

Our insurance segment writes insurance primarily in the states of Texas, Arizona, Tennessee, Oklahoma, Georgia and Louisiana. In 2012, Texas accounted for 69.5%, Arizona accounted for 8.2%, Oklahoma accounted for 9.0%, Tennessee accounted for 6.2%, Georgia accounted for 3.2%, and Louisiana accounted for 1.8% of our premiums. As a result, a single catastrophe, destructive weather pattern, wildfire, terrorist attack, regulatory development or other condition or general economic trend affecting these regions or significant portions of these regions could adversely affect our insurance segment's financial condition and results of operations more significantly than other insurance companies that conduct business across a broader geographic area. Although our insurance segment purchases catastrophe reinsurance to limit its exposure to these types of catastrophes, in the event of one or more major catastrophes resulting in losses to it in excess of \$170.0 million, our insurance segment's losses would exceed the limits of its reinsurance coverage.

# Our business is subject to interest rate risk, and fluctuations in interest rates may adversely affect our earnings, capital levels and overall results.

The majority of our assets are monetary in nature and, as a result, we are subject to significant risk from changes in interest rates. Changes in interest rates may impact our net interest income in our banking segment as well as the valuation of our assets and liabilities in each of our segments. Earnings in our banking segment are significantly dependent on our net interest income, which is the difference between interest income on interest-earning assets, such as loans and securities, and interest expense on interest-bearing liabilities, such as deposits and borrowings. We expect to periodically experience "gaps" in the interest rate sensitivities of our banking segment's assets and liabilities, meaning that either our interest-bearing liabilities will be more sensitive to changes in market interest rates than our interest-earning assets, or vice versa. In either event, if market interest rates should move contrary to our position, this "gap" may work against us, and our earnings may be adversely affected.

An increase in the general level of interest rates may also, among other things, adversely affect the demand for loans and our ability to originate loans. In particular, if mortgage interest rates increase, the demand for residential mortgage loans and the refinancing of residential mortgage loans will likely decrease, which will have an adverse effect on our income generated from mortgage origination activities. Conversely, a decrease in the general level of interest rates, among other things, may lead to prepayments on our loan and mortgage-backed securities portfolios and increased competition for deposits. Accordingly, changes in the general level of market interest rates may adversely affect our net yield on interest-earning assets, loan origination volume and our overall results.

Our insurance segment invested over 91% of its invested assets in fixed maturity assets such as bonds and mortgage-backed securities during the year ended December 31, 2012. Because bond trading prices decrease as interest rates rise, a significant increase in interest rates could have a material adverse effect on our insurance segment's financial condition and results of operations. On the other hand, decreases in interest rates could have an adverse effect on our insurance segment's investment income and results of operations. For example, if interest rates decline, investment of new premiums received and funds reinvested will earn less. Additionally, mortgage-backed securities typically are prepaid more quickly when interest rates fall and the holder must reinvest the proceeds at lower interest rates. In periods of increasing interest rates, mortgage-backed securities typically are prepaid more slowly, which may require our insurance segment to receive interest payments that are below the then prevailing interest rates for longer time periods than expected.

Market interest rates are affected by many factors outside of our control, including inflation, recession, unemployment, money supply, international disorder and instability in domestic and foreign financial markets. We may not be able to accurately predict the likelihood, nature and magnitude of such changes or how and to what extent such changes may affect our business. We also may not be able to adequately prepare for, or compensate for, the consequences of such changes. Any failure to predict and prepare for changes in interest rates, or adjust for the consequences of these changes, may adversely affect our earnings and capital levels and overall results of operations.

# The investment performance of our insurance segment has suffered, and may further suffer, as a result of adverse capital market developments and other factors, which affect its financial results.

Our insurance segment invests the premiums it receives from policyholders until they are needed to pay policyholder claims or other expenses. At December 31, 2012, our insurance segment's invested assets consisted of \$134.1 million in fixed maturity securities and \$12.6 million in equity securities. During the year ended December 31, 2012, our insurance segment realized \$6.3 million of net investment income, representing 3.9% of our insurance segment's total revenues. Although our insurance segment's investment policies stress diversification of risks, conservation of principal and liquidity, its investments are subject to a variety of investment risks, including those relating to general economic conditions, market volatility, interest rate fluctuations, liquidity risk and credit and default risk. In particular, the volatility of our insurance segment's claims may force it to liquidate securities, which may cause it to incur capital losses. If our insurance segment's investment portfolio is not appropriately matched with its insurance liabilities, it may be forced to liquidate investments prior to maturity at a significant loss to cover these liabilities. In addition, if we experience market disruption and volatility, such as that experienced in 2009 and 2010, we may experience additional losses on our investments and reductions in our earnings. Investment losses could significantly decrease the asset base and statutory surplus of our insurance segment, thereby adversely affecting its ability to conduct business and potentially its A.M. Best financial strength rating.

# Our banking segment is subject to funding risks associated with its high deposit concentration and reliance on brokered deposits.

At December 31, 2012, our fifteen largest depositors, excluding First Southwest, our indirect wholly owned subsidiary, accounted for 19.2% of our total deposits, and our five largest depositors, excluding First Southwest, accounted for 11.2% of our total deposits. Brokered deposits at December 31, 2012 accounted for 10.3% of our total deposits. The loss of one or more of our largest Bank customers, a significant decline in our deposit balances due to ordinary course fluctuations related to these customers' businesses, or the loss of a significant amount of our brokered deposits could adversely affect our liquidity. Additionally, such circumstances could require us to raise deposit rates in an attempt to attract new deposits, or purchase federal funds or borrow funds on a short-term basis at higher rates, which would adversely affect our results of operations. Under applicable regulations, if the Bank were no longer "well capitalized," the Bank would not be able to accept brokered deposits without the approval of the FDIC.

## We are heavily dependent on dividends from our subsidiaries.

We are a financial holding company engaged in the business of managing, controlling and operating our subsidiaries, including NLASCO and its two insurance company subsidiaries, NLIC and ASIC, as well as the Bank and the Bank's subsidiaries, PrimeLending and First Southwest. We conduct no material business or other activity other than activities incidental to holding stock in NLASCO and the Bank. As a result, we rely substantially on the profitability of, and dividends from, these subsidiaries to pay our operating expenses, to satisfy our obligations and to pay dividends on our preferred stock. As with most financial institutions, the profitability of the Bank is subject to the fluctuating cost and availability of money, changes in interest rates and in economic conditions in general. PrimeLending and First Southwest contribute to the Bank's profitability and, in turn, on its ability to pay dividends to us. If the Bank, however, is unable to make cash distributions to us, then we may also be unable to obtain funds from PrimeLending and First Southwest, and we may be unable to satisfy our obligations or make distributions on our preferred stock.

Likewise, our insurance segment also operates as a holding company. Dividends and other permitted payments from its operating subsidiaries are expected to be its primary source of funds to meet ongoing cash requirements, including any future debt service payments and other expenses, and to pay dividends, if any, to us. NLIC and ASIC are subject to significant regulatory restrictions and

limitations under debt agreements limiting their ability to declare and pay dividends, including the indenture governing NLASCO's LIBOR plus 3.40% notes due 2035 and the surplus indentures governing NLIC's two LIBOR plus 4.10% and 4.05% notes due 2033 and ASIC's LIBOR plus 4.05% notes due 2034. Together these restrictions could, in turn, limit NLASCO's ability to pay dividends.

# We are subject to extensive supervision and regulation that could restrict our activities and impose financial requirements or limitations on the conduct of our business and limit our ability to generate income.

We are subject to extensive federal and state regulation and supervision, including that of the Federal Reserve Board, the Texas Department of Banking, the Texas Department of Insurance, the FDIC, the CFPB, the SEC and FINRA. Banking regulations are primarily intended to protect depositors' funds, federal deposit insurance funds and the banking system as a whole, not stockholders. Insurance regulations promulgated by state insurance departments are primarily intended to protect policyholders rather than stockholders. Likewise, regulations promulgated by FINRA are primarily intended to protect customers of broker-dealer businesses rather than stockholders.

These regulations affect our lending practices, capital structure, capital requirements, investment practices, dividend policy and growth, among other things. Failure to comply with laws, regulations or policies could result in damages, civil money penalties or reputational damage, as well as sanctions and supervisory actions by regulatory agencies that could subject us to significant restrictions on our business and our ability to expand through acquisitions or branching. While we have implemented policies and procedures designed to prevent any such violations of laws and regulations, such violations may occur from time to time, which could have a material adverse effect on our financial condition and results of operations.

The U.S. Congress and federal regulatory agencies frequently revise banking and securities laws, regulations and policies. On July 21, 2010, President Obama signed into law the Dodd-Frank Act, which significantly alters the regulation of financial institutions and the financial services industry. The Dodd-Frank Act establishes the CFPB and requires the CFPB and other federal agencies to implement many provisions of the Dodd-Frank Act. We expect that several aspects of the Dodd-Frank Act may affect our business, including, without limitation, increased capital requirements, increased mortgage regulation, restrictions on proprietary trading in securities, restrictions on investments in hedge funds and private equity funds, executive compensation restrictions and disclosure and reporting requirements. At this time, it is difficult to predict the extent to which the Dodd-Frank Act or the resulting rules and regulations will affect our business. Compliance with these new laws and regulations likely will result in additional costs, which could be significant and may adversely impact our results of operations, financial condition, and liquidity.

During the fourth quarter of 2011, the Bank received a "satisfactory" CRA rating in connection with its most-recent CRA Performance Evaluation. A CRA rating of less than "satisfactory" adversely affects a bank's ability to establish new branches and impairs a bank's ability to commence new activities that are "financial in nature" or acquire companies engaged in these activities. Other regulatory exam ratings or findings also may otherwise impact our ability to branch, commence new activities or make acquisitions.

We cannot predict whether or in what form any other proposed regulations or statutes will be adopted or the extent to which our business may be affected by any new regulation or statute. Such changes could subject our business to additional costs, limit the types of financial services and products we may offer and increase the ability of non-banks to offer competing financial services and products, among other things.

We may be unable to increase or maintain our level of qualified small business lending from our banking segment, which could subject us to higher dividend rates on our outstanding preferred stock.

We sold \$114.1 million of our Series B Preferred Stock to the Secretary of the United States Treasury Department ("Treasury") pursuant to the SBLF. The SBLF encourages participant banks to increase their lending to small businesses by offering banks reduced dividend rates on the senior preferred shares they issued to the Secretary of the Treasury if they meet certain thresholds of increased small business lending. We could become subject to higher dividend rates and penalties in the future depending upon our future level of qualified lending to small businesses relative to our defined "baseline" level. Until December 31, 2013, the dividend rate we pay on any outstanding shares of Series B Preferred Stock will fluctuate on a quarterly basis between one percent (1%) and five percent (5%) per annum, based upon changes in the level of qualified small business lending by the Bank measured against the Baseline. From January 1, 2014 through March 26, 2016, if we have not sufficiently increased our small business lending we may become subject to a dividend rate as high as seven percent (7%) per annum, and may be required to pay a dividend rate penalty of 0.5% per quarter. Beginning March 27, 2016, the dividend rate on any outstanding shares of Series B Preferred Stock will be fixed at nine percent (9%) per annum. The future demands for additional lending are unclear and uncertain, and our ability to make qualifying small business loans depends on a number of factors, many of which may be outside of our control. These factors include, among other things, general economic conditions, demand for loans, the effectiveness of our marketing efforts, the ability of borrowers to meet our lending standards, competition from other lenders, the lending policies of our competitors and regulatory restrictions. If we fail to maintain or increase our level of qualified small business lending from our Baseline, the resulting increase in the dividend rate on the Series B Preferred Stock could increase our cost of capital and adversely affect our results of operations and financial condition.

### Our mortgage origination segment is subject to investment risk on loans that it originates.

We intend to sell, and not hold for investment, substantially all residential mortgage loans that we originate through PrimeLending. At times, however, we may originate a loan or execute an interest rate lock commitment ("IRLC") with a customer pursuant to which we agree to originate a mortgage loan on a future date at an agreed-upon interest rate without having identified a purchaser for such loan or the loan underlying such IRLC. An identified purchaser may also decline to purchase a loan for a variety of reasons. In these instances, we will bear interest rate risk on an IRLC until, and unless, we are able to find a buyer for the loan underlying such IRLC and the risk of investment on a loan until, and unless, we are able to find a buyer for such loan. In addition, if a customer defaults on a mortgage payment shortly after the loan is originated, the purchaser of the loan may have a put right, whereby the purchaser can require us to repurchase the loan at the full amount that it paid. During periods of market downturn, we have at times chosen to hold mortgage loans when the identified purchasers have declined to purchase such loans because we could not obtain an acceptable substitute bid price for such loan. The failure of mortgage loans that we hold on our books to perform adequately could have a material adverse effect on our financial condition, liquidity and results of operations.

Our financial advisory business is subject to various risks associated with the securities industry, particularly those impacting the public finance industry.

Our financial advisory business is subject to uncertainties that are common in the securities industry. These uncertainties include:

- intense competition in the public finance and other sectors of the securities industry;
- the volatility of domestic and international financial, bond and stock markets;
- extensive governmental regulation;
- litigation; and
- substantial fluctuations in the volume and price level of securities.

As a result, the revenues and operating results of our financial advisory segment may vary significantly from quarter to quarter and from year to year. Unfavorable financial or economic conditions could reduce the number and size of transactions in which we provide financial advisory, underwriting and other services. Disruptions in fixed income and equity markets could lead to a decline in the volume of transactions executed for customers and therefore, to declines in revenues from commissions and clearing services. First Southwest is much smaller and has much less capital than many competitors in the securities industry. In addition, First Southwest is an operating subsidiary of the Bank, which means that its activities are limited to those that are permissible for the Bank.

## We ultimately may write-off goodwill and other intangible assets resulting from our acquisitions of NLASCO and PlainsCapital.

As a result of purchase accounting for our acquisitions of NLASCO and PlainsCapital, our consolidated balance sheet at December 31, 2012, contained goodwill and other intangible assets aggregating \$331.5 million. On an ongoing basis, we evaluate whether facts and circumstances indicate any impairment of value of intangible assets. As circumstances change, the value of these intangible assets may not be realized by us. If we determine that a material impairment has occurred, we will be required to write-off the impaired portion of intangible assets, which could have a material adverse effect on our results of operations in the period in which the write-off occurs.

The accuracy of our financial statements and related disclosures could be affected if we are exposed to actual conditions different from the judgments, assumptions or estimates used in our critical accounting policies.

The preparation of financial statements and related disclosure in conformity with GAAP requires us to make judgments, assumptions and estimates that affect the amounts reported in our consolidated financial statements and accompanying notes. Our critical accounting policies, which are included in this Annual Report, describe those significant accounting policies and methods used in the preparation of our consolidated financial statements that are considered "critical" by us because they require judgments, assumptions and estimates that materially impact our consolidated financial statements and related disclosures. As a result, if future events differ significantly from the judgments, assumptions and estimates in our critical accounting policies, such events or assumptions could have a material impact on our audited consolidated financial statements and related disclosures.

We are dependent on our management team, and the loss of our senior executive officers or other key employees could impair our relationship with customers and adversely affect our business and financial results.

Our success is dependent, to a large degree, upon the continued service and skills of our existing management team and other key employees with long-term customer relationships. Our business and growth strategies are built primarily upon our ability to retain employees with experience and business relationships within their respective segments. The loss of one or more of these key personnel

could have an adverse impact on our business because of their skills, knowledge of the market, years of industry experience and the difficulty of finding qualified replacement personnel. In addition, we currently do not have non-competition agreements with certain members of management and other key employees. If any of these personnel were to leave and compete with us, our business, financial condition, results of operations and growth could suffer.

## A decline in the market for advisory services could adversely affect our business and results of operations.

Our financial advisory segment has historically earned a significant portion of its revenues from advisory fees paid to it by its clients, in large part upon the successful completion of the client's transaction. Financial advisory revenues from the public finance group of First Southwest represented the largest component of our financial advisory segment's net revenues for the year ended December 31, 2012. Unlike other investment banks, First Southwest earns most of its revenues from its advisory fees and, to a lesser extent, from other business activities such as commissions and underwriting. New issuances in the municipal market by cities, counties, school districts, state and other governmental agencies, airports, healthcare institutions, institutions of higher education and other clients that First Southwest's public finance group serves can be subject to significant fluctuations based on by factors such as changes in interest rates, property tax bases, budget pressures on certain issuers caused by uncertain economic times and other factors. We expect that the reliance of our financial advisory segment on advisory fees will continue for the foreseeable future, and a decline in public finance advisory engagements or the market for advisory services generally would have an adverse effect on our business and results of operations.

# Negative publicity regarding us, or financial institutions in general, could damage our reputation and adversely impact our business and results of operations.

Our ability to attract and retain customers and conduct our business could be adversely affected to the extent our reputation is damaged. Reputational risk, or the risk to our business, earnings and capital from negative public opinion regarding our company, or financial institutions in general, is inherent in our business. Adverse perceptions concerning our reputation could lead to difficulties in generating and maintaining accounts as well as in financing them. In particular, negative perceptions concerning our reputation could lead to decreases in the level of deposits that consumer and commercial customers and potential customers choose to maintain with us. Negative public opinion could result from actual or alleged conduct in any number of activities or circumstances, including lending or foreclosure practices; sales practices; corporate governance and potential conflicts of interest; ethical failures or fraud, including alleged deceptive or unfair lending or pricing practices; regulatory compliance; protection of customer information; cyber-attacks, whether actual, threatened, or perceived; negative news about us or the financial institutions industry generally; general company performance; or from actions taken by government regulators and community organizations in response to such activities or circumstances. Furthermore, our failure to address, or the perception that we have failed to address, these issues appropriately could impact our ability to keep and attract customers and/or employees and could expose us to litigation and/or regulatory action, which could have an adverse effect on our business and results of operations.

Our operational systems and networks have been, and will continue to be, subject to an increasing risk of continually evolving cybersecurity or other technological risks, which could result in a loss of customer business, financial liability, regulatory penalties, damage to our reputation or the disclosure of confidential information.

We rely heavily on communications and information systems to conduct our business and maintain the security of confidential information and complex transactions, which subjects us to an increasing risk of cyber incidents from these activities due to a combination of new technologies and the increasing use of the Internet to conduct financial transactions, as well as a potential failure of interruption or breach in the security of these systems, including those that could result from attacks or planned changes, upgrades and maintenance of these systems. Such cyber incidents could result in failures or disruptions in our customer relationship management, securities trading, general ledger, deposits, computer systems, electronic underwriting servicing or loan origination systems. Third parties with which we do business may also be sources of cybersecurity or other technological risks.

Although we devote significant resources to maintain and regularly upgrade our systems and networks with measures such as intrusion and detection prevention systems and monitoring firewalls to safeguard critical business applications, there is no guarantee that these measures or any other measures can provide absolute security. Our computer systems, software and networks may be adversely affected by cyber incidents such as unauthorized access; loss or destruction of data (including confidential client information); account takeovers; unavailability of service; computer viruses or other malicious code; cyber attacks; and other events. These threats may derive from human error, fraud or malice on the part of employees or third parties, or may result from accidental technological failure. Additional challenges are posed by external extremist parties, including foreign state actors, in some circumstances, as a means to promote political ends. If one or more of these events occurs, it could result in the disclosure of confidential client information, damage to our reputation with our clients and the market, customer dissatisfaction, additional costs such as repairing systems or adding new personnel or protection technologies, regulatory penalties, exposure to litigation and other financial losses to both us and our clients and customers. Such events could also cause interruptions or malfunctions in our operations.

We have been the subject of denial of services attacks from external sources that have limited or interrupted the availability of our online banking services. Although to date we are not aware of any material losses relating to cyber attacks or other information security breaches, we may suffer such losses in the future. We have taken steps to improve and upgrade the security of our systems in response to such threats, such incidents could occur again, but they could occur more frequently or on a more significant scale.

We face strong competition from other financial institutions and financial service and insurance companies, which may adversely affect our operations and financial condition.

Our banking and mortgage origination businesses face vigorous competition from banks and other financial institutions, including savings and loan associations, savings banks, finance companies and credit unions. A number of these banks and other financial institutions have substantially greater resources and lending limits, larger branch systems and a wider array of banking services than we do. We also compete with other providers of financial services, such as money market mutual funds, brokerage firms, consumer finance companies, insurance companies and governmental organizations, each of which may offer more favorable financing than we are able to provide. In addition, some of our non-bank competitors are not subject to the same extensive regulations that govern us. The banking business in Texas, particularly in the Austin, Dallas/Fort Worth, Lubbock and San Antonio metropolitan and surrounding areas, has become increasingly competitive over the past several years, and we expect the level of competition we face to further increase. Our profitability depends on our ability to compete effectively in these markets. This competition may reduce or limit our margins on banking services, reduce our market share and adversely affect our results of operations and financial condition.

The insurance industry also is highly competitive and has, historically, been characterized by periods of significant price competition, alternating with periods of greater pricing discipline during which competitors focus on other factors. In the current market environment, competition in our insurance business' industry is based primarily on products offered, service, experience, the strength of agent and policyholder relationships, reputation, speed and accuracy of claims payment, perceived financial strength, ratings, scope of business, commissions paid and policy and contract terms and conditions. Our insurance business competes with many other insurers, including large national companies who have greater financial, marketing and management resources than our insurance segment. Many of these competitors also have better ratings and market recognition than our insurance business. Our insurance segment seeks to distinguish itself from its competitors by providing a broad product line and targeting those market segments that provide the best opportunity to earn an underwriting profit.

In addition, a number of new, proposed or potential industry developments also could increase competition in our insurance business' industry. These developments include changes in practices and other effects caused by the Internet (including direct marketing campaigns by our insurance segment's competitors in established and new geographic markets), which have led to greater competition in the insurance business and increased expectations for customer service. These developments could prevent our insurance business from expanding its book of business. Our insurance business also faces competition from new entrants into the insurance market. New entrants do not have historic claims or losses to address and, therefore, may be able to price policies on a basis that is not favorable to our insurance business. New competition could reduce the demand for our insurance segment's insurance products, which could have a material adverse effect on its financial condition and results of operations.

The financial advisory and investment banking industries also are intensely competitive industries and will likely remain competitive. Our financial advisory business competes directly with numerous other financial advisory and investment banking firms, brokerdealers and banks, including large national and major regional firms and smaller niche companies, some of whom are not brokerdealers and, therefore, not subject to the broker-dealer regulatory framework. In addition to competition from firms currently in the industry, there has been increasing competition from others offering financial services, including automated trading and other services based on technological innovations. Our financial advisory business competes on the basis of a number of factors, including the quality of advice and service, innovation, reputation and price. Many of our financial advisory segment's competitors in the investment banking industry have a greater range of products and services, greater financial and marketing resources, larger customer bases, greater name recognition, more managing directors to serve their clients' needs, greater global reach and more established relationships with their customers than our financial advisory business. Additionally, certain competitors of our financial advisory business have reorganized or plan to reorganize from investment banks into bank holding companies which may provide them with a competitive advantage. These larger and better capitalized competitors may be more capable of responding to changes in the investment banking market, to compete for skilled professionals, to finance acquisitions, to fund internal growth and to compete for market share generally. Increased pressure created by any current or future competitors, or by competitors of our financial advisory business collectively, could materially and adversely affect our business and results of operations. Increased competition may result in reduced revenue and loss of market share. Further, as a strategic response to changes in the competitive environment, our financial advisory business may from time to time make certain pricing, service or marketing decisions that also could materially and adversely affect our business and results of operations.

Our mortgage origination and insurance businesses are subject to seasonal fluctuations and, as a result, our results of operations for any given quarter may not be indicative of the results that may be achieved for the full fiscal year.

Our mortgage origination business is subject to several variables that can impact loan origination volume, including seasonal and interest rate fluctuations. We typically experience increased loan origination volume from purchases of homes during the second and third quarters, when more people tend to move and buy or sell homes. In addition, an increase in the general level of interest rates may, among other things, adversely affect the demand for mortgage loans and our ability to originate mortgage loans. In particular, if mortgage interest rates increase, the demand for residential mortgage loans and the refinancing of residential mortgage loans will likely decrease, which will have an adverse effect on our mortgage origination activities. Conversely, a decrease in the general level of interest rates, among other things, may lead to increased competition for mortgage loan origination business. As a result of these variables, our results of operations for any single quarter are not necessarily indicative of the results that may be achieved for a full fiscal year.

Generally, our insurance segment's insured risks exhibit higher losses in the second and third quarters due to a seasonal concentration of weather-related events in its primary geographic markets. Although weather-related losses (including hail, high winds, tornadoes and hurricanes) can occur in any calendar quarter, the second calendar quarter, historically, has experienced the highest frequency of losses associated with these events. Hurricanes, however, are more likely to occur in the third calendar quarter of the year.

If the actual losses and loss adjustment expenses of our insurance segment exceed its loss and expense estimates, its financial condition and results of operations could be materially adversely affected.

The financial condition and results of operations of our insurance segment depend upon its ability to assess accurately the potential losses associated with the risks that it insures. Our insurance segment establishes reserve liabilities to cover the payment of all losses and loss adjustment expenses incurred under the policies that it writes. These liability estimates include case estimates, which are established for specific claims that have been reported to our insurance segment, and liabilities for claims that have been incurred but not reported ("IBNR"). Loss adjustment expenses represent expenses incurred to investigate and settle claims. To the extent that losses and loss adjustment expenses exceed estimates, NLIC and ASIC will be required to increase their reserve liabilities and reduce their income in the period in which the deficiency is identified. In addition, increasing reserves causes a reduction in policyholders' surplus and could cause a downgrade in the ratings of NLIC and ASIC. This, in turn, could diminish our ability to sell insurance policies.

The liability estimation process for our insurance segment's casualty insurance coverage possesses characteristics that make case and IBNR reserving inherently less susceptible to accurate actuarial estimation than is the case with property coverages. Unlike property losses, casualty losses are claims made by third-parties of which the policyholder may not be aware and, therefore, may be reported a significant time after the occurrence, including sometimes years later. As casualty claims most often involve claims of bodily injury, assessment of the proper case estimates is a far more subjective process than claims involving property damage. In addition, in determining the case estimate for a casualty claim, information develops slowly over the life of the claim and can subject the case estimation to substantial modification well after the claim was first reported. Numerous factors impact the casualty case reserving process, such as venue, the amount of monetary damage, legislative activity, the permanence of the injury and the age of the claimant.

The effects of inflation could cause the severity of claims from catastrophes or other events to rise in the future. Increases in the values and geographic concentrations of policyholder property and the effects of inflation have resulted in increased severity of industry losses in recent years, and our insurance segment expects that these factors will increase the severity of losses in the future. As NLASCO observed in 2008, the severity of some catastrophic weather events, including the scope and extent of damage and the inability to gain access to damaged properties, and the ensuing shortages of labor and materials and resulting demand surge, provide additional challenges to estimating ultimate losses. Our insurance segment's liabilities for losses and loss adjustment expenses include assumptions about future payments for settlement of claims and claims handling expenses, such as medical treatments and litigation costs. To the extent inflation causes these costs to increase above liabilities established for these costs, our insurance segment expects to be required to increase its liabilities, together with a corresponding reduction in its net income in the period in which the deficiency is identified.

Estimating an appropriate level of liabilities for losses and loss adjustment expense is an inherently uncertain process. Accordingly, actual loss and loss adjustment expenses paid will likely deviate, perhaps substantially, from the liability estimates reflected in our insurance segment's consolidated financial statements. Claims could exceed our insurance segment's estimate for liabilities for losses and loss adjustment expenses, which could have a material adverse effect on its financial condition and results of operations.

If our insurance segment cannot obtain adequate reinsurance protection for the risks it underwrites or its reinsurers do not pay losses in a timely fashion, or at all, our insurance segment will suffer greater losses from these risks or may reduce the amount of business it underwrites, which may materially adversely affect its financial condition and results of operations.

Our insurance segment purchases reinsurance to protect itself from certain risks and to share certain risks it underwrites. During 2012 and 2011, our insurance segment's personal lines ceded 12.1% and 12.0%, respectively, of its direct insurance premiums written (primarily through excess of loss, quota share and catastrophe reinsurance treaties) and its commercial lines ceded 4.9% and 4.9%, respectively, of its direct insurance premiums written (primarily through excess of loss and catastrophe reinsurance treaties). The total cost of reinsurance, inclusive of per risk excess and catastrophe, increased 9.0% in the year ended December 31, 2012, which is partially attributable to higher reinstatement premiums in 2012 of \$0.4 million. Reinsurance cost generally increases as a result of hurricanes or any diminished capacity in the reinsurance market.

From time to time, market conditions have limited, and in some cases have prevented, insurers from obtaining the types and amounts of reinsurance that they have considered adequate for their business needs. Accordingly, our insurance segment may not be able to obtain desired amounts of reinsurance. Even if our insurance segment is able to obtain adequate reinsurance, it may not be able to obtain it from entities with satisfactory creditworthiness or negotiate terms that it deems appropriate or acceptable. Although the cost of reinsurance is, in some cases, reflected in our insurance segment's premium rates, our insurance segment may have guaranteed certain premium rates to its policyholders. Under these circumstances, if the cost of reinsurance were to increase with respect to policies for which our insurance segment guaranteed the rates, our insurance segment would be adversely affected. In addition, if our insurance segment cannot obtain adequate reinsurance protection for the risks it underwrites, it may be exposed to greater losses from these risks or it may be forced to reduce the amount of business that it underwrites for such risks, which will reduce our insurance segment's revenue and may have a material adverse effect on its results of operations and financial condition.

At December 31, 2012, our insurance segment had \$18.6 million in reinsurance recoverables, including ceded paid loss recoverables, ceded losses and loss adjustment expense recoverables and ceded unearned insurance premiums. Our insurance segment expects to continue to purchase substantial reinsurance coverage in the foreseeable future. Because our insurance segment remains primarily liable to its policyholders for the payment of their claims, regardless of the reinsurance it has purchased relating to those claims, in the event that one of its reinsurers becomes insolvent or otherwise refuses to reimburse our insurance segment for losses paid, or delays in reimbursing our insurance segment for losses paid, its liability for these claims could materially and adversely affect its financial condition and results of operations.

# We are subject to legal claims and litigation that could have a material adverse effect on our business.

We face significant legal risks in each of the business segments in which we operate, and the volume of legal claims and amount of damages and penalties claimed in litigation and regulatory proceedings against financial service companies remains high. These risks often are difficult to assess or quantify, and their existence and magnitude often remain unknown for substantial periods of time. Substantial legal liability or significant regulatory action against us or any of our subsidiaries could have a material adverse effect on our results of operations or cause significant reputational harm to us, which could seriously harm our business and prospects. Further, regulatory inquiries and subpoenas, other requests for information, or testimony in connection with litigation may require incurrence of significant expenses, including fees for legal representation and fees associated with document production. These costs may be incurred even if we are not a target of the inquiry or a party to the litigation. Any financial liability or reputational damage could have a material adverse effect on our business, which, in turn, could have a material adverse effect on our financial condition and results of operations.

# We may be subject to environmental liabilities in connection with the foreclosure on real estate assets securing the loan portfolio of our banking segment.

Hazardous or toxic substances or other environmental hazards may be located on the real estate that secures our loans. If we acquire such properties as a result of foreclosure, or otherwise, we could become subject to various environmental liabilities. For example, we could be held liable for the cost of cleaning up or otherwise addressing contamination at or from these properties. We could also be held liable to a governmental entity or third party for property damage, personal injury or other claims relating to any environmental contamination at or from these properties. In addition, we could be held liable for costs relating to environmental contamination at or from our current or former properties. We may not detect all environmental hazards associated with these properties. If we ever became subject to significant environmental liabilities, our business, financial condition, liquidity and results of operations could be harmed.

# If we fail to maintain an effective system of internal controls over financial reporting, the accuracy and timing of our financial reporting may be adversely affected.

Effective internal controls are necessary for us to provide timely and reliable financial reports and effectively prevent fraud. Any inability to provide reliable financial reports or prevent fraud could harm our business. If we fail to maintain the adequacy of our internal controls, our financial statements may not accurately reflect our financial condition. Inadequate internal controls over financial reporting could impact the reliability and timeliness of our financial reports and could cause investors to lose confidence in our reported financial information, which could have a negative effect on our business and the value of our securities.

# The debt agreements of our insurance segment and its controlled affiliates contain financial covenants and impose restrictions on its business.

The indenture governing NLASCO's LIBOR plus 3.40% notes due 2035 contains restrictions on its ability to, among other things, declare and pay dividends and merge or consolidate. In addition, this indenture contains a change of control provision, which provides that (i) if a person or group becomes the beneficial owner, directly or indirectly, of 50% or more of NLASCO's equity securities and (ii) if NLASCO's ratings are downgraded by a nationally recognized statistical rating organization (as defined in the Exchange Act), then each holder of the notes governed by such indenture has the right to require that NLASCO purchase such holder's notes, in whole or in part, at a price equal to 100% of the then outstanding principal amount. Likewise, the surplus indentures governing NLIC's two LIBOR plus 4.10% and 4.05% notes due 2033 and ASIC's LIBOR plus 4.05% notes due 2034 contain restrictions on dividends and mergers and consolidations. In addition, NLASCO has other credit arrangements with its affiliates and other third-parties.

NLASCO's ability to comply with these covenants may be affected by events beyond its control, including prevailing economic, financial and industry conditions. The breach of any of these restrictions could result in a default under the loan agreements or indentures governing the notes or under its other debt agreements. An event of default under its debt agreements would permit some of its lenders to declare all amounts borrowed from them to be due and payable, together with accrued and unpaid interest. If NLASCO were unable to repay debt to its secured lenders, these lenders could proceed against the collateral securing that debt. In addition, acceleration of its other indebtedness may cause NLASCO to be unable to make interest payments on the notes. Other agreements that NLASCO or its insurance company subsidiaries may enter into in the future may contain covenants imposing significant restrictions on their respective businesses that are similar to, or in addition to, the covenants under their respective existing agreements. These restrictions may affect NLASCO's ability to operate its business and may limit its ability to take advantage of potential business opportunities as they arise.

## Risks Related to our Substantial Cash Position and Related Strategies for its Use

Because we intend to use a substantial portion of our remaining available cash to make acquisitions or effect a business combination, we may become subject to risks inherent in pursuing and completing any such acquisitions or business combination.

We are endeavoring to make acquisitions or effect business combinations with a substantial portion of our remaining available cash. We may not, however, be able to identify suitable targets, consummate acquisitions or effect a combination on commercially acceptable terms or, if consummated, successfully integrate personnel and operations.

The success of any acquisition or business combination will depend upon, among other things, the ability of management and our employees to integrate personnel, operations, products and technologies effectively, to retain and motivate key personnel and to retain customers and clients of targets. In addition, any acquisition or business combination we undertake may consume available cash resources, result in potentially dilutive issuances of equity securities and divert management's attention from other business concerns. Even if we conduct extensive due diligence on a target business that we acquire or with which we merge, our diligence may not surface all material issues that may adversely affect a particular target business, and we may be forced to later write-down or write-off assets, restructure our operations or incur impairment or other charges that could result in our reporting losses. Consequently, we also may need to make further investments to support the acquired or combined company and may have difficulty identifying and acquiring the appropriate resources.

We may enter, through acquisitions or a business combination, into new lines of business or initiate new service offerings subject to the restrictions imposed upon us as a regulated financial holding company. Accordingly, there is no basis for you to evaluate the possible merits or risks of the particular target business with which we may combine or that we may ultimately acquire.

## Existing circumstances may result in several of our directors having interests that may conflict with our interests.

A director who has a conflict of interest with respect to an issue presented to our board will have no inherent legal obligation to abstain from voting upon that issue. We do not have provisions in our bylaws or charter that require an interested director to abstain from voting upon an issue, and we do not expect to add provisions in our charter and bylaws to this effect. Although each director has a duty to act in good faith and in a manner he or she reasonably believes to be in our best interests, there is a risk that, should interested directors vote upon an issue in which they or one of their affiliates has an interest, their vote may reflect a bias that could be contrary to our best interests. In addition, even if an interested director abstains from voting, the director's participation in the meeting and discussion of an issue in which they have, or companies with which they are associated have, an interest could influence the votes of other directors regarding the issue.

## Difficult market conditions have adversely affected the yield on our available cash.

Our primary objective is to preserve and maintain the liquidity of our available cash, while at the same time maximizing yields without significantly increasing risk. The capital and credit markets have been experiencing volatility and disruption for a prolonged period. This volatility and disruption reached unprecedented levels, resulting in dramatic declines in interest rates and other yields relative to risk. This downward pressure has negatively affected the yields we receive on our available cash. If current levels of market disruption and volatility continue or worsen, there can be no assurance that we will receive any significant yield on our available cash. Further, given current market conditions, no assurance can be given that we will be able to preserve our available cash.

# If regulators determine that we control SWS Group, Inc., we will be required to file appropriate reports with the Federal Reserve Board and potentially provide financial support.

As a general matter, an investor is deemed to control a depository institution or other company if the investor owns or controls 25% or more of any class of voting stock. Subject to rebuttal, an investor may be presumed to control a depository institution or other company if the investor owns or controls ten percent or more of any class of voting stock. At December 31, 2012, we beneficially owned 24.6% of the outstanding common stock of SWS Group, Inc. ("SWS"). In connection with the transactions entered into with SWS, we filed a Rebuttal of Control, which the Office of Thrift Supervision, now a part of the Office of the Comptroller of the Currency, accepted based upon the facts represented by us. The transaction documents also provide for mechanisms to prevent us from being deemed to "control" SWS through our ownership of voting securities. Notwithstanding this finding by the Office of Thrift Supervision, in the event that we were determined to "control" SWS, we would be required to file appropriate reports as a financial holding company regulated by the Federal Reserve Board reflecting our controlling interest in SWS. In connection with our transaction with PlainsCapital, we provided certain passivity commitments to the Federal Reserve Board related to SWS. These passivity commitments provide that we cannot take certain actions, namely exercising any controlling influence over management or policies, without the prior approval of the Federal Reserve Bank.

In addition, it is a policy of the Federal Reserve Board that a bank holding company should serve as a source of financial and managerial strength to the depository institutions that it controls. The Dodd-Frank Act requires by statute that all holding companies serve as a source of financial strength for any subsidiary of the holding company. The Federal Reserve Board and the other banking agencies have not published a proposed rule implementing these "source of strength" requirements. Given that the Federal Reserve Board became the primary federal regulator of savings and loan holding companies ("SLHCs"), such as SWS, the policy for SLHCs on this subject likely will be altered to align more closely with those for bank holding companies. The regulators may require certain financial and other action by a regulated holding company in support of controlled depository institutions even if such action is not in the best interests of the regulated holding company or its stockholders.

## Risks Related to Our Common Stock

We may issue shares of preferred stock or additional shares of common stock to complete an acquisition or effect a combination or under an employee incentive plan after consummation of an acquisition or combination, which would dilute the interests of our stockholders and likely present other risks.

The issuance of shares of preferred stock or additional shares of common stock:

- may significantly dilute the equity interest of our stockholders;
- may subordinate the rights of holders of common stock if preferred stock is issued with rights senior to those afforded our common stock;
- could cause a change in control if a substantial number of shares of common stock are issued, which may affect, among other things, our ability to use our net operating loss carry forwards; and
- may adversely affect prevailing market prices for our common stock.

Our authorized capital stock includes ten million shares of preferred stock, and we currently have 114,068 shares of Series B Preferred Stock issued and outstanding, liquidation preference \$1,000 per share, to the Secretary of the Treasury pursuant to the SBLF. Our board of directors, in its sole discretion, may designate and issue one or more additional series of preferred stock from the authorized and unissued shares of preferred stock. Subject to limitations imposed by law or our articles of incorporation, our board of directors is empowered to determine the designation and number of shares constituting each series of preferred stock, as well as any designations, qualifications, privileges, limitations, restrictions or special or relative rights of additional series. The rights of preferred stockholders may supersede the rights of common stockholders. Preferred stock could be issued with voting and conversion rights that could adversely affect the voting power of the shares of our common stock. The issuance of preferred stock could also result in a series of securities outstanding that would have preferences over the common stock with respect to dividends and in liquidation.

# Our common stock price may experience substantial volatility, which may affect your ability to sell our common stock at an advantageous price.

Price volatility of our common stock may affect your ability to sell our common stock at an advantageous price. Market price fluctuations in our common stock may arise due to acquisitions, dispositions or other material public announcements, including those regarding dividends or changes in management, along with a variety of additional factors, including, without limitation, other risks identified in "Forward-looking Statements" and these "Risk Factors." In addition, the stock markets in general, including the NYSE, have experienced extreme price and trading fluctuations. These fluctuations have resulted in volatility in the market prices of securities that often have been unrelated or disproportionate to changes in operating performance. These broad market fluctuations may adversely affect the market price of our common stock.

## Our rights and the rights of our stockholders to take action against our directors and officers are limited.

We are organized under Maryland law, which provides that a director or officer has no liability in that capacity if he or she performs his or her duties in good faith, in a manner he or she reasonably believes to be in our best interests and with the care that an ordinarily prudent person in a like position would use under similar circumstances. In addition, our charter eliminates our directors' and officers' liability to us and our stockholders for money damages, except for liability resulting from actual receipt of an improper benefit or profit in money, property or services or active and deliberate dishonesty established by a final judgment and that is material to the cause of action. Our bylaws require us to indemnify our directors and officers for liability resulting from actions taken by them in those capacities to the maximum extent permitted by Maryland law. As a result, our stockholders and we may have more limited rights against our directors and officers than might otherwise exist under common law. In addition, we may be obligated to fund the defense costs incurred by our directors and officers.

# The Treasury's investment in us imposes restrictions and obligations upon us that could adversely affect the rights of our common stockholders.

We have sold 114,068 shares of our Series B Preferred Stock, liquidation preference \$1,000 per share, for \$114.1 million, to the Secretary of the Treasury pursuant to the SBLF. The shares of Series B Preferred Stock are senior to shares of our common stock with respect to dividends and liquidation preference. The terms of the Series B Preferred Stock provided for the payment of non-cumulative dividends on a quarterly basis. The dividend rate, as a percentage of the liquidation amount, fluctuates while the Series B Preferred Stock is outstanding based upon changes in the level of qualified small business lending by the Bank from its Baseline. As long as shares of Series B Preferred Stock remain outstanding, we may not pay dividends to our common stockholders (nor may we repurchase or redeem any shares of our common stock) during any quarter in which we fail to declare and pay dividends on the Series B Preferred Stock and for the next three quarters following such failure. In addition, under the terms of the Series B Preferred Stock, we may only declare and pay dividends on our common stock (or repurchase shares of our common stock), if, after payment of such dividend, the dollar amount of our Tier 1 capital would be at least ninety percent (90%) of Tier 1 capital as of September 27, 2011, excluding any charge-offs and redemptions of the Series B Preferred Stock (the "Tier 1 Dividend Threshold"). The Tier 1 Dividend Threshold is subject to reduction, beginning January 1, 2014, based upon the extent by which, if at all, the Bank's qualified small business lending at September 30, 2013 has increased over the Baseline.

# Our charter and laws contain provisions that could discourage acquisition bids or merger proposals, which may adversely affect the market price of our common stock.

<u>Authority to Issue Additional Shares</u>. Under our charter, our board of directors may issue up to an aggregate of ten million shares of preferred stock without stockholder action. The preferred stock may be issued, in one or more series, with the preferences and other terms designated by our board of directors that may delay or prevent a change in control of us, even if the change is in the best interests of stockholders. At December 31, 2012, 114,068 shares of preferred stock were designated or outstanding.

Banking Laws. Any change in control of our company is subject to prior regulatory approval under the Bank Holding Company Act or the Change in Bank Control Act, which may delay, discourage or prevent an attempted acquisition or change in control of us.

Insurance Laws. NLIC and ASIC are domiciled in the State of Texas. Before a person can acquire control of an insurance company domiciled in Texas, prior written approval must be obtained from the Texas Department of Insurance. Acquisition of control would be presumed on the acquisition, directly or indirectly, of ten percent or more of our outstanding voting stock, unless the regulators determine otherwise. Prior to granting approval of an application to acquire control of a domestic insurer, the Texas Department of Insurance will consider several factors, such as:

- the financial strength of the acquirer;
- the integrity and management experience of the acquirer's board of directors and executive officers;
- the acquirer's plans for the management of the insurer;
- the acquirer's plans to declare dividends, sell assets or incur debt;
- the acquirer's plans for the future operations of the domestic insurer;
- the impact of the acquisition on continued licensure of the domestic insurer;
- the impact on the interests of Texas policyholders; and
- any anti-competitive results that may arise from the consummation of the acquisition of control.

These laws may discourage potential acquisition proposals for us and may delay, deter or prevent a change of control of us, including transactions that some or all of our stockholders might consider desirable.

Restrictions on Calling Special Meeting, Cumulative Voting and Director Removal. Our bylaws includes a provision prohibiting the holders of less than a majority of the voting power represented by all of our shares issued, outstanding and entitled to be voted at a proposed meeting, from calling a special meeting of stockholders. Our charter does not provide for the cumulative voting in the election of directors. In addition, our charter provides that our directors may only be removed for cause and then only by an affirmative vote of at least two-thirds of the votes entitled to be cast in the election of directors. Any amendment to our charter relating to the removal of directors requires the affirmative vote of two-thirds of all of the votes entitled to be cast on the matter. These provisions of our bylaws and charter may delay, discourage or prevent an attempted acquisition or change in control of us.

### An investment in our common stock is not an insured deposit.

An investment in our common stock is not a bank deposit and is not insured or guaranteed by the FDIC, SIPC, the Texas Department of Insurance or any other government agency. Accordingly, you should be capable of affording the loss of any investment in our common stock.

#### Item 1B. Unresolved Staff Comments.

None.

#### Item 2. Properties.

We lease office space for our principle executive offices in Dallas, Texas. In addition to our principal office, our various business segments conduct business at various locations.

Banking. At December 31, 2012, our banking segment conducted business at 36 locations, including two operations centers. Our banking segment's principal executive offices are located in Dallas, Texas, in space leased by PlainsCapital. In addition to the principal office, we operate the following banking locations. We have options to renew leases at most locations.

	Owned	Leased	Total
Lubbock market	7	7	14
Dallas/Fort Worth market		14	14
Austin market	_	5	5
San Antonio market		3	3
Total	7	29	36

Mortgage Origination. Our mortgage origination segment is headquartered in Dallas, Texas and at December 31, 2012 conducted business at 280 locations in 42 states. Each of these locations is leased by PrimeLending.

Insurance. At December 31, 2012, NLASCO leases office space in Waco, Texas for all corporate, claims, customer service and data center operations.

Financial Advisory. Our financial advisory segment is headquartered in Dallas, Texas and at December 31, 2012 conducted business at 26 locations in 14 states and the District of Columbia. Each of these offices is leased by First Southwest.

### Item 3. Legal Proceedings.

We are a party to various legal actions resulting from our operating activities. These actions consist of litigation and administrative proceedings arising in the ordinary course of business, some of which are covered by liability insurance, and none of which is expected to have a material adverse effect on our consolidated financial condition, results of operations or cash flows taken as a whole.

In November 2006, FSC received subpoenas from the SEC and the U.S. Department of Justice (the "DOJ") in connection with an investigation of possible antitrust and securities law violations, including bid-rigging, in the procurement of guaranteed investment contracts and other investment products for the reinvestment of bond proceeds by municipalities. The investigation is industry-wide and includes approximately 30 or more firms, including some of the largest U.S. investment firms.

As a result of these SEC and DOJ investigations into industry-wide practices, FSC was initially named as a co-defendant in cases filed in several different federal courts by various state and local governmental entities suing on behalf of themselves and a purported class of similarly situated governmental entities and a similar set of lawsuits filed by various California local governmental entities suing on behalf of themselves and a purported class of similarly situated governmental entities. All claims asserted against FSC in these purported class actions were subsequently dismissed. However, the plaintiffs in these purported class actions have filed amended complaints against other entities, and FSC is identified in these complaints not as a defendant, but as an alleged co-conspirator with the named defendants.

Additionally, as a result of these SEC and DOJ investigations into industry-wide practices, FSC has been named as a defendant in 20 individual lawsuits. These lawsuits have been brought by several California public entities and two New York non-profit corporations that do not seek to certify a class. The Judicial Panel on Multidistrict Litigation has transferred these cases to the United States District Court, Southern District of New York. The California plaintiffs allege violations of Section 1 of the Sherman Act and the California Cartwright Act. The New York plaintiffs allege violations of Section 1 of the Sherman Act and the New York Donnelly Act. The allegations against FSC are very limited in scope. FSC has filed answers in each of the twenty lawsuits denying the allegations and asserting several affirmative defenses. FSC intends to defend itself vigorously in these individual actions. The relief sought is unspecified monetary damages.

Like other financial institutions, we are subject to various federal, state and local laws and regulations relating to environmental matters. Under these laws and regulations, we could be held liable for costs relating to environmental contamination at or from properties that secure our loan portfolio. With respect to our borrower's properties, the potential liabilities may far exceed the original amount of the loan made by us and secured by the property. Currently, we are not a defendant in any environmental legal proceeding.

#### Item 4. Mine Safety Disclosures.

Not applicable.

#### **PART II**

## Item 5. Market for Registrant's Common Equity, Related Stockholder Matters and Issuer Purchases of Equity Securities.

#### Securities, Stockholder and Dividend Information

Our common stock is listed on the New York Stock Exchange under the symbol "HTH". Our common stock has no public trading history prior to February 12, 2004. Our common stock closed at \$13.03 on March 14, 2013. At March 14, 2013, there were 83,487,340 shares of our common stock outstanding with 644 stockholders of record.

On November 29, 2012, we filed with the State Department of Assessments and Taxation of the State of Maryland articles supplementary for Series B Preferred Stock, setting forth its terms. Holders of the Series B Preferred Stock are entitled to noncumulative cash dividends at a fluctuating dividend rate based on the Bank's level of qualified small business lending. The Series B Preferred Stock is non-voting, except in limited circumstances, and ranks senior to our common stock with respect to the payment of dividends and distribution of assets upon any liquidation, dissolution or winding up of Hilltop.

Subject to the restrictions discussed below, our stockholders are entitled to receive dividends when, as, and if declared by our Board of Directors out of funds legally available for that purpose. Our Board of Directors exercises discretion with respect to whether we will pay dividends and the amount of such dividend, if any. Factors that affect our ability to pay dividends on our common stock in the future include, without limitation, our earnings and financial condition, liquidity and capital resources, the general economic and regulatory climate, our ability to service any equity or debt obligations senior to our common stock and other factors deemed relevant by our Board of Directors. Hilltop has not declared or paid any dividends over the past two completed fiscal years.

As a holding company, we are ultimately dependent upon our subsidiaries to provide funding for our operating expenses, debt service and dividends. Various laws limit the payment of dividends and other distributions by our subsidiaries to us, and may therefore limit our ability to pay dividends on our common stock. In addition, as long as shares of Series B Preferred Stock remain outstanding, we may not pay dividends to our common stockholders (nor may we repurchase or redeem any shares of our common stock) during any quarter in which we fail to declare and pay dividends on the Series B Preferred Stock and for the next three quarters following such failure. In addition, under the terms of the Series B Preferred Stock, we may only declare and pay dividends on our common stock (or repurchase shares of our common stock), if, after payment of such dividend, the dollar amount of our Tier 1 capital would be at least ninety percent (90%) of Tier 1 capital as of September 27, 2011, excluding any charge-offs and redemptions of the Series B Preferred Stock. The Tier 1 Dividend Threshold is subject to reduction, beginning January 1, 2014, based upon the extent by which, if at all, the our qualified small business lending at September 30, 2013 has increased over the Baseline.

If required payments on our outstanding junior subordinated debentures held by our unconsolidated subsidiary trusts are not made or suspended, we may be prohibited from paying dividends on our common stock. Regulatory authorities could impose administratively stricter limitations on the ability of our subsidiaries to pay dividends to us if such limits were deemed appropriate to preserve certain capital adequacy requirements. See Item 7, "Management's Discussion and Analysis of Financial Condition and Results of Operations — Liquidity and Capital Resources — Restrictions on Dividends and Distributions."

The following table discloses the high and low sales prices per quarter for our common stock during 2012 and 2011. Quotations reflect inter-dealer prices, without retail mark-up, mark-down or commission and may not represent actual transactions.

	Price Range									
		High	Low							
Year Ended December 31, 2012										
First Quarter	\$	9.10	\$	, 7.87						
Second Quarter	\$	10.89	\$	7.75						
Third Quarter	\$	12.80	\$	10.21						
Fourth Quarter	\$	14.49	\$	12.57						
Year Ended December 31, 2011										
First Quarter	\$	10.13	\$	9.01						
Second Quarter	\$	10.09	\$	8.60						
Third Quarter	\$	9.01	\$	7.12						
Fourth Quarter	\$	8.60	\$	6.88						

## Securities Authorized for Issuance under Equity Compensation Plans

The following table sets forth information at December 31, 2012 with respect to compensation plans under which shares of our common stock may be issued. Additional information concerning our stock-based compensation plans is presented in Note 18, Stock-Based Compensation, in the notes to our consolidated financial statements.

### **Equity Compensation Plan Information**

Number of securities

Plan Category	Number of securities to be issued upon exercise of outstanding options, warrants and rights	Weighted-average exercise price of outstanding options, warrants and rights	remaining available for future issuance under equity compensation plans (excluding securities reflected in first column)
Equity compensation plans approved by security holders*	600,000	\$ 7.70	4,000,000
Total	600,000	\$ 7.70	4,000,000

### **Issuer Repurchases of Equity Securities**

The following table details our repurchases of shares of common stock during the three months ended December 31, 2012.

<u>Period</u>	Total Number of Shares Purchased	Average Price Paid per Share	Total Number of Shares Purchased as Part of Publicly Announced	E Si Ye Un	Approximate Dollar Value of hares that May et Be Purchased der the Plans or Programs (1)
October 1 – October 31, 2012	10,134(2)\$	13.42	\$	\$	98,837,692
November 1 – November 30, 2012			_		
December 1 – December 31, 2012		-	<del></del>		_

<sup>(1)</sup> On November 2, 2011, our Board of Directors approved a share repurchase plan that authorized us to purchase up to \$100 million of our outstanding shares of common stock. This repurchase plan permitted the purchase of shares of common stock from time to time in open market purchases in accordance with Rule 10b-18 promulgated by the SEC under the Exchange Act or pursuant to privately negotiated transactions. This repurchase plan expired pursuant to its terms on November 1, 2012.

### **Recent Sales of Unregistered Securities**

All issuances of unregistered securities have previously been reported.

<sup>\*</sup>Excludes shares of restricted stock granted under the 2003 equity incentive plan, as all of these shares are vested. No exercise price is required to be paid upon the vesting of the restricted shares of common stock granted. All shares issued as of December 31, 2012 were issued under our 2003 equity incentive plan. In September 2012, the stockholders approved the 2012 equity incentive plan, which allows for the granting of nonqualified stock options, stock appreciation rights, restricted stock, restricted stock units, performance awards, dividend equivalent rights and other awards to employees of Hilltop, its subsidiaries and outside directors of Hilltop. Upon the effectiveness of the 2012 equity incentive plan, no additional awards are permissible under the 2003 equity incentive plan. In the aggregate, 4,000,000 shares of common stock may be delivered pursuant to awards granted under the 2012 equity incentive plan. At December 31, 2012, no awards had been granted pursuant to the 2012 equity incentive plan. All shares outstanding, whether vested or unvested, are entitled to receive dividends and to vote, unless forfeited. No participant in our 2012 equity incentive plan may be granted awards in any fiscal year covering more than 1,250,000 shares of our common stock.

<sup>(2)</sup> Represents 10,134 shares of common stock surrendered to the Company upon the net exercise of options in addition to the number of shares necessary to pay taxes or satisfy the exercise price thereof.

### Item 6. Selected Financial Data.

Our historical consolidated balance sheet data at December 31, 2012 and 2011 and our consolidated statements of operations data for the years ended December 31, 2012, 2011 and 2010 have been derived from our audited historical consolidated financial statements included elsewhere in this Annual Report. The following table shows our selected historical financial data for the periods indicated. You should read our selected historical financial data, together with the notes thereto, in conjunction with the more detailed information contained in our consolidated financial statements and related notes and "Management's Discussion and Analysis of Financial Condition and Results of Operations" included in this Annual Report. The operating results of PlainsCapital are included in the tables below for the month of December 2012 and the balance sheet reflects the combined company at December 31, 2012, respectively (in thousands, except per share data and weighted average shares outstanding).

respectively (in thousands, except per same date in		2012		2011		2010		2009		2008
Statement of Operations Data:	-									_
Total interest income	\$	39,038	\$	11,049	\$	8,154	\$	6,866	\$	27,553
Total interest expense		10,196		8,985		8,971		9,668		10,528
Net interest income (loss)		28,842		2,064		(817)		(2,802)		17,025
Provision for loan losses		3,800		-						
Net interest income (loss) after provision										
for loan losses		25,042		2,064		(817)		(2,802)		17,025
Total noninterest income		224,232		141,650		124,073		122,377		75,402
Total noninterest expense		255,517		155,254		124,811		123,036		134,571
Loss before income taxes		(6,243)		(11,540)		(1,555)		(3,461)		(42,144)
Income tax benefit		(0,2.15) $(1,145)$		(5,009)		(1,007)		(1,349)		(19,559)
		(5,098)		(6,531)		(548)		(2,112)		(22,585)
Net loss		(3,076)		(0,551)		(5.5)		(,,		, , ,
Less: Net income attributable to		494						_		
noncontrolling interest		(5,592)		(6,531)		(548)		(2,112)		(22,585)
Net loss attributable to Hilltop Holdings				(0,331)		12,939		10,313		10,313
Dividends on preferred stock and other (1)		259				12,737	_	10,515	-	10,011
Loss applicable to Hilltop Holdings	ф	(5.051)	ø	(6.521)	•	(13,487)	\$	(12,425)	\$	(32,898)
common stockholders	<u>\$</u>	(5,851)	<u>\$</u>	(6,531)	\$	(13,467)	9	(12,423)	<u> </u>	(32,070)
Per Share Data:										(0.50)
Net loss - basic	\$	(0.10)	\$	(0.12)	\$	(0.24)	\$	(0.22)	\$	(0.58)
Weighted average shares outstanding - basic		58,754		56,499		56,492		56,474	_	56,453
Net loss - diluted	\$	(0.10)	\$	(0.12)	\$	(0.24)	\$	(0.22)	\$	(0.58)
Weighted average shares										
outstanding - diluted		58,754		56,499		56,492		56,474	-	56,453
Book value per common share	\$	12.34	\$	11.60	\$	11.56	\$	11.77	\$	11.91
Tangible book value per common share	\$	8.35	\$	11.01	\$	10.95	\$	11.13	\$	11.24
Balance Sheet Data:										
Total assets	\$	7,286,865	\$	925,425	\$	939,641	\$	1,040,752	\$	1,048,770
Cash and due from banks		720,741		578,520		649,439		790,013		767,876
Securities		1,081,066		224,200		148,965		129,968		138,568
Loans held for sale		1,399,944								_
Loans, net of unearned income		3,152,396		_				_		
Allowance for loan losses		(3,409)				_				<del></del>
Goodwill and other intangible assets, net		331,508		33,062		34,587		36,229		37,990
Total deposits		4,700,461						_		<del>-</del>
Notes payable		141,539		131,450		138,350		138,350		138,368
Junior subordinated debentures		67,012								_
Total stockholders' equity		1,146,550		655,383		653,055		783,777		791,455
Performance Ratios (2):										
Return on average stockholders' equity		-0.62%	6							
Return on average assets		-0.08%								
Net interest margin (taxable equivalent) (3)		2.35%								
Efficiency ratio (4)(5)		NM	-							

A 40 N T 4	 2012	2011	2010	2009	2008
Asset Quality Ratios (2):					
Total nonperforming assets to total					
loans and other real estate (5)	NM				
Allowance for loan losses to					
nonperforming loans (5)	NM				
Allowance for loan losses to total loans (5)	NM				
Net charge-offs to average loans					
outstanding (5)	NM				•
Capital Ratios:					
Equity to assets ratio	15.73%	70.82%	69.50%	75.31%	75 470/
Tangible common equity to tangible assets	10.02%	69.74%	68.33%	62.56%	75.47% 62.76%
	10.0270	02.7 170	00.5570	02.3076	02./0%
Regulatory Capital Ratios (2):					
Hilltop - Leverage ratio (6)	13.08%				
Hilltop - Tier 1 risk-based capital ratio	17.72%				
Hilltop - Total risk-based capital ratio	17.81%				
Bank - Leverage ratio (6)	8,84%				
Bank - Tier 1 risk-based capital ratio	11.83%				
Bank - Total risk-based capital ratio	11.93%				
Other Data (7):					
Net loss and LAE ratio	74.4%	72.2%	60.5%	61.0%	69.8%
Expense ratio	34.4%	34.0%	36.0%	35.7%	35.6%
GAAP combined ratio	108.8%	106.2%	96.5%	96.8%	105.4%
Statutory surplus (8)	\$ 120,319 \$	118,708 \$	119,297 \$	117,063 \$	108,478
Statutory premiums to surplus ratio	125.0%	119.4%	102.0%	98.0%	100,478
			102.070	20.070	107.7/0

<sup>(1)</sup> Series A preferred stock was redeemed in September 2010.

- (2) Noted measures are typically used for measuring the performance of banking and financial institutions. Our operations prior to the acquisition of PlainsCapital are limited to our insurance operations. Therefore, noted measures for periods prior to 2012 are not a useful measure and have been excluded.
- (3) Taxable equivalent net interest income divided by average interest-earning assets.
- (4) Noninterest expenses divided by the sum of total noninterest income and net interest income for the year.
- (5) Noted measures are typically used for measuring the performance of banking and financial institutions. Our operations prior to the acquisition of PlainsCapital are limited to our insurance operations. Additionally, noted measure is not meaningful ("NM") in 2012.
- (6) Ratio was calculated using the average assets for the month of December.
- (7) Only considers operations of insurance segment.
- (8) Statutory surplus includes combined surplus of NLIC and ASIC.

# GAAP Reconciliation and Management's Explanation of Non-GAAP Financial Measures

We present two measures in our selected financial data that are not measures of financial performance recognized by GAAP.

"Tangible book value per common share" is defined as our total stockholders' equity, excluding preferred stock, reduced by goodwill and other intangible assets, divided by total common shares outstanding. "Tangible common stockholders' equity to tangible assets" is defined as our total stockholders' equity, excluding preferred stock, reduced by goodwill and other intangible assets divided by total assets reduced by goodwill and other intangible assets.

These measures are important to investors interested in changes from period to period in tangible common equity per share exclusive of changes in intangible assets. For companies such as ours that have engaged in business combinations, purchase accounting can result in the recording of significant amounts of goodwill and other intangible assets related to those transactions.

You should not view this disclosure as a substitute for results determined in accordance with GAAP, and our disclosure is not necessarily comparable to that of other companies that use non-GAAP measures. The following table reconciles these non-GAAP financial measures to the most comparable GAAP financial measures, "book value per common share" and "Hilltop Holdings stockholders' equity to total assets" (in thousands, except per share data).

	December 31,										
		2012		2011	_	2010	2009		2	2008	
Book value per common share	\$	12.34	\$	11.60	\$	11.56	\$	11.77	\$	11.91	
Effect of goodwill and intangible assets	\$	(3.99)	\$	(0.59)	\$	(0.61)	\$	(0.64)	\$	(0.67)	
per share  Tangible book value per common share	\$	8.35	\$	11.01	\$	10.95	\$	11.13	\$	11.24	
Hilltop Holdings stockholders' equity	\$	1,144,496	\$	655,383	\$	653,055	\$	,	-	91,455	
Less: preferred stock		114,068						119,108		19,108	
Less: goodwill and intangible assets, net		331,508		33,062		34,587		36,229		37,990	
Tangible common equity		698,920		622,321		618,468		628,440	6	34,357	
Total assets		7,286,865		925,425		939,641		1,040,752		48,770	
Less: goodwill and intangible assets, net		331,508		33,062		34,587	_	36,229	_	37,990	
Tangible assets		6,955,357		892,363		905,054		1,004,523	1,0	10,780	
Equity to assets		15.71%	ó	70.82%	<b>6</b>	69.50%	ó	75.31%		75.47%	
Tangible common equity to tangible assets		10.05%	ó	69.74%	ó	68.33%	ó	62.56%		62.76%	

Item 7. Management's Discussion and Analysis of Financial Condition and Results of Operations.

The following discussion is intended to help the reader understand our results of operations and financial condition and is provided as a supplement to, and should be read in conjunction with, our audited consolidated financial statements and the accompanying notes thereto commencing on page F-1. In addition to historical financial information, the following discussion and analysis contains forward-looking statements that involve risks, uncertainties and assumptions. Our results and the timing of selected events may differ materially from those anticipated in these forward-looking statements as a result of many factors, including those discussed under "Item 1A. Risk Factors" and elsewhere in this Annual Report. See "Forward-Looking Statements." All dollar amounts in the following discussion are in thousands, except per share amounts.

Unless the context otherwise indicates, all references in this Management's Discussion and Analysis of Financial Condition and Results of Operations, or MD&A, to the "Company," "Hilltop," "HTH," "we," "us," "our" or "ours" or similar words are to Hilltop Holdings Inc. and its direct and indirect wholly owned subsidiaries, references to "PlainsCapital" refer to PlainsCapital Corporation (a wholly owned subsidiary of Hilltop), references to the "Bank" refer to PlainsCapital Bank (a wholly owned subsidiary of PlainsCapital), references to "First Southwest" refer to First Southwest Holdings, LLC (a wholly owned subsidiary of the Bank) and its subsidiaries as a whole, references to "FSC" refer to First Southwest Company (a wholly owned subsidiary of the Bank) and its subsidiaries as a whole and references to "NLASCO" refer to NLASCO, Inc. (a wholly owned subsidiary of Hilltop Holdings Inc.) and its subsidiaries as a whole.

### **OUR GENERAL STRUCTURE**

Beginning in 1995, we were founded as several companies under the name "Affordable Residential Communities" or "ARC," now known as Hilltop Holdings Inc., for the purpose of engaging in the business of acquiring, renovating, repositioning and operating manufactured home communities, as well as certain related businesses. In 1998 we formed a Maryland corporation for the purpose of acting as the investment vehicle for, and a co-general partner of, our operating partnership, HTH Operating Partnership LP, formerly known as Affordable Residential Communities LP. In May 2002, we completed a reorganization in which we acquired substantially all the other real property partnerships and other related businesses we had previously organized and operated.

Through the year ended December 31, 2005, we were organized as a fully-integrated, self-administered and self-managed equity real estate investment trust, or REIT, for U.S. Federal income tax purposes. In 2006, we revoked our election as a REIT for U.S. Federal income tax purposes.

In January 2007, we acquired NLASCO. NLASCO, in turn, owns National Lloyds Insurance Company, or NLIC, and American Summit Insurance Company, or ASIC, both of which are licensed property and casualty insurers operating in multiple states. In addition, NLASCO also owns the NALICO GA, a general agency that operates in Texas. NLIC commenced business in 1949 and currently operates in 14 states, with its largest market being the state of Texas. NLIC carries a financial strength rating of "A" (Excellent) by A.M. Best. ASIC was formed in 1955 and currently operates in 13 states, its largest market being the state of Arizona. ASIC carries a financial strength rating of "A" (Excellent) by A.M. Best. Both of these companies are regulated by the Texas Department of Insurance.

On July 31, 2007, we sold substantially all of the operating assets used in our manufactured home communities business and our retail sales and financing business to American Residential Communities LLC. We received gross proceeds of approximately \$890 million in cash, which represents the aggregate purchase price of \$1.8 billion, less the indebtedness assumed by the buyer. After giving effect to expenses, taxes and our continued outstanding preferred stock and senior notes, our net cash balance was approximately \$550 million.

In connection with our strategy to make acquisitions or effect business combinations, on May 8, 2012 we entered into a definitive agreement and plan of merger with PlainsCapital Corporation, a diversified financial institution which provides an array of financial products and services through its business and consumer banking, lending and financial advisory subsidiaries. On November 30, 2012, concurrent with the consummation of the Merger, we became a financial holding company registered under the Bank Holding Company Act of 1956, as amended by the Gramm-Leach-Bliley Act of 1999.

### **OVERVIEW**

On November 30, 2012, Hilltop acquired PlainsCapital Corporation in a stock and cash transaction, whereby PlainsCapital Corporation merged with and into Meadow Corporation, a wholly owned subsidiary of Hilltop Holdings Inc., with Meadow Corporation continuing as the surviving entity under the name "PlainsCapital Corporation" (the "Merger"). Based on Hilltop's closing stock price on November 30, 2012, the total purchase price was \$813.5 million, consisting of 27.1 million shares of common stock, \$311.8 million in cash and the issuance of 114,068 shares of Series B Preferred Stock. The fair market value of assets acquired, excluding goodwill, totaled \$6.5 billion, including \$3.2 billion of loans, \$730.8 million of investment securities and \$70.7 million of identifiable intangibles. The fair market value of the liabilities assumed was \$5.9 billion, including \$4.5 billion of deposits.

As a result of the Merger, the operating results of Hilltop for the year ended December 31, 2012 include the results from the operations acquired in the PlainsCapital Corporation transaction since December 1, 2012. Accordingly, our operating results and financial condition will not be comparable between 2012 and prior years. Additionally, the presentation of Hilltop's historical consolidated financial statements have been modified and certain items have been reclassified to conform to 2012 presentation which is more consistent with that of a financial institution that provides an array of financial products and services. Prior to the Merger with PlainsCapital Corporation, Hilltop's primary operations were to provide fire and homeowners insurance to low value dwellings and manufactured homes primarily in Texas and other areas of the south, southeastern and southwestern United States.

At December 31, 2012, on a consolidated basis, we had total assets of \$7.3 billion, total deposits of \$4.7 billion, total loans, including loans held for sale, of \$4.6 billion and stockholders' equity of \$1.1 billion. The Bank, one of our wholly owned subsidiaries, provides a broad array of financial products and services, including commercial banking, personal banking, wealth management and treasury management, from offices located throughout central, north and west Texas. In addition to the Bank, we have various subsidiaries with specialized areas of expertise that also offer an array of financial products and services such as mortgage origination, insurance and financial advisory services.

Historically, we have derived our revenue from a single insurance segment. The Merger with PlainsCapital Corporation on November 30, 2012 has resulted in an increase to four reportable segments that are organized primarily by the core products offered to the segments' respective customers. We anticipate that future revenues will be driven primarily from the banking and mortgage origination segments, with the remainder being generated by our insurance and financial advisory segments. Based on historical results of PlainsCapital Corporation, the relative share of total revenue provided by our banking and mortgage origination segments fluctuates depending on market conditions, and operating results for the mortgage origination segment tend to be more volatile than operating results for the banking segment.

The banking segment includes the operations of the Bank. The banking segment primarily provides business banking and personal banking products and services and generates revenue from its portfolio of earning assets. The Bank's results of operations are primarily dependent on net interest income, while also deriving revenue from other sources, including service charges on customer deposit accounts and trust fees. The operations of PrimeLending comprise the mortgage origination segment, which offers a variety of loan products from offices in 42 states and generates revenue predominantly from fees charged on the origination of loans and from selling these loans in the secondary market. The insurance segment includes the operations of NLASCO, which operates through its wholly owned subsidiaries, National Lloyds Insurance Company, ("NLIC"), and American Summit Insurance Company, ("ASIC"). Insurance segment revenues are primarily generated from net insurance premiums earned, less loss and loss adjustment expenses ("LAE") and policy acquisition and other underwriting expenses in Texas and other areas of the south, southeastern and southwestern United States. The financial advisory segment generates a majority of its revenues from fees and commissions earned from investment advisory and securities brokerage services at First Southwest. The principal subsidiaries of First Southwest are FSC, a broker-dealer registered with the Securities and Exchange Commission and Financial Industry Regulatory Authority, and First Southwest Asset Management, Inc., a registered investment advisor under the Investment Advisors Act of 1940. Additional information concerning our reportable segments is presented in Note 27, Segment and Related Information, in the notes to our consolidated financial statements.

We generate revenue from net interest income and from noninterest income. Net interest income represents the difference between the income earned on our assets, including our loans and investment securities, and our cost of funds, including the interest paid on the deposits and borrowings that are used to support our assets. Net interest income is a significant contributor to our operating results. Fluctuations in interest rates, as well as the amounts and types of interest-earning assets and interest-bearing liabilities we hold, affect net interest income. We generated \$28.8 million in net interest income during the year ended December 31, 2012, compared with net interest income of \$2.1 million in 2011 and net interest expense of \$0.8 million in 2010. The significant increase in net interest income during 2012 was primarily due to \$25.0 million in net interest income for the month ended December 31, 2012 from our banking segment that we acquired as a part of the Merger.

The other component of our revenue is noninterest income, which is primarily comprised of the following:

- (i) Net gains from sale of loans and mortgage loan origination fees. Through our wholly owned subsidiary, PrimeLending, we generate noninterest income by originating and selling mortgage loans. During the month ended December 31, 2012, we generated \$57.6 million in net gains from sale of loans and mortgage loan origination fees.
- (ii) Investment advisory fees and commissions and securities brokerage fees and commissions. Through our wholly owned subsidiary, First Southwest, we provide public finance advisory and various investment banking and brokerage services. We generated \$11.2 million in investment advisory fees and commissions and securities brokerage fees and commissions during the month ended December 31, 2012.
- (iii) Net insurance premiums earned. Through our wholly owned insurance subsidiary, NLASCO, we provide fire and limited homeowners insurance for low value dwellings and manufactured homes. We generated \$146.7 million, \$134.0 million and \$117.2 million in net insurance premiums earned during the years ended December 31, 2012, 2011 and 2010, respectively.

In the aggregate, we generated \$224.2 million, \$141.7 million and \$124.1 million in noninterest income during the years ended December 31, 2012, 2011 and 2010, respectively. The significant increase in noninterest income during 2012 was primarily due to the mortgage operations that we acquired as a part of the Merger.

We also incur noninterest expenses in the operation of our businesses. Our businesses engage in labor intensive activities and, consequently, employees' compensation and benefits represent the majority of our noninterest expenses.

### **Operating Results**

The net loss applicable to common stockholders for the year ended December 31, 2012 was \$5.9 million, or \$0.10 per diluted share, compared to net losses applicable to common stockholders of \$6.5 million, or \$0.12 per diluted share, for the year ended December 31, 2011, and \$13.5 million, or \$0.24 per diluted share, for the year ended December 31, 2010. As a result of the Merger on November 30, 2012, the net income of PlainsCapital for the month ended December 31, 2012 is included in the operating results of Hilltop for the year ended December 31, 2012.

Certain items included in net loss for 2012 resulted from purchase accounting, compensation expense related to retention agreements with two PlainsCapital executive officers and specific merger related expenses associated with the PlainsCapital transaction. The pretax effects of these items include net accretion on acquired earning assets and liabilities of \$6.1 million, amortization of identifiable intangibles of \$0.8 million, compensation expense of \$8.9 million and the specific merger related expenses of \$6.6 million. The after tax impact of these items was to increase the net loss by \$7.7 million.

Our insurance segment's underwriting gain or loss consists of net insurance premiums earned, less loss, LAE and policy acquisition and other underwriting expenses. Underwriting performance is one of the most important factors in evaluating the overall results of our insurance operations given the fluctuations that can occur in loss and LAE due to weather related events, as well as the uncertainties involved in the process of estimating reserves for losses and LAE. The underwriting results and fluctuations in other noninterest income and expense line items specific to our insurance operations are discussed in greater detail below. The following table shows the underwriting gain or loss, as well as other income and expense line items specific to the financial results of NLASCO (in thousands).

### **Summary of Insurance Operations**

	 Yea	ar En	ded December	31,		Variance					
	 2012		2011		2010	20	12 vs 2011	_2(	011 vs 2010		
Underwriting gain (loss):											
Homeowners	\$ (9,137)	\$	(123)	\$	(2,564)	\$	(9,014)	\$	2,441		
Fire	(4,517)		(2,057)		1,844		(2,460)		(3,901)		
Mobile Home	(1,637)		(5,811)		845		4,174		(6,656)		
Commercial	60		(2,305)		1,779		2,365		(4,084)		
Other	187		185		188		2		(3)		
Total underwriting loss	\$ (15,044)	\$	(10,111)	\$	2,092	\$	(4,933)	\$	(12,203)		
Other revenue (expense) items:											
Net investment income	6,308		6,306		5,873		2		433		
Net realized gains on investments	112		817		137		(705)		680		
Other income	7,334		6,785		6,744		549		41		
Depreciation and amortization	(1,361)		(1,714)		(1,788)		353		74		
Interest expense	(2,057)		(1,904)		(1,961)		(153)		57		
Total other revenue (expense) items	 10,336		10,290		9,005		46		1,285		
Operating income (loss) before federal	 10,000		10,200	_	7,005				1,203		
income taxes	(4,708)		179		11,097		(4,887)		(10,918)		
Federal income tax expense (benefit) on											
operating income (loss)	(2,385)		129		3,934		(2,514)		(3,805)		
Net income (loss) from continuing		-						-			
operations of NLASCO	\$ (2,323)	<u>\$</u>	50	\$	7,163	\$	(2,373)	\$	(7,113)		

The insurance segment's underwriting gain or loss consists of net insurance premiums earned, less loss, LAE and policy acquisition and other underwriting expenses. As presented in this exhibit, policy acquisition and other underwriting expenses encompass all expenses incurred relative to insurance segment operations, and include elements of multiple categories of expense otherwise reported as noninterest expense in the consolidated statements of operations. The insurance underwriting results are presented in the table below (in thousands).

		Yea	r En	ded December		Variance				
		2012		2011		2010	20	12 vs 2011	20	11 vs 2010
Direct insurance premiums written	\$	163,780	\$	155,054	\$	139,290	\$	8,726	\$	15,764
Net insurance premiums written	\$	150,451	\$	141,737	\$	121,691	\$	8,714	\$	20,046
Net insurance premiums earned	\$	146,701	\$	134,048	\$	117,192	\$	12,653	\$	16,856
Loss and LAE		109,159	,	96,734	•	70,943	*	12,425	Ψ	25,791
Policy acquisition and other underwriting		,		,		, -		12,423		23,791
expenses		52,586		47,425		44,157		5,161		3,268
Underwriting income (loss)	<u>\$</u>	(15,044)	\$	(10,111)	\$	2,092	\$	(4,933)	\$	(12,203)
Agency expenses	\$	(2,073)	\$	(1,789)	\$	(1,966)	\$	(284)	\$	177
Loss and LAE ratio		74.4%		72.2%		60.5%		2.2%	<u> </u>	11.7%
Policy acquisition and other		, ,,,,		, 2.2,0		00,570		2.2/0		11./70
underwriting less agency expense ratio		34.4%		34.0%		36.0%		0.4%		-2.0%
Combined ratio		108.8%		106.2%		96.5%		2.6%		9.7%

The loss and LAE ratio is loss and LAE divided by net insurance premiums earned for the same period. The underwriting expense ratio is policy acquisition and other underwriting expense less agency expenses, divided by net insurance premiums earned for the same period. The combined ratio is the sum of the loss and LAE ratio and the underwriting expense ratio.

Loss and LAE increased \$12.4 million for the year ended December 31, 2012, as compared to the same period in 2011. This increase is primarily due to the increased frequency and severity of current accident year wind and hail losses. Wind and hail losses increased \$12.8 million during the year ended December 31, 2012 as compared to the same period in 2011. Net insurance premiums earned increased 9.4% in the year ended December 31, 2012, as compared to the same period in 2011, due to an \$8.7 million increase in volume of written premiums over the last twelve months. Loss and LAE expenses increased 12.8% in the year ended December 31, 2012, as compared to 2011, due to higher incurred losses associated with wind and hail storms that occurred in Texas and Oklahoma and additional losses associated with a 9.4% increase in earned premiums. Policy acquisition and other underwriting expenses increased 10.9% for the year ended December 31, 2012, as compared to 2011, primarily due to increased direct written premiums.

The Company seeks to generate underwriting profitability. Management evaluates NLASCO's loss and LAE ratio by bifurcating the losses to derive catastrophic and non-catastrophic loss ratios. The non-catastrophic loss ratio excludes Property Claims Services events that exceed \$1.0 million of losses to NLASCO. Catastrophic events, including those that do not exceed our reinsurance retention, affect the Company's loss ratios. For the year ended December 31, 2012, catastrophic events that did not exceed our reinsurance retention accounted for \$23.3 million of the total loss and loss adjustment expense, as compared to \$20.3 million and \$12.3 million for the same periods in 2011 and 2010, respectively. Excluding catastrophic events, our combined ratios for the year ended December 31, 2012, 2011 and 2010 would have been 93.0%, 91.0% and 86.0%, respectively.

For the year ended December 31, 2012, the Company had net unfavorable development in losses related to two 2008 catastrophes, Hurricane Ike and Hurricane Dolly. The Company also incurred losses in 2012 related to a catastrophic wind and hail storm in Arizona from October of 2010. Gross losses incurred from these prior storms was \$0.8 million for the year ended December 31, 2012, compared to favorable development of \$7.0 million for the same period in 2011. These losses have no effect on net loss and LAE incurred because the catastrophic events exceeded our retention and are fully recoverable. In 2012, NLIC incurred an \$8.3 million loss from a Texas hail storm. The \$8 million retention for catastrophic losses applied to the Texas hailstorm, and affected 2012 loss and LAE. The primary financial effect beyond the reinsurance retention is additional reinstatement premium payable to the affected reinsurers. For the year ended December 31, 2012 and 2011, the Company recorded reinstatement premiums of \$0.5 million and \$0.1 million, respectively.

Our combined ratio for the year ended December 31, 2012 is 108.8%, as compared to 106.2% and 96.5% for the same periods in 2011 and 2010, respectively. The 2.6% increase in combined ratio from 2011 to 2012 is primarily due to the 2.2% increase in loss and LAE ratio for the year ended December 31, 2012. Net insurance premiums earned increased 9.4% in the year ended December 31, 2012, as compared to the same period in 2011, due to an \$8.7 million increase in the volume of written premiums over the last 12 months. Loss and LAE expenses increased 12.8% in the year ended December 31, 2012, as compared to 2011, due to higher incurred losses associated with wind and hail losses and storms that occurred in Texas and additional losses associated with a 9.4% increase in earned premiums. Policy acquisition and other underwriting expenses increased 10.9% for the twelve months ended December 31, 2012, as compared to 2011, which is a result of increased direct written premiums in Texas and the write-off of the policy administration system.

The 9.7% increase in combined ratio in 2011 compared to 2010, was primarily due to the 11.7% increase in loss and LAE ratio for the year ended December 31, 2011. Loss and LAE expenses increased 36.4% in 2011, as compared to 2010, due to higher incurred losses associated with wind and hail storms in Texas and additional losses associated with a 14.4% increase in earned premiums. Texas typically experiences seasonal tornado and hail storms; however, NLASCO suffered a dramatic increase in losses from five storms in April and May 2011 that created \$19.3 million in incurred losses. Additionally, there were fifteen days of widely dispersed, exceptional weather related losses experienced during the three months ended June 30, 2011, which resulted in losses of \$8.1 million. NLASCO also experienced an increase in the frequency and severity of fire losses, which resulted in \$7.1 million in incurred losses above prior year. Policy acquisition and other underwriting expenses increased 7.4% for the year ended December 31, 2011, as compared to 2010, which is a direct result of an 11.3% increase in direct written premiums.

### **Net Interest Income**

On a consolidated basis, net interest income increased \$26.8 million in 2012 compared with 2011 primarily due to the PlainsCapital acquisition on November 30, 2012. Net interest income increased \$2.9 million in 2011 compared with 2010, primarily due to higher investment income at the parent of \$2.5 million and \$0.4 million within our insurance segment.

The taxable equivalent net interest margin for the banking segment was 5.83% for the month of December 2012. The taxable equivalent net interest margin was impacted by accretion of discount on loans of \$6.3 million, amortization of premium on acquired securities of \$0.7 million and amortization of premium on acquired time deposits of \$0.4 million. As a result of these items, the taxable equivalent interest margin increased by 140 basis points.

We consider our banking segment to be the primary generator of our net interest income. The banking segment provides business banking and personal banking products and services and generates revenue from its portfolio of interest earning assets. The banking segment's results are primarily dependent on net interest income.

The table below provides additional details regarding our banking segment's net interest income for the month ended December 31, 2012 (dollars in thousands).

	Month Ended December 31, 2012							
		Average Balance		Interest arned or Paid	Yield or Rate			
Assets								
Interest-earning assets								
Loans, gross (1)	\$	4,148,317	\$	25,212	7.29%			
Investment securities - taxable		494,285		444	1.08%			
Investment securities - non-taxable (2)		175,850		479	3.27%			
Federal funds sold and securities purchased under								
agreements to resell		33,180		48	1.74%			
Interest-bearing deposits in other financial institutions		299,464		68	0.27%			
Other		33,594		57	2.04%			
Interest-earning assets, gross		5,184,690		26,308	6.09%			
Allowance for loan losses		248		-				
Interest-earning assets, net		5,184,938						
Noninterest-earning assets		814,461						
Total assets	\$	5,999,399						
Liabilities and Stockholders' Equity								
Interest-bearing liabilities								
Interest-bearing deposits	\$	4,267,736	\$	1,009	0.28%			
Notes payable and other borrowings	·	560,572	•	123	0.26%			
Total interest-bearing liabilities (3)		4,828,308		1.132	0.28%			
Noninterest-bearing liabilities		.,020,000		1,132	0.2070			
Noninterest-bearing deposits		289,871						
Other liabilities		58,492						
Total liabilities		5,176,671						
Stockholders' equity		822,728						
Total liabilities and stockholders' equity	\$	5,999,399						
Net interest income (2)			<del></del>	25,176				
Net interest spread (2)			Ψ	23,170	£ 010/			
Net interest margin (2)					5.81%			
Same Same (a)					5.83%			

<sup>(1)</sup> Average loans include non-accrual loans.

Our consolidated net interest margin includes the yields and costs associated with certain items within interest-earning assets and interest-bearing liabilities in the financial advisory segment, as well as the borrowing costs of Hilltop at the holding company level, both of which reduce our consolidated net interest margin.

<sup>(2)</sup> Taxable equivalent adjustments are based on a 35% tax rate. The adjustment to interest income was \$0.2 million at December 31, 2012.

<sup>(3)</sup> Excludes the allocation of interest expense on PlainsCapital Corporation debt totaling \$0.1 million at December 31, 2012.

The insurance segment contributed \$4.7 million of net interest income for the year ended December 31, 2012, compared to \$4.9 million for the same period in 2011.

The financial advisory segment had net interest income of \$1.2 million during the month ended December 31, 2012, consisting of securities lending activity, customer margin loan balances and investment securities used to support sales, underwriting, and other customer activities.

### **Noninterest Income**

Noninterest income was \$224.2 million in 2012 compared with \$141.7 million in 2011, an increase of \$82.6 million. Noninterest income increased by \$17.6 million in 2011, from \$124.1 million in 2010. The increase in 2012 was primarily due to the acquisition of PlainsCapital and the inclusion of \$68.5 million in noninterest income related to activities within its mortgage origination and financial advisory segments, while the increase from 2010 to 2011 related to growth in net insurance premiums earned within our insurance segment.

Our insurance segment had net insurance premiums earned of \$146.7 million in 2012, compared to \$134.0 million for 2011. The higher volume of earned premiums of \$12.7 million is primarily attributable to our marketing efforts directed at homeowners products, offset by an increase in the cost of catastrophe reinsurance. Net realized gains decreased \$0.7 million during the year ended December 31, 2012 due to decreased levels of securities sales. Other income was \$8.6 million for the year ended December 31, 2012, as compared to \$6.8 million for the same period in 2011.

Direct insurance premiums written by major product line are presented in the table below (in thousands).

		Ve	ar End	ed December	Variance					
	2012		2011 2		2010	2012 vs 2011		201	1 vs 2010	
Direct Insurance Premiums Written: Homeowners Fire Mobile Home Commercial Other	\$	73,943 51,345 30,123 8,043 326 163,780	\$ \$	70,177 49,812 26,353 8,380 332 155,054	\$	63,413 45,637 22,344 7,537 359 139,290	\$	3,766 1,533 3,770 (337) (6) 8,726	\$	6,764 4,175 4,009 843 (27) 15,764

Total direct insurance premiums written increased for the years ended December 31, 2012 and 2011, for our three largest insurance product lines, due to expanded distribution of insurance products and growth on existing insurance products. Higher value homeowners and commercial insurance products generated \$1.6 million in direct written premiums for the year ended December 31, 2012, while new products generated \$9.0 million in direct written premiums in 2011. Direct insurance premiums written in Texas, Oklahoma, Georgia, Arizona and Tennessee increased \$6.7 million on existing products in the year ended December 31, 2012, as compared to the same period in 2011. Similarly, our existing products in these same states grew by \$6.8 million in the year ended December 31, 2011, as compared to the same period in 2010.

Net insurance premiums written by major product line are presented in the table below (in thousands).

• •		Ye	ar End	Variance						
	2012		2011		2010		2012 vs 2011		201	1 vs 2010
Net Insurance Premiums Written: Homeowners Fire Mobile Home Commercial Other	\$	67,926 47,166 27,672 7,388 299 150,451	\$	64,150 45,534 24,090 7,660 303 141,737	\$	55,401 39,871 19,521 6,585 313 121,691	\$	3,776 1,632 3,582 (272) (4) 8,714	\$	8,749 5,663 4,569 1,075 (10) 20,046

Total net insurance premiums written increased for the year ended December 31, 2012 for our three largest insurance product lines of business due to higher direct written premiums of \$8.7 million and increases of \$1.0 million in both assumed and ceded premiums in 2012. In 2011, total net insurance premiums written increased for our largest insurance product lines due to higher direct written premiums of \$15.8 million and a decrease in ceded premiums of \$4.0 million. Ceded premiums increased primarily as a result of higher reinstatement premiums and increased reinsurance costs due to higher gross premiums written.

Net insurance premiums earned by major product line are presented in the table below (in thousands).

		Ye	ar Enc	led December	Variance					
Net Insurance Premiums Earned:		2012		2011		2010		2012 vs 2011		1 vs 2010
Homeowners	\$	66,233 45,990	\$	60,671	\$	53,353	\$	5,562	\$	7,318
Mobile Home		26,982		43,063 22,783		38,397 18,799		2,927 4,199		4,666 3,984
Commercial Other		7,204 292		7,244 287		6,341 302		(40)		903 (15)
	\$	146,701	\$	134,048	\$	117,192	\$	12,653	\$	16,856

Net insurance premiums earned for the year ended December 31, 2012 and 2011 were up as compared to the same periods in 2011 and 2010, respectively, primarily due to the increases in net insurance premiums written of \$8.7 million and \$20.0 million, respectively. These increases were offset by increases in unearned insurance premiums during 2012 and 2011 compared to their respective prior years of \$3.9 million and \$3.2 million, respectively.

The banking segment's noninterest income was \$9.3 million during the month ended December 31, 2012 and primarily related to intercompany financing charges associated with the lending commitment on the PrimeLending warehouse line of credit.

The mortgage origination segment's noninterest income was \$57.6 million for the month ended December 31, 2012 and was generated by net gains from sale of loans and mortgage loan origination fees.

Additionally, the majority of noninterest income generated by our financial advisory segment of \$10.9 million for the month ended December 31, 2012 was from fees and commissions earned from investment advisory and securities brokerage activities.

### **Noninterest Expense**

Noninterest expense in 2012 increased \$100.3 million compared with the year ended December 31, 2011, while noninterest expense in 2011 increased \$30.4 million compared with the year ended December 31, 2010. The primary driver of the increase during 2012 was the inclusion of employees' compensation and benefits, occupancy and equipment and other expenses specifically attributable to expenses for those segments acquired as a part of the PlainsCapital acquisition. Additionally, loss and loss adjustment expenses associated with the insurance segment increased \$12.4 million in 2012 compared to 2011, and \$25.8 million when comparing 2011 to 2010. Further discussion regarding these increases follows.

Within the insurance segment, noninterest expense includes both loss and LAE expenses and policy acquisition and other underwriting expenses, as well as other noninterest expenses. Loss and LAE are recognized based on formula and case basis estimates for losses reported with respect to direct business, estimates of unreported losses based on past experience and deduction of amounts for reinsurance placed with reinsurers. Loss and LAE for the year ended December 31, 2012 was \$109.2 million, as compared to \$96.7 million for the same period in 2011. This increase was primarily a result of increased severity of wind and hail storms from April, May and June 2012 weather events and the increased exposure related to premium growth. Loss and LAE for the year ended December 31, 2011 increased \$25.8 million from \$70.9 million for the same period in 2010, and was a result of wind and hail storms that occurred in 2011 in Texas, in which five storms resulted in incurred losses of \$19.3 million, and fifteen days of widely dispersed, exceptional weather related losses resulted in losses of \$8.1 million.

The loss and LAE ratio is calculated by taking the ratio of incurred losses and LAE to net insurance premiums earned for the same period. The loss and LAE ratio for the years ended December 31, 2012, 2011 and 2010 was 74.4%, 72.2% and 60.5%, respectively.

The Company's net loss and LAE and the gross loss and LAE ratios are shown in the table below.

	Year Ended December 31,						
		2012		2011	2010		
Loss and LAE (in thousands):			_		•	25.014	
Homeowners	\$	51,628	\$	39,329	\$	35,814	
Fire		34,022		29,885		22,085	
Mobile Home		18,947		20,534		10,871	
Commercial		4,562		6,986		2,173	
	\$	109,159	\$	96,734	<u>\$</u>	70,943	
Incurred Claim Count:				6.020		0.010	
Homeowners		10,000		6,838		8,010	
Fire		8,333		8,413		6,273	
Mobile Home		4,853	,	9,518		4,870	
Commercial		1,110		1,162		998	
		24,296		25,931	_	20,151	
Average Loss and LAE per Claim:					_		
Homeowners	\$	5,163	\$	5,752	\$	4,471	
Fire		4,083		3,552		3,521	
Mobile Home		3,904		2,157		2,232	
Commercial		4,110		6,012		2,177	
Loss and LAE Ratio:		== 00	,	CA 90	,	67.1%	
Homeowners		77.9%	-	64.89	-	•	
Fire		74.0%		69.49	•	57.5%	
Mobile Home		70.2%		90.19		57.8%	
Commercial		63.3%	6	96.4%	<b>o</b>	34.3%	

As previously noted, policy acquisition and other underwriting expenses encompass all expenses incurred relative to insurance segment operations, and include elements of multiple categories of expense otherwise reported as noninterest expense in the consolidated statements of operations. Policy acquisition and other underwriting expenses were as follows (in thousands).

·	Year Ended December 31,						Variance				
	2012		2011			2010	010 2012 vs 2011		201	1 vs 2010	
Amortization of deferred policy acquisition costs  Other underwriting expenses	\$	38,757 13,829	\$	34,755 12,670	\$	31,256 12,901	\$	4,002 1,159	\$	3,499 (231)	
Total policy acquisition and other underwriting expenses		52,586 (2,073)		47,425 (1,789)		44,157 (1,966)		5,161 (284)		3,268 177	
Total policy acquisition and other underwriting expenses less agency expenses  Net insurance premiums earned	\$ \$	50,513 146,701 34.4%	\$ \$	45,636 134,048 34.0%	\$	42,191 117,192 36.0%	\$	4,877 12,653 0.4%	\$	3,445 16,856 -2.0%	

Total policy acquisition and other underwriting expenses, excluding agency expenses, for the year ended December 31, 2012 were up \$4.9 million due to the increase in amortization of deferred policy acquisition costs ("DAC") of \$4.0 million and an increase in other underwriting expenses of \$1.2 million. The increase in other underwriting expenses during 2012 included the write down of the policy administration system the Company was unable to successfully implement of \$1.8 million. The increase in amortization of DAC is a result of \$8.7 million higher direct written premiums. Total policy acquisition and other underwriting expenses, less agency expenses, for the year ended December 31, 2011 were up \$3.5 million, as compared to the same period in 2010, primarily due to higher amortization of DAC.

Other noninterest expenses, including employees' compensation and benefits, occupancy and equipment, increased \$84.8 million in 2012 compared to 2011, and \$1.5 million when comparing 2011 to 2010. The 2012 increase was primarily due to the inclusion of \$77.4 million in aggregate noninterest expenses within those segments acquired as a part of the PlainsCapital acquisition, as well as increases in professional services and other administrative expenses. Included in employee's compensation and benefits expense is an

\$8.9 million charge related to the Merger and associated with separate retention agreements between Hilltop and two executive officers of PlainsCapital. The increases in professional fees are due to increases in acquisition activities related to due diligence activities in both 2011 and 2012.

#### **Income Taxes**

The Company had a \$1.1 million income tax benefit for the year ended December 31, 2012, compared to an income tax benefit of \$5.0 million for the same period in 2011. The reduction in income tax benefit during 2012 was primarily due the operating income generated by PlainsCapital. The effective income tax rate for the year ended December 31, 2012 is not indicative of future effective income tax rates as a result of current period tax adjustments related to the Merger.

During the year ended December 31, 2011, the Company had a \$5.0 million income tax benefit, compared to \$1.0 million for 2010. The benefit increased in 2011 due to a pre-tax loss of \$11.5 million for the year ended December 31, 2011, compared with a \$1.6 million pre-tax loss for the same period in 2010. Also contributing to the benefit in 2011 was the release of the allowance for uncertain tax positions on the state tax receivable at the parent of \$1.0 million. We allocate income taxes in accordance with ASC 740.

### **Preferred Stock Dividends**

As a result of the Merger, the outstanding shares of PlainsCapital Non-Cumulative Perpetual Preferred Stock, Series C, all of which are held by the U.S. Department of the Treasury, were converted on a one-for-one basis into shares of Hilltop Non-Cumulative Perpetual Preferred Stock, Series B (the "Hilltop Series B Preferred Stock"). Holders of the Hilltop Series B Preferred Stock are entitled to noncumulative cash dividends at a fluctuating dividend rate based on the Bank's level of qualified small business lending. The terms of the Series B Preferred Stock provide for the payment of non-cumulative dividends on a quarterly basis. The dividend rate, as a percentage of the liquidation amount, fluctuates while the Series B Preferred Stock is outstanding based upon changes in the level of qualified small business lending by the Bank from its Baseline. The shares of Series B Preferred Stock are senior to shares of our common stock with respect to dividends and liquidation preference. At December 31, 2012, \$114.1 million of our Series B Preferred Stock was outstanding. For the year ended December 31, 2012, we paid dividends of \$0.3 million.

On March 11, 2010 and June 10, 2010, the Hilltop board of directors declared quarterly cash dividends of \$0.5156 per share on each of the 5,000,000 outstanding shares of our Series A Preferred Stock, payable April 30, 2010 and July 30, 2010, amounting to \$2.6 million on each disbursement date. On August 6, 2010, the Company called for redemption all of the outstanding shares of its Series A Preferred Stock. The Series A Preferred Stock was redeemed on September 6, 2010, at a cash redemption price of \$25.2063 per share, representing the liquidation preference of \$25.00 per share, plus accrued and unpaid dividends to, and including, the date of redemption. For the year ended December 31, 2010, the dividend was \$1.2375 per share.

#### Financial Condition

The following discussion contains a more detailed analysis of our financial condition for the years ended December 31, 2012, 2011 and 2010.

### **Securities Portfolio**

At December 31, 2012, investment securities consisted of U.S. government and its agencies, obligations of municipalities in the State of Texas, mortgage-backed, corporate debt, and equity securities, a note payable and warrants. We have the ability to categorize investments as trading, available-for-sale, and held-to-maturity. We classify our fixed maturities and equity securities as available-for-sale. Trading securities are bought and held principally for the purpose of selling them in the near term.

The securities portfolio plays a role in the management of our interest rate sensitivity and generates additional interest income. In addition, the securities portfolio is used to meet collateral requirements for public and trust deposits, securities sold under agreements to repurchase and other purposes. The available for sale securities portfolio serves as a source of liquidity. Historically, our policy has been to invest primarily in securities of the U.S. government and its agencies, obligations of municipalities in the State of Texas and other high grade fixed income securities to minimize credit risk.

The securities portfolio consists of two major components: trading securities and securities available for sale. Trading securities are carried at fair value, marked to market through operations and held at the Bank and First Southwest.

Securities that may be sold in response to changes in market interest rates, changes in securities' prepayment risk, increases in loan demand, general liquidity needs and other similar factors are classified as available for sale and are carried at estimated fair value, with unrealized gains and losses recorded in accumulated other comprehensive income.

The table below summarizes our securities portfolio (in thousands).

	December 31,							
		2012		2011	2010			
Trading securities, at fair value	\$	90,113	\$		\$	<del></del>		
Securities available for sale, at fair value								
U.S. government agencies:				20.165		16 001		
Bonds		533,422		29,165		16,001		
Residential mortgage-backed securities		23,581		12,652		13,641		
Collateralized mortgage obligations		96,049						
Corporate debt securities		87,189		100,681		90,926		
States and political subdivisions		172,934		· —				
States and political subdivisions		1,073		2,303		2,594		
Commercial mortgage-backed securities		20,428		19,022		8,768		
Equity securities		44,160		38,588				
Note receivable								
Warrants		12,117		21,789		121 020		
		. 990,953		224,200		131,930		
Securities held to maturity, at amortzied cost								
U.S. government agencies:						17,035		
Bonds			_	224 222	<u> </u>			
Total securities portfolio	\$	1,081,066	\$	224,200	\$	148,965		

We had a net unrealized gain of \$12.5 million related to the available for sale investment portfolio at December 31, 2012.

The following table sets forth the estimated maturities of securities, excluding trading and available for sale equity securities. Contractual maturities may be different (dollar amounts in thousands, yields are tax-equivalent).

	December 31, 2012									
		One Year One Year to Or Less Five Years		ne Year to	Five Years to Ten Years		Greater Than Ten Years		Total	
U.S. government agencies										
Bonds Amortized cost	\$	6,999 7,076	\$	30,469 31,472	\$		\$	494,466 \$ 494,874	531,934 533,422	
Fair value Weighted average yield		3.03%	)	1.86%		_		1.60%	1.63%	
Residential mortgage-backed securities  Amortized cost		32 32 -0.65%	)	6,693 6,706 1.86%	1	84 83 6.07%	ó	16,215 16,760 4.98%	23,024 23,581 4.07%	
Collateralized mortgage obligations  Amortized cost		34,952 34,921 0.80%	, 0	47,558 47,566 1.02%	)	_		13,564 13,562 4.31%	96,074 96,049 1.40%	
Corporate debt securities  Amortized cost  Fair value  Weighted average yield		14,154 14,282 3.71%	, 0	40,249 43,888 3.89%	, D	24,282 28,024 4.65%	6	915 995 6.23%	79,600 87,189 4.12%	
States and political subdivisions  Amortized cost  Fair value  Weighted average yield.				5,372 5,369 2.25%	ó	17,098 17,042 2.41%	<b>6</b>	152,534 150,523 3.31%	175,004 172,934 3.19%	
Commercial mortgage-backed securities  Amortized cost  Fair value  Weighted average yield				_ _				1,001 1,073 5.99%	1,001 1,073 5.99%	
Note receivable				40,508					40,508	
		58								

	December 31, 2012								
<b>-</b>		One Year Or Less		One Year to Five Years	Five Years to Ten Years	_	reater Than Ten Years		Total
Fair value		_		44,160				_	44,160
Weighted average yield				12.64%					12.64%
Warrants									12.0170
Amortized cost				12,068					12,068
Fair value				12,117					12,117
Weighted average yield				0.36%					0.36%
Total securities portfolio									0.5070
Amortized cost	\$	56,137	\$	182,917	\$ 41,464	\$	678,695	\$	959,213
Fair value		56,311		191,278	45,149	•	677,787	Ψ	970,525
Weighted average yield		1.81%	6	4.39%	3.73%	6	2.13%	, D	2.61%

#### Loan Portfolio

Consolidated loans held for investment at December 31, 2012 are detailed in the table below (in thousands) and classified by type.

	Acquired Impaired	Acquired Performing	Total Acquired Loans	Originated	Total Loans
Commercial and industrial	\$ 71,386	\$ 1,492,072	\$ 1,563,458	\$ 96,835	\$ 1,660,293
Real estate	62,247	1,031,379	1,093,626	90,611	1,184,237
Construction and land development	33,070	235,777	268,847	11,627	280,474
Consumer	77	25,061	25,138	2,254	27,392
Loans, gross	166,780	2,784,289	2,951,069	201,327	3,152,396
Allowance for loan losses		<del></del>		(3,409)	(3,409)
Loans, net of allowance	\$ 166,780	\$ 2,784,289	\$ 2,951,069	\$ 197,918	\$ 3,148,987

### Banking Segment

The loan portfolio constitutes the major earning asset of the banking segment and typically offers the best alternative for obtaining the maximum interest spread above the banking segment's cost of funds. The overall economic strength of the banking segment generally parallels the quality and yield of its loan portfolio. The banking segment's total loans, net of the allowance for loan losses, were \$4.1 billion at December 31, 2012. The banking segment's loan portfolio includes a \$1.6 billion warehouse line of credit extended to PrimeLending, of which \$1.3 billion was drawn at December 31, 2012 and is eliminated from net loans on our consolidated balance sheets.

The banking segment does not generally participate in syndicated loan transactions and has no foreign loans in its portfolio. At December 31, 2012, the banking segment had loan concentrations (loans to borrowers engaged in similar activities) that exceeded 10% of total loans in its real estate loan portfolio. The areas of concentration within our real estate portfolio were construction and land development loans and non-construction commercial real estate loans. At December 31, 2012, construction and land development loans were 9.64% of total loans, while non-construction commercial real estate loans were 28.98% of total loans. The banking segment's loan concentrations were within regulatory guidelines at December 31, 2012.

The following table provides information regarding the maturities of the banking segment's commercial and real estate loans held for investment, net of unearned income (in thousands).

	December 31, 2012							
		Due Within One Year		ue From One o Five Years		Due After Five Years		Total
Commercial and industrial  Real estate (including construction and land	\$	2,067,087	\$	464,088	\$	117,983	\$	2,649,158
development)	\$	224,254 2,291,341	\$	586,022 1,050,110	\$	655,083 773,066	\$	1,465,359 4,114,517
Fixed rate loans	\$ \$	2,186,665 104,676 2,291,341	\$ \$	1,030,085 20,025 1,050,110	\$ <u>\$</u>	772,140 926 773,066	\$ <u>\$</u>	3,988,890 125,627 4,114,517

In the table above, floating rate loans that have reached their applicable rate floor or ceiling are classified as fixed rate loans rather than floating rate loans. The majority of floating rate loans carry an interest rate tied to The Wall Street Journal Prime Rate, as published in The Wall Street Journal.

## Mortgage Origination Segment

The loan portfolio of the mortgage origination segment consists of loans held for sale, primarily single-family residential mortgages funded through PrimeLending, and pipeline loans, which are loans in various stages of the application process, but not yet closed and funded. Pipeline loans may not close if potential borrowers elect in their sole discretion not to proceed with the loan application. Total loans held for sale was \$1.4 billion at December 31, 2012.

The components of the mortgage origination segment's loans held for sale and pipeline loans at December 31, 2012 are shown in the following table (in thousands).

Loans held for sale:  Unpaid principal balance  Fair value adjustment	\$ 1,358,267 40,908
,	\$ 1,399,175
Pipeline loans:	
Unpaid principal balance	\$ 968,083
Fair value adjustment	 15,150
•	\$ 983,233

### Financial Advisory Segment

The loan portfolio of the financial advisory segment consists primarily of margin loans to customers and correspondents. These loans are collateralized by the securities purchased or by other securities owned by the clients and, because of collateral coverage ratios, are believed to present minimal collectibility exposure. Additionally, these loans are subject to a number of regulatory requirements as well as First Southwest's internal policies. The financial advisory segment's total loans, net of the allowance for loan losses, were \$277.0 million at December 31, 2012.

### Allowance for Loan Losses

The allowance for loan losses is a reserve established through a provision for loan losses charged to expense, which represents management's best estimate of probable losses inherent in the existing portfolio of loans held for investment. Our management has responsibility for determining the level of the allowance for loan losses, subject to review by the Audit Committee of our Board of Directors and the Directors' Loan Review Committee of the Bank's Board of Directors.

It is our management's responsibility at the end of each quarter, or more frequently as deemed necessary, to analyze the level of the allowance for loan losses to ensure that it is appropriate for the estimated credit losses in the portfolio consistent with the Interagency Policy Statement on the Allowance for Loan and Lease Losses and the Receivables and Contingencies Topics of the ASC. Estimated credit losses are the probable current amount of loans that we will be unable to collect given facts and circumstances as of the evaluation date. When management determines that a loan, or portion thereof, is uncollectible, the loan, or portion thereof, is charged off against the allowance for loan losses. Any subsequent recovery of charged-off loans is added back to the allowance for loan losses.

We have developed a methodology that seeks to determine an allowance within the scope of the Receivables and Contingencies Topics of the ASC. Each of the loans that has been determined to be impaired is within the scope of the Receivables Topic and is individually evaluated for impairment using one of three impairment measurement methods as of the evaluation date: (1) the present value of expected future discounted cash flows on the loan, (2) the loan's observable market price, or (3) the fair value of the collateral if the loan is collateral dependent. Specific reserves are provided in our estimate of the allowance based on the measurement of impairment under these three methods, except for collateral dependent loans, which require the fair value method. All non-impaired loans are within the scope of the Contingencies Topic. Estimates of loss for the Contingencies Topic are calculated based on historical loss experience by loan portfolio segment adjusted for changes in trends, conditions, and other relevant factors that affect repayment of loans as of the evaluation date. While historical loss experience provides a reasonable starting point for the analysis, historical losses, or recent trends in losses, are not the sole basis upon which to determine the appropriate level for the allowance for loan losses. Management considers recent qualitative or environmental factors that are likely to cause estimated credit losses associated with the existing portfolio to differ from historical loss experience, including but not limited to: changes in lending policies and procedures; changes in underwriting standards; changes in economic and business conditions and developments that affect the collectibility of the

portfolio; the condition of various market segments; changes in the nature and volume of the portfolio and in the terms of loans; changes in lending management and staff; changes in the volume and severity of past due loans, the volume of non-accrual loans, and the volume and severity of adversely classified or graded loans; changes in the loan review system; changes in the value of underlying collateral for collateral-dependent loans; and any concentrations of credit and changes in the level of such concentrations.

We design our loan review program to identify and monitor problem loans by maintaining a credit grading process, ensuring that timely and appropriate changes are made to the loans with assigned risk grades and coordinating the delivery of the information necessary to assess the appropriateness of the allowance for loan losses. Loans are evaluated for impairment when: (i) payments on the loan are delayed, typically by 90 days or more (unless the loan is both well secured and in the process of collection), (ii) the loan becomes classified, (iii) the loan is being reviewed in the normal course of the loan review scope, or (iv) the loan is identified by the servicing officer as a problem. We review on an individual basis all loan relationships over \$0.5 million that exhibit probable or observed credit weaknesses, the top 25 loan relationships by dollar amount in each market we serve, and additional relationships necessary to achieve adequate coverage of our various lending markets.

Homogenous loans, such as consumer installment loans, residential mortgage loans and home equity loans, are not individually reviewed and are generally risk graded at the same levels. The risk grade and reserves are established for each homogenous pool of loans based on the expected net charge-offs from current trends in delinquencies, losses or historical experience and general economic conditions. At December 31, 2012, we had no material delinquencies in these types of loans.

The allowance is subject to regulatory examinations and determinations as to adequacy, which may take into account such factors as the methodology used to calculate the allowance and the size of the allowance. While we believe we have an appropriate allowance for our existing portfolio at December 31, 2012, additional provisions for losses on existing loans may be necessary in the future. We recorded net charge-offs in the amount of \$0.4 million for the month ended December 31, 2012. Our allowance for loan losses totaled \$3.4 million at December 31, 2012.

In connection with the acquisition of PlainsCapital, Hilltop acquired loans both with and without evidence of credit quality deterioration since origination. The acquired loans were initially recorded at fair value with no carryover of any allowance for loan losses.

Provisions for loan losses are charged to operations to record the total allowance for loan losses at a level deemed appropriate by the banking segment's management based on such factors as the volume and type of lending it conducted, the amount of non-performing loans and related collateral security, the present level of the allowance for loan losses, the results of recent regulatory examinations, generally accepted accounting principles, general economic conditions and other factors related to the ability to collect loans in its portfolio. The provision for loan losses, primarily in the banking segment, was \$3.8 million for the month ended December 31, 2012.

The following table presents the activity in our allowance for loan losses for the month ended December 31, 2012 (dollars in thousands). Substantially all of the activity shown below occurred within the banking segment, which was acquired as a part of the PlainsCapital transaction.

Balance, December 1, 2012	\$	
Provisions charged to operating expenses		3,800
Recoveries of loans previously charged off:		
Commercial and industrial		
Real estate		
Construction and land development		
Consumer		
Total recoveries		
Loans charged off:		
Commercial and industrial		391
Real estate		
Construction and land development		
Consumer		
Total charge-offs		391
Net charge-offs	<del></del> -	(391)
Balance, end of year	\$	3,409
· · · · · · · · · · · · · · · · · · ·		

The distribution of the allowance for loan losses among loan types and the percentage of the loans for that type to gross loans, excluding unearned income, at December 31, 2012 are presented in the table below (dollars in thousands).

	R	leserve	% of Gross Loans
Commercial and industrial	\$	1,845	52.69%
Real estate (including construction and land			
development)		1,559	46.44%
Consumer		5	0.87%
Total	\$	3,409	100.00%

### Potential Problem Loans

Potential problem loans consist of loans that are performing in accordance with contractual terms but for which management has concerns about the ability of an obligor to continue to comply with repayment terms because of the obligor's potential operating or financial difficulties. Management monitors these loans and reviews their performance on a regular basis. At December 31, 2012, we had 8 credit relationships totaling \$8.7 million of potential problem loans, which are assigned a grade of special mention within our risk grading matrix. Potential problem loans contain potential weaknesses that could improve, persist or further deteriorate. If such potential weaknesses persist without improving, the loan is subject to downgrade, typically to substandard, in three to six months.

### Non-Performing Assets

The following table presents our components of non-performing assets at December 31, 2012 (dollars in thousands).

Non-performing loans as a percentage of total loans	 0.04%
Other real estate owned	\$ 11,098
Other repossessed assets	\$ 557
Non-performing assets	\$ 13,411
Non-performing assets as a percentage of total assets	 0.18%

At December 31, 2012, non-performing loans totaled \$1.8 million all of which were loans secured by residential real estate. Loans past due 90 days and still accruing were \$2.0 million at December 31, 2012, all of which were secured commercial and industrial loans. There were no troubled debt restructurings at December 31, 2012.

Other real estate owned was \$11.1 million at December 31, 2012 and included commercial properties of \$6.8 million, commercial real estate property consisting of parcels of unimproved land of \$3.1 million and residential lots under development of \$1.2 million.

### **Insurance Losses and Loss Adjustment Expenses**

The liability for insurance losses and loss adjustment expenses represents estimates of the ultimate unpaid cost of all losses incurred, including losses for claims that have not yet been reported. Separately for each of NLIC and ASIC and each line of business, our actuaries estimate the liability for unpaid losses and LAE by first estimating ultimate losses and LAE amounts for each year, prior to recognizing the impact of reinsurance. The methods that our actuaries utilize to estimate ultimate loss and LAE amounts are paid and reported loss development methods and paid and reported Bornhuetter-Ferguson methods.

Insured losses for a given accident year change in value over time as additional information on claims is received, as claim conditions change and as new claims are reported. This process is commonly referred to as loss development. To project ultimate losses and LAE, our actuaries examine the paid and reported losses and LAE for each accident year and multiply these values by a loss development factor. The selected loss development factors are based upon a review of the loss development patterns indicated in the companies' historical loss triangles and applicable insurance industry loss development factors.

The Bornhuetter-Ferguson, or BF, Method is a procedure that weights an expected ultimate loss and LAE amount, and the result of the loss development method. This method is useful when loss data is immature or sparse because it is not as sensitive as the loss development method to unusual variations in the paid or reported amounts. The BF method requires an initial estimate of expected ultimate losses and LAE. For each year, the expected ultimate losses and LAE is based on a review of the ultimate loss ratios indicated in the companies' historical data and applicable insurance industry ultimate loss ratios. Each loss development factor, paid or reported, implies a certain percent of the ultimate losses and LAE is still unpaid or unreported. The amounts of unpaid or unreported losses and LAE by year are estimated as the percentage unpaid or unreported, times the expected ultimate loss and LAE amounts. To project ultimate losses and LAE, the actual paid or reported losses and LAE to date are added to the estimated unpaid or unreported amounts.

The results of each actuarial method performed by year are reviewed to select an ultimate loss and LAE amount for each accident year. In general, more weight is given to the loss development projections for more mature accident periods and more weight is given to the BF methods for less mature accident periods.

The combination of the methodologies described above is used for all insurance lines of business, regardless of whether the line is a short-tailed or long-tailed line of business, though specific parameter selections within the methods vary to reflect the nature of the underlying line of business. ASIC and NLIC specialize in writing fire and extended coverage for low-value dwellings, mobile homes and homeowners, which generally are considered short-tailed coverages. In addition, ASIC and NLIC write a small amount of commercial risks, which are still predominantly property coverages, along with some low-limit liability coverages.

The reserve analysis performed by our actuaries provides preliminary central estimates of the unpaid losses and LAE. At each quarterend, the results of the reserve analysis are summarized and discussed with our senior management. The senior management group considers many factors in determining the amount of reserves to record for financial statement purposes. These factors include the extent and timing of any recent catastrophic events, historical pattern and volatility of the actuarial indications, the sensitivity of the actuarial indications to changes in paid and reported loss patterns, the consistency of claims handling processes, the consistency of case reserving practices, changes in our pricing and underwriting, and overall pricing and underwriting trends in the insurance market.

In arriving at our best estimate of the unpaid losses and LAE, and based on management discussion with our actuaries, we would consider reasonably likely changes in the key assumptions, such as the underlying loss development pattern or the expected loss ratio, to have an impact on our best estimate by +/- 10%. At December 31, 2012, this equates to approximately +/- \$2.4 million, or 2% of insurance segment equity, and 2.2% of calendar year 2012 insurance losses.

The following table presents our gross loss and LAE reserve amounts for each of NLIC and ASIC by line of business (in thousands).

December 31, 2012	Homeowners	Special Property	Commercial Multiple Peril	Other Liability	All Lines
ASIC NLIC Consolidated	\$ 2,1: 18,8: \$ 20,9	9,310	\$ 1,449 \$ 1,449	\$ 810 1,073 \$ 1,883	\$ 3,355 30,657 \$ 34,012
December 31, 2011	Homeowners	Special Property	Commercial Multiple Peril	Other Liability	All Lines
ASIC NLIC Consolidated	\$ 2,2 26,2 \$ 28,49	11,913	\$ 5 1,832 \$ 1,837	\$ 1,316 1,022	\$ 3,793 41,042

### **Deposits**

The Company's major source of funds and liquidity is its deposit base. Deposits provide funding for its investment in loans and securities. Interest paid for deposits must be managed carefully to control the level of interest expense and overall net interest margin. The composition of the deposit base (time deposits versus interest-bearing demand deposits and savings) is constantly changing due to the banking segment's needs and market conditions. Overall, average deposits totaled \$4.6 billion for the month ended December 31, 2012. The table below presents the average balance of deposits and the average rate paid on those deposits (dollars in thousands).

	 Average Balance	Average Rate Paid
Noninterest-bearing demand deposits	\$ 214,586	0.00%
Interest-bearing demand deposits	2,806,690	0.01%
Savings deposits	177,803	0.03%
Certificates of deposit	1,355,435	0.04%
	\$ 4,554,514	0.02%

The maturity of interest-bearing time deposits of \$100,000 or more at December 31, 2012 is set forth in the table below (in thousands).

Months to maturity:	
3 months or less	\$ 154,064
3 months to 6 months	316,401
6 months to 12 months	230,550
Over 12 months	280,236
	\$ 981,251

At December 31, 2012, there were \$701.0 million in interest-bearing time deposits scheduled to mature within one year.

### **Borrowings**

Our borrowings at December 31, 2012 are shown in the table below (in thousands):

a Ga	Balance	Average Rate Paid
\$	728,250	0.33%
*	141,539	5.89%
1	67,012	3.53%
\$	936,801	1.40%
	\$	Balance         \$ 728,250         141,539         67,012

Short-term borrowings consist of federal funds purchased, securities sold under agreements to repurchase, borrowings at the FHLB and short-term bank loans. Notes payable is comprised of borrowings under term notes and a revolving line of credit with JPMorgan Chase and nonrecourse notes owed by First Southwest. At December 31, 2012, PrimeLending had a revolving line of credit with JPMorgan Chase which had availability of \$1.0 million and had not been drawn against.

### Liquidity and Capital Resources

Hilltop is a holding company whose assets primarily consist of the stock of its subsidiaries and invested assets with a combined value of \$7.3 billion at December 31, 2012. Hilltop's primary investment objectives, as a holding company, are to preserve capital and have available cash resources to utilize in making acquisitions, and, if necessary or appropriate, from additional equity or debt financing sources. Liquidity refers to the measure of our ability to meet our customers' short-term and long-term deposit withdrawals and anticipated and unanticipated increases in loan demand without penalizing earnings. Interest rate sensitivity involves the relationships between rate-sensitive assets and liabilities and is an indication of the probable effects of interest rate fluctuations on our net interest income. We discuss our management of interest rate and other risks in Item 7A, "Quantitative and Qualitative Disclosures about Market Risk," herein.

Our asset and liability group is responsible for continuously monitoring our liquidity position to ensure that assets and liabilities are managed in a manner that will meet our short-term and long-term cash requirements. Funds invested in short-term marketable instruments, the continuous maturing of other interest-earning assets, cash flows from self-liquidating investments such as mortgage-backed securities and collateralized mortgage obligations, the possible sale of available for sale securities, and the ability to securitize certain types of loans provide sources of liquidity from an asset perspective. The liability base provides sources of liquidity through deposits and the maturity structure of short-term borrowed funds. For short-term liquidity needs, we utilize federal fund lines of credit with correspondent banks, securities sold under agreements to repurchase, borrowings from the Federal Reserve and borrowings under lines of credit with other financial institutions. For intermediate liquidity needs, we utilize advances from the FHLB. To supply liquidity over the longer term, we have access to brokered certificates of deposit, term loans at the FHLB and borrowings under lines of credit with other financial institutions.

At December 31, 2012, \$114.1 million of our Series B Preferred Stock was outstanding under the SBLF. The Series B Preferred Stock has an aggregate liquidation preference of \$114.1 million and qualifies as Tier 1 Capital for regulatory purposes.

The terms of the Series B Preferred Stock provide for the payment of non-cumulative dividends on a quarterly basis. The dividend rate, as a percentage of the liquidation amount, fluctuates while the Series B Preferred Stock is outstanding based upon changes in the level of "qualified small business lending" ("QSBL") by the Bank from its historical average level of QSBL at each of the four quarter ends leading up to June 30, 2010 (the "Baseline"). Until March 2016, the dividend rate will generally decrease if we increase our level of QSBL from the Baseline and increase if we decrease our level of QSBL from the Baseline, subject to certain limitations described in the Certificate of Designations.

The dividend rate on the Series B Preferred stock was 2.730% at December 31, 2012. The dividend rate for the period from January 1, 2013 to March 31, 2013 is 2.468%.

We are subject to various regulatory capital requirements administered by the federal banking agencies. Failure to meet minimum capital requirements may prompt certain actions by regulators that, if undertaken, could have a direct material adverse effect on our financial condition and results of operations. Under capital adequacy guidelines and the regulatory framework for prompt corrective action, we must meet specific capital guidelines that involve quantitative measures of our assets, liabilities, and certain off-balance sheet items as calculated under regulatory accounting practices. Our capital amounts and classification are also subject to qualitative judgments by the regulators about components, risk weightings and other factors.

At December 31, 2012, Hilltop exceeded all regulatory capital requirements with a total capital to risk weighted assets ratio of 17.81%, Tier 1 capital to risk weighted assets ratio of 17.72% and a Tier 1 capital to average assets, or leverage, ratio of 13.08%. The Tier 1 Capital (to average assets) ratio was calculated using the average assets for the month of December 2012. At December 31, 2012, the Bank was also considered to be "well-capitalized." We discuss regulatory capital requirements in more detail in Note 19 to our consolidated financial statements.

Cash and cash equivalents (consisting of cash and due from banks and federal funds sold), totaled \$725.2 million at December 31, 2012, an increase of \$146.7 million from \$578.5 million at December 31, 2011. Deposit flows, calls of investment securities and borrowed funds, and prepayments of loans and mortgage-backed securities are strongly influenced by interest rates, general and local economic conditions and competition in the marketplace. These factors reduce the predictability of the timing of these sources of funds.

Cash provided by operations during 2012 was \$113.9 million, an increase in cash flow of \$117.2 million compared with 2011. Cash provided by operations increased primarily due to the PlainsCapital acquisition on November 30, 2012 and inclusion of operating activities of the banking, mortgage origination and financial advisory segments for the month ended December 31, 2012.

We use cash primarily to originate loans and purchase securities for our investment portfolio. During 2012, the amount of cash used by lending activities decreased by \$60.7 million compared with 2011. Our investment securities portfolio was \$1.1 billion at December 31, 2012. Cash used in our investment activities included net purchases of securities for our investment portfolio during 2012, which were \$147.4 million compared to net purchases of \$10.4 million during 2011. We sold approximately \$4.9 million and \$5.5 million of available for sale securities during the years ended December 31, 2012 and 2011, respectively.

Cash provided by financing activities during 2012 was \$19.9 million, an increase in cash provided of \$26.8 million compared with 2011. The increase in cash provided was due primarily to the PlainsCapital acquisition on November 30, 2012 and the inclusion of financing activities of the banking segment for the month ended December 31, 2012

We had deposits of \$4.7 billion at December 31, 2012, all of which resulted from the PlainsCapital acquisition. Deposit flows are affected by the level of market interest rates, the interest rates and products offered by competitors, the volatility of equity markets and other factors. At December 31, 2012, money market deposits, including brokered deposits, were \$2.6 billion; time deposits, including brokered deposits, were \$1.4 billion and noninterest bearing demand deposits were \$323.4 million.

Our 15 largest depositors, excluding our indirect wholly owned subsidiary, First Southwest and PrimeLending, accounted for approximately 19.23% of our total deposits, and our five largest depositors, excluding First Southwest, accounted for approximately 11.19% of our total deposits at December 31, 2012. The loss of one or more of our largest customers, or a significant decline in the deposit balances due to ordinary course fluctuations related to these customers' businesses, could adversely affect our liquidity and might require us to raise deposit rates to attract new deposits, purchase federal funds or borrow funds on a short-term basis to replace such deposits. We have not experienced any liquidity issues to date with respect to brokered deposits or our other large balance deposits, and we believe alternative sources of funding are available to more than compensate for the loss of one or more of these customers.

PrimeLending funds the mortgage loans it originates through a warehouse line of credit of up to \$1.6 billion maintained with the Bank. At December 31, 2012, PrimeLending had outstanding borrowings of \$1.3 billion against the warehouse line of credit. PrimeLending sells substantially all mortgage loans it originates to various investors in the secondary market with servicing released, although it may retain servicing in limited circumstances. As these mortgage loans are sold in the secondary market, PrimeLending pays down its warehouse line of credit with the Bank. In addition, PrimeLending has an available line of credit with an unrelated commercial bank of up to \$1.0 million. At December 31, 2012, PrimeLending had no borrowings under this line of credit.

FSC relies on its equity capital, short-term bank borrowings, interest-bearing and non-interest-bearing client credit balances, correspondent deposits, securities lending arrangements, repurchase agreement financings and other payables to finance its assets and operations. FSC has credit arrangements with three unaffiliated banks of up to \$215.0 million, which are used to finance securities owned, securities held for correspondent accounts and receivables in customer margin accounts. These credit arrangements are provided on an "as offered" basis and are not committed lines of credit. At December 31, 2012, FSC had borrowed \$122.9 million under these credit arrangements.

Our insurance operating subsidiary has primary investment objectives to preserve capital and manage for a total rate of return. Our strategy is to purchase securities in sectors that represent the most attractive relative value. Bonds, cash, and short-term investments constituted \$190.8 million, or 93.8%, of NLASCO's \$203.4 million in investments at December 31, 2012. NLASCO had \$12.6 million, or 6.2% of its investments, in equity investments at December 31, 2012. We currently do not have any significant concentration in both direct and indirect guarantor exposure. NLASCO has no investments in subprime mortgages. NLASCO has custodial agreements with Wells Fargo, and an investment management agreement with DTF Holdings, LLC.

### Contractual Obligations

The following table presents information regarding our contractual obligations at December 31, 2012 (in thousands). Payments related to leases are based on actual payments specified in the underlying contracts. Our reserve for losses and loss adjustment expenses does not have contractual maturity dates. However, based on historical payment patterns, the amounts presented are management's estimate of the expected timing of these payments. The timing of payments is subject to significant uncertainty. NLASCO maintains a portfolio of investments with varying maturities to provide adequate cash flows for such payments.

		Pa	yment	s Due by Peri	od			
 1 year or Less	Yea	r but Less	Mor	re but Less				Total
\$ 19,694 730,632 11,696 1,063 19,308	\$	11,292 	\$	2,857 ————————————————————————————————————	\$	169 355,814 10,680 34,608 401 271	\$	34,012 730,632 414,483 16,145 102,934 1,298,206
\$	\$ 19,694 730,632 11,696 1,063	1 year or Less Yea tha  \$ 19,694 \$ 730,632   11,696   1,063   19,308	Nore than 1   Year but Less than 3   Years	1 year or Less   More than 1   Year but Less than 3 Years   S   19,694   S   11,292   S	1 year or Less   More than 1   Year but Less than 3 Years   More but Less than 5 Years	1 year or Less     Year but Less than 3 Years     More but Less than 5 Years       \$ 19,694     \$ 11,292     \$ 2,857     \$ 730,632       11,696     32,613     14,360       1,063     2,170     2,232       19,308     29,602     19,416	1 year or Less         More than 1 Year but Less than 3 Years         3 Years or More but Less than 5 Years         5 Years or More           \$ 19,694         \$ 11,292         \$ 2,857         \$ 169           730,632         —         —           11,696         32,613         14,360         355,814           1,063         2,170         2,232         10,680           19,308         29,602         19,416         34,608	Nore than 1   Year but Less than 3 Years   Year but Less than 5 Years

### Impact of Inflation and Changing Prices

The Company's consolidated financial statements included herein have been prepared in accordance with GAAP, which presently requires the Company to measure financial position and operating results primarily in terms of historic dollars. Changes in the relative value of money due to inflation or recession are generally not considered. The primary effect of inflation on the operations of the Company is reflected in increased operating costs. In management's opinion, changes in interest rates affect the financial condition of a financial institution to a far greater degree than changes in the inflation rate. While interest rates are greatly influenced by changes in the inflation rate, they do not necessarily change at the same rate or in the same magnitude as the inflation rate. Interest rates are highly sensitive to many factors that are beyond the control of the Company, including changes in the expected rate of inflation, the influence of general and local economic conditions and the monetary and fiscal policies of the U.S. government, its agencies and various other governmental regulatory authorities.

## Off-Balance Sheet Arrangements; Commitments; Guarantees

In the normal course of business, we enter into various transactions, which, in accordance with accounting principles generally accepted in the United States, are not included in our consolidated balance sheets. We enter into these transactions to meet the financing needs of our customers. These transactions include commitments to extend credit and standby letters of credit, which involve, to varying degrees, elements of credit risk and interest rate risk in excess of the amounts recognized in our consolidated balance sheets.

We enter into contractual loan commitments to extend credit, normally with fixed expiration dates or termination clauses, at specified rates and for specific purposes. Substantially all of our commitments to extend credit are contingent upon customers maintaining specific credit standards until the time of loan funding. We minimize our exposure to loss under these commitments by subjecting them to credit approval and monitoring procedures. We assess the credit risk associated with certain commitments to extend credit and have recorded a liability related to such credit risk in our consolidated financial statements.

## Washington DC 401

Standby letters of credit are written conditional commitments issued by us to guarantee the performance of a customer to a third party. In the event the customer does not perform in accordance with the terms of the agreement with the third party, we would be required to fund the commitment. The maximum potential amount of future payments we could be required to make is represented by the contractual amount of the commitment. If the commitment is funded, we would be entitled to seek recovery from the customer. Our policies generally require that standby letter of credit arrangements contain security and debt covenants similar to those contained in loan agreements.

In the normal course of business, FSC executes, settles and finances various securities transactions that may expose FSC to off-balance sheet risk in the event that a customer or counterparty does not fulfill its contractual obligations. Examples of such transactions include the sale of securities not yet purchased by customers or for the account of FSC, clearing agreements between FSC and various clearinghouses and broker-dealers, secured financing arrangements that involve pledged securities, and when-issued underwriting and purchase commitments.

### Critical Accounting Policies and Estimates

We have prepared our consolidated financial statements in accordance with accounting principles generally accepted in the United States of America, or GAAP, which requires us to make certain estimates and assumptions that affect amounts reported in the consolidated financial statements. As more information is becomes known, these estimates and assumptions could change, thus having an impact on the amounts reported in the future. We have provided a summary of our significant accounting policies in Note 1 to the accompanying consolidated financial statements. The followings are considered to be our critical accounting estimates.

Our accounting policies are integral to understanding the results reported. Our accounting policies are described in detail in Note 1 to our consolidated financial statements, which are included in this Annual Report. You are encouraged to read in its entirety Note 1 to our consolidated financial statements for additional insight into management's approach and methodology in estimating the allowance for loan losses. We believe that the following are our significant accounting policies, the allowance for loan losses and our reserve for losses and loss adjustment expenses involve a higher degree of judgment and complexity.

### Allowance for Loan Losses

The allowance for loan losses is a valuation allowance for probable losses inherent in the loan portfolio. Loans are charged to the allowance when the loss is confirmed or when a determination is made that a probable loss has occurred on a specific loan. Recoveries are credited to the allowance at the time of recovery. Throughout the year, management estimates the probable level of losses to determine whether the allowance for credit losses is appropriate to absorb losses in the existing portfolio. Based on these estimates, an amount is charged to the provision for loan losses and credited to the allowance for loan losses in order to adjust the allowance to a level determined to be appropriate to absorb losses. Management's judgment regarding the appropriateness of the allowance for loan losses involves the consideration of current economic conditions and their estimated effects on specific borrowers; an evaluation of the existing relationships among loans, potential loan losses and the present level of the allowance; results of examinations of the loan portfolio by regulatory agencies; and management's internal review of the loan portfolio. In determining the ability to collect certain loans, management also considers the fair value of any underlying collateral. The amount ultimately realized may differ from the carrying value of these assets because of economic, operating or other conditions beyond our control. For additional discussion of allowance for loan losses and provisions for loan losses, see the section entitled "Allowance for Loan Losses" earlier in this Item 7.

### Reserve for Losses and Loss Adjustment Expenses

The reserve for losses and loss adjustment expenses represent our best estimate of our ultimate liability for losses and loss adjustment expenses relating to events that occurred prior to the end of any given accounting period but have not been paid. Months and potentially years may elapse between the occurrence of a loss covered by one of our insurance policies, the reporting of the loss and the payment of the claim. We record a liability for estimates of losses that will be paid for claims that have been reported, which is referred to as case reserves. As claims are not always reported when they occur, we estimate liabilities for claims that have occurred but have not been reported ("IBNR").

Each of our insurance company subsidiaries establishes a reserve for all of its unpaid losses, including case reserves and IBNR reserves, and estimates for the cost to settle the claims. We estimate our IBNR reserves by estimating our ultimate liability for loss and loss adjustment expense reserves first, and then reducing that amount by the amount of cumulative paid claims and by the amount of our case reserves. The reserve analysis performed by our actuaries provides preliminary central estimates of the unpaid losses and LAE. At each quarter-end, the results of the reserve analysis are summarized and discussed with our senior management. The senior management group considers many factors in determining the amount of reserves to record for financial statement purposes. These factors include the extent and timing of any recent catastrophic events, historical pattern and volatility of the actuarial indications, the

不被使用的第三人称单数

sensitivity of the actuarial indications to changes in paid and reported loss patterns, the consistency of claims handling processes, the consistency of case reserving practices, changes in our pricing and underwriting, and overall pricing and underwriting trends in the insurance market. As experience develops or new information becomes known, we increase or decrease the level of our reserves in the period in which changes to the estimates are determined. Accordingly, the actual losses and loss adjustment expenses may differ materially from the estimates we have recorded. See "Loss and Loss Adjustment Expense Reserves" earlier in this Item 7 for additional discussion.

## Goodwill and Identifiable Intangible Assets

Goodwill and other identifiable intangible assets were initially recorded at their estimated fair values at the date of acquisition. Goodwill and other intangible assets having an indefinite useful life are not amortized for financial statement purposes. In the event that facts and circumstances indicate that the goodwill and other identifiable intangible assets may be impaired, an interim impairment test would be required. Intangible assets with finite lives have been fully amortized over their useful lives. We perform required annual impairment tests of our goodwill and other intangible assets as of December 31st for our insurance reporting unit, while the acquired banking, mortgage origination and financial advisory reporting units will be tested for impairment annually as of October 1st.

The goodwill impairment test is a two-step process that requires us to make judgments in determining what assumptions to use in the calculation. The first step of the process consists of estimating the fair value of each reporting unit based on valuation techniques, including a discounted cash flow model using revenue and profit forecasts and recent industry transaction and trading multiples of our peers, and comparing those estimated fair values with the carrying values of the assets and liabilities of the reporting unit, which includes the allocated goodwill. If the estimated fair value is less than the carrying value, a second step is performed to compute the amount of the impairment, if any, by determining an "implied fair value" of goodwill. The determination of the "implied fair value" of goodwill of a reporting unit requires us to allocate the estimated fair value of the reporting unit to the assets and liabilities of the reporting unit. Any unallocated fair value represents the "implied fair value" of goodwill, which is compared to its corresponding carrying value.

Our evaluation includes multiple assumptions, including estimated discounted cash flows and other estimates that may change over time. If future discounted cash flows become less than those projected by us, future impairment charges may become necessary that could have a materially adverse impact on our results of operations and financial condition in the period in which the write-off occurs.

### Loan Indemnification Liability

The mortgage origination segment may be responsible for errors or omissions relating to its representations and warranties that the loans sold meet certain requirements, including representations as to underwriting standards and the validity of certain borrower representations in connection with the loan. If determined to be at fault, the mortgage origination segment either repurchases the loans from the investors or reimburses the investors' losses (a "make-whole" payment). The mortgage origination segment has established an indemnification liability for such probable losses based upon, among other things, the level of current unresolved repurchase requests, the volume of estimated probable future repurchase requests, our ability to cure the defects identified in the repurchase requests, and the severity of the estimated loss upon repurchase. Although we consider this reserve to be appropriate, there can be no assurance that the reserve will prove to be appropriate overtime to cover ultimate losses, due to unanticipated adverse changes in the economy and historical loss patterns, discrete events adversely affecting specific borrowers or industries, and/or actions taken by institutions or investors. The impact of such matters will be considered in the reserving process when known.

### Acquisition Accounting

We account for business combinations using the acquisition method, which requires an allocation of the purchase price of an acquired entity to the assets acquired, including identifiable intangibles, and liabilities assumed based on their estimated fair values at the date of acquisition. Management applies various valuation methodologies to these acquired assets and assumed liabilities which often involve a significant degree of judgment, particularly when liquid markets do not exist for the particular item being valued. Examples of such items include loans, deposits, identifiable intangible assets and certain other assets and liabilities acquired or assumed in business combinations. Management uses significant estimates and assumptions to value such items, including, among others, projected cash flows, prepayment and default assumptions, discount rates, and realizable collateral values. The purchase date valuations, which are considered preliminary and are subject to change for up to one year after the acquisition date, determine the amount of goodwill recognized in connection with the business combination. While we are in the process of finalizing our purchase price allocation, significant changes are not anticipated. Certain assumptions and estimates must be updated regularly in connection with the ongoing accounting for purchased loans. Valuation assumptions and estimates may also have to be revisited in connection with periodic assessments of possible value impairment, including impairment of goodwill, intangible assets and certain other long-lived assets. The use of different assumptions could produce significantly different valuation results, which could have material positive or negative effects on the Company's results of operations.

## Item 7A. Quantitative and Qualitative Disclosures About Market Risk.

Some of the information below contains forward-looking statements. The primary objective of the following information is to provide forward-looking quantitative and qualitative information about our potential exposure to market risks. The disclosure is not meant to be a precise indicator of expected future losses, but rather an indicator of reasonably possible losses, and therefore our actual results may differ from any of the following projections. This forward-looking information provides an indicator of how we view and manage our ongoing market risk exposures.

We are engaged primarily in the business of investing funds obtained from deposits and borrowings in interest-earning loans and investments, and our primary component of market risk is interest rate risk volatility. Consequently, our earnings depend to a significant extent on our net interest income, which is the difference between interest income on loans and investments and our interest expense on deposits and borrowing. To the extent that our interest-bearing liabilities do not reprice or mature at the same time as our interest-bearing assets, we are subject to interest rate risk and corresponding fluctuations in net interest income.

Interest rate risk is the potential of economic losses due to future interest rate changes. These economic losses can be reflected as a loss of future net interest income and/or a loss of current fair market values. The magnitude of the change in earnings and market value of equity resulting from interest rate changes is impacted by the time remaining to maturity on fixed-rate obligations, the contractual ability to adjust rates prior to maturity, competition, the general level of interest rates and customer actions. Our objective is to measure the effect of interest rate changes on net interest income and to adjust the balance sheet to minimize the inherent risk while at the same time maximizing income.

There are several common sources of interest rate risk that must be effectively managed if there is to be minimal impact on our earnings and capital. Repricing risk arises largely from timing differences in the pricing of assets and liabilities. Reinvestment risk refers to the reinvestment of cash flows from interest payments and maturing assets at lower or higher rates. Basis risk exists when different yield curves or pricing indices do not change at precisely the same time or in the same magnitude such that assets and liabilities with the same maturity are not all affected equally. Yield curve risk refers to unequal movements in interest rates across a full range of maturities.

We have employed asset/liability management policies that attempt to manage our interest-earning assets and interest-bearing liabilities, thereby attempting to control the volatility of net interest income, without having to incur unacceptable levels of credit or investment risk. We manage our exposure to interest rates by structuring our balance sheet in the ordinary course of business. In addition, the asset/liability management policies permit the use of various derivative instruments to manage interest rate risk or hedge specified assets and liabilities.

An interest rate sensitive asset or liability is one that, within a defined time period, either matures or experiences an interest rate change in line with general market interest rates. The management of interest rate risk is performed by analyzing the maturity and repricing relationships between interest-earning assets and interest-bearing liabilities at specific points in time ("GAP") and by analyzing the effects of interest rate changes on net interest income over specific periods of time by projecting the performance of the mix of assets and liabilities in varied interest rate environments. Interest rate sensitivity reflects the potential effect on net interest income resulting from a movement in interest rates. A company is considered to be asset sensitive, or have a positive GAP, when the amount of its interest-earning assets maturing or repricing within a given period exceeds the amount of its interest-bearing liabilities also maturing or repricing within that time period. Conversely, a company is considered to be liability sensitive, or have a negative GAP, when the amount of its interest-bearing liabilities maturing or repricing within a given period exceeds the amount of its interest-earning assets also maturing or repricing within that time period. During a period of rising interest rates, a negative GAP would tend to affect net interest income adversely, while a positive GAP would tend to result in an increase in net interest income, while a positive GAP would tend to affect net interest income adversely. However, it is our intent to achieve a proper balance so that incorrect rate forecasts should not have a significant impact on earnings.

Interest rate sensitivity analysis presents the amount of assets and liabilities that are estimated to reprice through specified periods. The interest rate sensitivity analysis in the table below reflects changes in banking segment earnings and costs resulting from changes in assets and liabilities on December 31, 2012 that will either be repriced in accordance with market rates, mature or are estimated to mature early within the periods indicated. This is a one-day position that is continually changing and is not necessarily indicative of our position at any other time.

As illustrated in the table below, the banking segment is asset sensitive overall. Loans that adjust daily or monthly to the Wall Street Journal Prime rate comprise a large percentage of interest sensitive assets and are the primary cause of the banking segment's asset sensitivity. To help neutralize interest rate sensitivity, the banking segment has kept the terms of most of its borrowings under one year (dollars in thousands).

	December 31, 2012											
	3	Months or Less	> 3	Months to 1 Year	>	1 Year to 3 Years	>	3 Years to 5 Years		> 5 Years		Total
Interest sensitive assets:									_			
Loans	\$	2,870,366	\$	407,975	\$	397,517	\$	155,692	\$	310,359	\$	4,141,909
Securities		10,579		34,871		44,626		13,995		684,184		788,255
Federal funds sold and securities purchased under												4 401
agreements to resell		4,421		_		_						4,421
Other interest sensitive assets		322,016									_	322,016
Total interest sensitive assets		3,207,382		442,846		442,143		169,687		994,543		5,256,601
T. 4 4												
Interest sensitive liabilities:	\$	1,700,656	\$		\$	_	\$		\$		\$	1,700,656
Interest bearing checking	Ф	180,367	Φ	_	Ψ		Ψ		Ψ		•	180,367
Savings		566,130		629,567		136,675		18,504		43,680		1,394,556
Time deposits		300,130		029,307		130,073		10,501		15,000		1,00 1,000
Notes payable & other		605,581		705		2,008		1,077		7,650		617,021
borrowings		003,381		703		2,000		1,077	_	7,000	_	<u> </u>
Total interest sensitive		2 052 724		630,272		138,683		19,581		51,330		3,892,600
liabilities	_	3,052,734		030,272		130,003		17,501		31,330	_	2,072,000
Interest sensitivity gap	\$	154,648	\$	(187,426)	\$	303,460	\$	150,106	<u>\$</u>	943,213	\$	1,364,001
7.5.1						***						
Cumulative interest												
sensitivity gap	<u>\$</u>	154,648	\$	(32,778)	\$	270,682	<u>\$</u>	420,788	\$	1,364,001		
Percentage of cumulative												
gap to total interest										25.050	,	
sensitive assets		2.949	6	-0.62%	6	5.15%	⁄o	8.00%	0	25.95%	0	

The positive GAP in the interest rate sensitivity analysis indicates that banking segment net interest income would generally rise if rates increase. Because of inherent limitations in interest rate sensitivity analysis, the banking segment uses multiple interest rate risk measurement techniques. Simulation analysis is used to subject the current repricing conditions to rising and falling interest rates in increments and decrements of 1%, 2% and 3% to determine the effect on net interest income changes for the next 12 months. The banking segment also measures the effects of changes in interest rates on market value of equity by discounting projected cash flows of deposits and loans. Market value changes in the investment portfolio are estimated by discounting future cash flows and using duration analysis. Investment security prepayments are estimated using current market information. We believe the simulation analysis presents a more accurate picture than the GAP analysis. Simulation analysis recognizes that deposit products may not react to changes in interest rates as quickly or with the same magnitude as earning assets contractually tied to a market rate index. The sensitivity to changes in market rates varies across deposit products. Also, unlike GAP analysis, simulation analysis takes into account the effect of embedded options in the securities and loan portfolios as well as any off-balance-sheet derivatives.

The table below shows the estimated impact of increases of 1%, 2% and 3% and a decrease of 0.5% in interest rates on net interest income and on market value of portfolio equity for the banking segment at December 31, 2012 (dollars in thousands).

December 31, 2012						
Change in Interest Rates		Changes Net Interest l		Changes i Market Value o		
(basis points)		Amount	Percent		Amount	Percent
+300	<u> </u>	(11,305)	-5.18%	\$	60,424	7.50%
+200	\$	(10,859)	-4.97%	\$	47,418	5.88%
+100	\$	(8,713)	-3.99%	\$	34,474	4.28%
-50	\$	1,516	0.69%	\$	(45,321)	-5.62%

The projected changes in net interest income and market value of equity to changes in interest rates at December 31, 2012 were in compliance with established internal policy guidelines. These projected changes are based on numerous assumptions of growth and changes in the mix of assets or liabilities.

The historically low level of interest rates, combined with the existence of rate floors that are in effect for a significant portion of the loan portfolio, are projected to cause yields on our earning assets to rise more slowly than increases in market interest rates. As a result, in a rising interest rate environment, our interest rate margins are projected to compress until the rise in market interest rates is sufficient to allow our loan portfolio to reprice above applicable rate floors.

At December 31, 2012, total debt outstanding on our consolidated balance sheet was \$141.5 million, and was comprised of approximately \$83.9 million of indebtedness subject to fixed interest rates and approximately \$57.5 million, or 41%, subject to variable interest rates. If LIBOR and the prime rate were to increase by one eighth of one percent (0.125%), the increase in interest expense on the variable rate debt would not have a significant impact on our future consolidated earnings or cash flows.

### Item 8. Financial Statements and Supplementary Data.

Our financial statements required by this item are submitted as a separate section of this Annual Report. See "Financial Statements," commencing on page F-1 hereof.

## Item 9. Changes in and Disagreements With Accountants on Accounting and Financial Disclosure.

None.

### Item 9A. Controls and Procedures.

## Conclusion Regarding the Effectiveness of Disclosure Controls and Procedures

Our management, with the participation of our Chief Executive Officer and principal financial officer, has evaluated the effectiveness of our disclosure controls and procedures (as such term is defined in Rules 13a-15(e) and 15d-15(e) under the Securities Exchange Act) as of the end of the period covered by this Annual Report. Based on such evaluation, our Chief Executive Officer and principal financial officer have concluded that, as of the end of such period, our disclosure controls and procedures were effective in recording, processing, summarizing and reporting, on a timely basis, information required to be disclosed by us in the reports that we file or submit under the Exchange Act and are effective in ensuring that information required to be disclosed by us in the reports that we file or submit under the Exchange Act is accumulated and communicated to our management, including our Chief Executive Officer and principal financial officer, as appropriate to allow timely decisions regarding required disclosure.

## Management's Report on Internal Control Over Financial Reporting

Our management is responsible for establishing and maintaining adequate internal control over financial reporting. Internal control over financial reporting is defined in Rules 13a-15(f) and 15d-15(f) under the Exchange Act, as a process designed by, or under the supervision of, our principal executive and principal financial officers and effected by our board of directors, management and other personnel to provide reasonable assurance regarding the reliability of financial reporting and the preparation of financial statements for external purposes in accordance with generally accepted accounting principles and includes those policies and procedures that:

- pertain to the maintenance of records that in reasonable detail accurately and fairly reflect the transactions and dispositions of our assets;
- provide reasonable assurance that transactions are recorded as necessary to permit preparation of financial statements in accordance with generally accepted accounting principles, and that our receipts and expenditures are being made only in accordance with authorization of our management and directors; and
- provide reasonable assurance regarding prevention or timely detection of unauthorized acquisition, use or disposition of our assets that could have a material effect on the financial statements.

Because of its inherent limitations, internal control over financial reporting may not prevent or detect misstatements. Projections of any evaluation of effectiveness to future periods are subject to the risks that controls may become inadequate because of changes in conditions, or that the degree of compliance with the policies or procedures may deteriorate.

Management assessed the effectiveness of our internal control over financial reporting at December 31, 2012. In making this assessment, management used the criteria set forth by the Committee of Sponsoring Organizations of the Treadway Commission (COSO) in Internal Control-Integrated Framework. We have excluded from our evaluation the internal controls over financial reporting of PlainsCapital Corporation, which was acquired on November 30, 2012. The total assets and total income before income taxes of the excluded business represent \$6.7 billion and \$12.9 million, respectively, of the related consolidated financial statement amounts as of and for the year ended December 31, 2012. Based on our assessment, management concluded that, at December 31, 2012, our internal control over financial reporting is effective.

## Changes in Internal Control Over Financial Reporting

There have not been any changes in our internal control over financial reporting during the year ended December 31, 2012 that have materially affected, or are reasonably likely to materially affect our internal controls over financial reporting.

### Item 9B. Other Information.

None.

#### PART III

## Item 10. Directors, Executive Officers and Corporate Governance.

The information called for by this Item is contained in our definitive Proxy Statement for our 2013 Annual Meeting of Stockholders, and is incorporated herein by reference.

### Item 11. Executive Compensation.

The information called for by this Item is contained in our definitive Proxy Statement for our 2013 Annual Meeting of Stockholders, and is incorporated herein by reference.

# Item 12. Security Ownership of Certain Beneficial Owners and Management and Related Stockholder Matters.

The information called for by this Item is contained in our definitive Proxy Statement for our 2013 Annual Meeting of Stockholders, or in Item 5 of this Annual Report for the year ended December 31, 2012, and is incorporated herein by reference.

## Item 13. Certain Relationships and Related Transactions, and Director Independence.

The information called for by this Item is contained in our definitive Proxy Statement for our 2013 Annual Meeting of Stockholders, and is incorporated herein by reference.

### Item 14. Principal Accounting Fees and Services.

The information called for by this Item is contained in our definitive Proxy Statement for our 2013 Annual Meeting of Stockholders, and is incorporated herein by reference.

## **PART IV**

# Item 15. Exhibits, Financial Statement Schedules.

(a) The following documents are filed herewith as part of this Form 10-K.

1.	Financial Statements.	Page
Hil	ltop Holdings Inc.	
	Report of Independent Registered Public Accounting Firm (PricewaterhouseCoopers LLP) for Hilltop Holdings Inc.	F-2
	Report of Independent Registered Public Accounting Firm (Ernst & Young LLP) for PrimeLending	F-3
	Report of Independent Registered Public Accounting Firm (Ernst & Young LLP) for First Southwest Company	F-4
	Consolidated Balance Sheets	F-5
	Consolidated Statements of Operations	F-6
	Consolidated Statements of Comprehensive Income (Loss)	F-7
	Consolidated Statements of Stockholders' Equity	F-8
	Consolidated Statements of Cash Flows	F-9
	Notes to Consolidated Financial Statements	F-10
2.	Financial Statement Schedules.	\
	The financial statement schedules have been omitted because they are not required, not applicable or the information has been included in our consolidated financial statements.	

3. Exhibits. See the Exhibit Index following the signature page hereto.

### **SIGNATURES**

Pursuant to the requirements of Section 13 or 15(d) of the Securities Exchange Act of 1934, the registrant has duly caused this report to be signed on its behalf by the undersigned, thereunto duly authorized.

### HILLTOP HOLDINGS INC.

Date: March 15, 2013

By: /s/ Jeremy B. Ford

Jeremy B. Ford

President and Chief Executive Officer

(Principal Executive Officer and duly authorized officer)

Pursuant to the requirements of the Securities Exchange Act of 1934, this report has been signed below by the following persons on behalf of the registrant and in the capacities and on the dates indicated.

Signature	Capacity in which Signed	Date
/s/ Jeremy B. Ford Jeremy B. Ford	President, Chief Executive Officer and Director (Principal Executive Officer)	March 15, 2013
/s/ Darren Parmenter Darren Parmenter	Senior Vice President — Finance (Principal Financial and Accounting Officer)	March 15, 2013
/s/ Charlotte Jones Anderson Charlotte Jones Anderson	Director	March 15, 2013
/s/ Rhodes Bobbitt Rhodes Bobbitt	Director	March 15, 2013
/s/ Tracy A. Bolt Tracy A. Bolt	Director and Audit Committee Member	March 15, 2013
/s/ W. Joris Brinkerhoff W. Joris Brinkerhoff	Director	March 15, 2013
/s/ Charles R. Cummings Charles R. Cummings	Director and Chairman of Audit Committee	March 15, 2013
/s/ Hill A. Feinberg Hill A. Feinberg	Director	March 15, 2013
/s/ Gerald J. Ford Gerald J. Ford	Director	March 15, 2013
/s/ J. Markham Green  J. Markham Green	Director and Audit Committee Member	March 15, 2013
/s/ Jess T. Hay Jess T. Hay	Director	March 15, 2013
/s/ William T. Hill, Jr. William T. Hill, Jr.	Director	March 15, 2013
/s/ James R. Huffines James R. Huffines	Director	March 15, 2013

Signature	Capacity in which Signed	Date				
/s/ Lee Lewis Lee Lewis	Director	March 15, 2013				
/s/ Andrew J. Littlefair Andrew J. Littlefair	Director	March 15, 2013				
/s/ W. Robert Nichols, III W. Robert Nichols, III	Director	March 15, 2013				
/s/ C. Clifton Robinson C. Clifton Robinson	Director	March 15, 2013				
/s/ Kenneth D. Russell Kenneth D. Russell	Director	March 15, 2013				
/s/ A. Haag Sherman A. Haag Sherman	Director	March 15, 2013				
/s/ Robert Taylor, Jr. Robert Taylor, Jr.	Director	March 15, 2013				
/s/ Carl B. Webb Carl B. Webb	Director	March 15, 2013				
/s/ Alan B. White Alan B. White	Director	March 15, 2013				

Exhibit Number	Description of Exhibit
2.1	Agreement and Plan of Merger, dated May 8, 2012, by and among Hilltop Holdings Inc., Meadow Corporation and PlainsCapital Corporation (filed as Exhibit 2.1 to the Registrant's Current Report on Form 8-K filed on May 11, 2012 (File No. 001-31987) and incorporated herein by reference).
3.1*	Articles of Amendment and Restatement of Affordable Residential Communities Inc., dated February 16, 2004, as amended or supplemented by: Articles Supplementary, dated February 16, 2004; Corporate Charter Certificate of Notice, dated June 6, 2005; Articles of Amendment, dated January 23, 2007; Articles of Amendment, dated July 31, 2007; Corporate Charter Certificate of Notice, dated September 23, 2008; Articles Supplementary, dated December 15, 2010; Articles Supplementary, dated as of November 29, 2012 relating to Subtitle 8 election; and Articles Supplementary relating to Non-Cumulative Perpetual Preferred Stock, Series B, of Hilltop Holdings Inc
3.2	Second Amended and Restated Bylaws of Hilltop Holdings Inc. (filed as Exhibit 3.2 to the Registrant's Current Report on Form 8-K filed on March 16, 2009 (File No. 001-31987) and incorporated herein by reference).
4.1	Form of Certificate of Common Stock of Hilltop Holdings Inc. (filed as Exhibit 4.1 to the Registrant's Annual Report on Form 10-K for the year ended December 31, 2007 (File No. 001-31987) and incorporated herein by reference).
4.2*	Form of Certificate of Non-Cumulative Perpetual Preferred Stock, Series B, of Hilltop Holdings Inc.
4.3	Corporate Charter Certificate of Notice, dated June 6, 2005 (filed as Exhibit 3.2 to the Registrant's Registration Statement on Form S-3 (File No. 333-125854) and incorporated herein by reference).
4.4.1	Indenture, dated August 9, 2005, by and between Affordable Residential Communities LP and U.S. Bank National Association, as Trustee, regarding the 7½% Senior Exchangeable Notes Due 2025 of Affordable Residential Communities LP (filed as Exhibit 4.7.1 to the Registrant's Annual Report on Form 10-K for the year ended December 31, 2009 (File No. 001-31987) and incorporated herein by reference).
4.4.2	Form of Waiver to the Indenture, dated August 9, 2005, by and between Affordable Residential Communities LP and U.S. Bank National Association, as Trustee, with respect to the 7½% Senior Exchangeable Notes Due 2025 (filed as Exhibit 10.1 to the Registrant's Current Report on Form 8-K filed on July 17, 2007 (File No. 001-31987) and incorporated herein by reference).
4.5.1	Amended and Restated Declaration of Trust, dated as of July 31, 2001, by and among U.S. Bank National Association (successor in interest to State Street Bank and Trust Company of Connecticut, National Association), as Institutional Trustee, PlainsCapital Corporation (successor by merger to Plains Capital Corporation), and Alan B. White, George McCleskey, and Jeff Isom, as Administrators (filed as Exhibit 4.2 to the Registration Statement on Form 10 filed by PlainsCapital Corporation on April 17, 2009 (File No. 000-53629) and incorporated herein by reference).
4.5.2	First Amendment to Amended and Restated Declaration of Trust, dated as of August 7, 2006, by and between PlainsCapital Corporation (successor by merger to Plains Capital Corporation) and U.S. Bank National Association, as Institutional Trustee (filed as Exhibit 4.3 to the Registration Statement on Form 10 filed by PlainsCapital Corporation on April 17, 2009 (File No. 000-53629) and incorporated herein by reference).
4.5.3	Indenture, dated as of July 31, 2001, by and between PlainsCapital Corporation (successor by merger to Plains Capital Corporation) and U.S. Bank National Association (successor in interest to State Street Bank and Trust Company of Connecticut, National Association), as Trustee (filed as Exhibit 4.4 to the Registration Statement on Form 10 filed by PlainsCapital Corporation on April 17, 2009 (File No. 000-53629) and incorporated herein by reference).
4.5.4	First Supplemental Indenture, dated as of August 7, 2006, by and between PlainsCapital Corporation (successor by merger to Plains Capital Corporation) and U.S. Bank National Association, as Trustee (filed as Exhibit 4.5 to the Registration Statement on Form 10 filed by PlainsCapital Corporation on April 17, 2009 (File No. 000-53629) and incorporated herein by reference).

- 4.5.5\* Second Supplemental Indenture, dated as of November 30, 2012, by and among U.S. Bank National Association, as Trustee, PlainsCapital Corporation (f/k/a Meadow Corporation) and PlainsCapital Corporation.
- Amended and Restated Floating Rate Junior Subordinated Deferrable Interest Debenture of Plains Capital Corporation, dated as of August 7, 2006, by PlainsCapital Corporation (successor by merger to Plains Capital Corporation) in favor of U.S. Bank National Association, as Institutional Trustee for PCC Statutory Trust I (filed as Exhibit 4.6 to the Registration Statement on Form 10 filed by PlainsCapital Corporation on April 17, 2009 (File No. 000-53629) and incorporated herein by reference).
- Guarantee Agreement, dated as of July 31, 2001, by and between PlainsCapital Corporation (successor by merger to Plains Capital Corporation) and U.S. Bank National Association (successor in interest to State Street Bank and Trust Company of Connecticut, National Association), as Trustee (filed as Exhibit 4.7 to the Registration Statement on Form 10 filed by PlainsCapital Corporation on April 17, 2009 (File No. 000-53629) and incorporated herein by reference).
- 4.5.8 First Amendment to Guarantee Agreement, dated as of August 7, 2006, by and between PlainsCapital Corporation (successor by merger to Plains Capital Corporation) and U.S. Bank National Association, as Guarantee Trustee (filed as Exhibit 4.8 to the Registration Statement on Form 10 filed by PlainsCapital Corporation on April 17, 2009 (File No. 000-53629) and incorporated herein by reference).
- Amended and Restated Declaration of Trust, dated as of March 26, 2003, by and among U.S. Bank National Association, as Institutional Trustee, PlainsCapital Corporation (successor by merger to Plains Capital Corporation), and Alan B. White, George McCleskey, and Jeff Isom, as Administrators (filed as Exhibit 4.9 to the Registration Statement on Form 10 filed by PlainsCapital Corporation on April 17, 2009 (File No. 000-53629) and incorporated herein by reference).
- Indenture, dated as of March 26, 2003, by and between PlainsCapital Corporation (successor by merger to Plains Capital Corporation) and U.S. Bank National Association, as Trustee (filed as Exhibit 4.10 to the Registration Statement on Form 10 filed by PlainsCapital Corporation on April 17, 2009 (File No. 000-53629) and incorporated herein by reference).
- 4.6.3\* First Supplemental Indenture, dated as of November 30, 2012, by and among U.S. Bank National Association, as Trustee, PlainsCapital Corporation (f/k/a Meadow Corporation) and PlainsCapital Corporation.
- Floating Rate Junior Subordinated Deferrable Interest Debenture of Plains Capital Corporation, dated as of March 26, 2003, by PlainsCapital Corporation (successor by merger to Plains Capital Corporation) in favor of U.S. Bank National Association, as Institutional Trustee for PCC Statutory Trust II (filed as Exhibit 4.11 to the Registration Statement on Form 10 filed by PlainsCapital Corporation on April 17, 2009 (File No. 000-53629) and incorporated herein by reference).
- Guarantee Agreement, dated as of March 26, 2003, by and between PlainsCapital Corporation (successor by merger to Plains Capital Corporation) and U.S. Bank National Association, as Guarantee Trustee (filed as Exhibit 4.12 to the Registration Statement on Form 10 filed by PlainsCapital Corporation on April 17, 2009 (File No. 000-53629) and incorporated herein by reference).
- Amended and Réstated Declaration of Trust, dated as of September 17, 2003, by and among U.S. Bank National Association, as Institutional Trustee, PlainsCapital Corporation (successor by merger to Plains Capital Corporation), and Alan B. White, George McCleskey, and Jeff Isom, as Administrators (filed as Exhibit 4.13 to the Registration Statement on Form 10 filed by PlainsCapital Corporation on April 17, 2009 (File No. 000-53629) and incorporated herein by reference).
- Indenture, dated as of September 17, 2003, by and between PlainsCapital Corporation (successor by merger to Plains Capital Corporation) and U.S. Bank National Association, as Trustee (filed as Exhibit 4.14 to the Registration Statement on Form 10 filed by PlainsCapital Corporation on April 17, 2009 (File No. 000-53629) and incorporated herein by reference).
- 4.7.3\* First Supplemental Indenture, dated as of November 30, 2012, by and among U.S. Bank National Association, as Trustee, PlainsCapital Corporation (f/k/a Meadow Corporation) and PlainsCapital Corporation.

Floating Rate Junior Subordinated Deferrable Interest Debenture of Plains Capital Corporation, dated as of 4.7.4 September 17, 2003, by PlainsCapital Corporation (successor by merger to Plains Capital Corporation) in favor of U.S. Bank National Association, as Institutional Trustee for PCC Statutory Trust III (filed as Exhibit 4.15 to the Registration Statement on Form 10 filed by PlainsCapital Corporation on April 17, 2009 (File No. 000-53629) and incorporated herein by reference). Guarantee Agreement, dated as of September 17, 2003, by and between PlainsCapital Corporation (successor by 4.7.5 merger to Plains Capital Corporation) and U.S. Bank National Association, as Guarantee Trustee (filed as Exhibit 4.16 to the Registration Statement on Form 10 filed by PlainsCapital Corporation on April 17, 2009 (File No. 000-53629) and incorporated herein by reference). Amended and Restated Trust Agreement, dated as of February 22, 2008, by and among PlainsCapital 4.8.1 Corporation (successor by merger to Plains Capital Corporation), Wells Fargo Bank, N.A., as Property Trustee, Wells Fargo Delaware Trust Company, as Delaware Trustee, and Alan B. White, DeWayne Pierce, and Jeff Isom, as Administrative Trustees (filed as Exhibit 4.17 to the Registration Statement on Form 10 filed by PlainsCapital Corporation on April 17, 2009 (File No. 000-53629) and incorporated herein by reference). Junior Subordinated Indenture, dated as of February 22, 2008, by and between PlainsCapital Corporation 4.8.2 (successor by merger to Plains Capital Corporation) and Wells Fargo Bank, N.A., as Trustee (filed as Exhibit 4.18 to the Registration Statement on Form 10 filed by PlainsCapital Corporation on April 17, 2009 (File No. 000-53629) and incorporated herein by reference). First Supplemental Indenture, dated as of November 30, 2012, by and between PlainsCapital Corporation and 4.8.3\* Wells Fargo Bank, National Association, as Trustee. Plains Capital Corporation Floating Rate Junior Subordinated Note due 2038, dated as of February 22, 2008, by 4.8.4 PlainsCapital Corporation (successor by merger to Plains Capital Corporation) in favor of Wells Fargo Bank, N.A., as Property Trustee of PCC Statutory Trust IV (filed as Exhibit 4.19 to the Registration Statement on Form 10 filed by PlainsCapital Corporation on April 17, 2009 (File No. 000-53629) and incorporated herein by reference). Guarantee Agreement, dated as of February 22, 2008, by and between PlainsCapital Corporation (successor by 4.8.5 merger to Plains Capital Corporation) and Wells Fargo Bank, N.A., as Guarantee Trustee (filed as Exhibit 4.20 to the Registration Statement on Form 10 filed by PlainsCapital Corporation on April 17, 2009 (File No. 000-53629) and incorporated herein by reference). First Amended and Restated Agreement of Limited Partnership of Affordable Residential Communities LP, dated 10.1.1 February 11, 2004 (filed as Exhibit 10.1.1 to the Registrant's Annual Report on Form 10-K for the year ended December 31, 2007 (File No. 001-31987) and incorporated herein by reference). Amendment to the First Amended and Restated Agreement of Limited Partnership of Affordable Residential 10.1.2 Communities LP, dated July 3, 2007 (filed as Exhibit 10.1 to the Registrant's Current Report on Form 8-K filed on July 6, 2007 (File No. 001-31987) and incorporated herein by reference). Affordable Residential Communities Inc. 2003 Equity Incentive Plan (filed as Exhibit 10.5 to the Registrant's 10.2.1† Registration Statement on Form S-11 (File No. 333-109816) and incorporated herein by reference). Form of Restricted Stock Grant Agreement for use under the Affordable Residential Communities Inc. 2003 10.2.2† Equity Incentive Plan (filed as Exhibit 10.2.2 to the Registrant's Annual Report on Form 10-K for the year ended December 31, 2009 (File No. 001-31987) and incorporated herein by reference). Form of Affordable Residential Communities Inc. 2003 Equity Incentive Plan Non-Qualified Stock Option 10.2.3† Agreement (filed as Exhibit 10.2.3 to the Registrant's Annual Report on Form 10-K for the year ended December 31, 2010 (File No. 001-31987) and incorporated herein by reference). Affordable Residential Communities Inc. Management Incentive Plan (filed as Exhibit 10.6 to the Registrant's 10.3† Registration Statement on Form S-11 (File No. 333-109816) and incorporated herein by reference).

- 10.4 Registration Rights Agreement, dated August 9, 2005, among Affordable Residential Communities LP, Affordable Residential Communities Inc. and Merrill Lynch, Pierce, Fenner & Smith Incorporated (filed as Exhibit 10.5 to the Registrant's Annual Report on Form 10-K for the year ended December 31, 2009 (File No. 001-31987) and incorporated herein by reference). 10.5 Common Stock Delivery Agreement, dated August 9, 2005, by and between Affordable Residential Communities LP and Affordable Residential Communities Inc. (filed as Exhibit 10.6 to the Registrant's Annual Report on Form 10-K for the year ended December 31, 2009 (File No. 001-31987) and incorporated herein by reference). 10.6 Registration Rights Agreement, dated January 31, 2007, by and between Affordable Residential Communities Inc. and C. Clifton Robinson. (filed as Exhibit 10.1 to the Registrant's Current Report on Form 8-K filed on February 5, 2007 (File No. 001-31987) and incorporated herein by reference). 10.7 Stock Purchase Agreement, dated October 6, 2006, by and between Affordable Residential Communities Inc. and Flexpoint Fund, L.P. (filed as Exhibit 4.1 to the Registrant's Current Report on Form 8-K filed on February 5. 2007 (File No. 001-31987) and incorporated herein by reference). 10.8 Registration Rights Agreement, dated January 31, 2007, by and between Affordable Residential Communities Inc. and Flexpoint Fund, L.P. (filed as Exhibit 10.2 to the Registrant's Current Report on Form 8-K filed on February 5, 2007 (File No. 001-31987) and incorporated herein by reference). 10.9.1† Management Services Agreement, dated April 28, 2008, but effective as of January 1, 2008, by and between Hilltop Holdings Inc. and Diamond A Administration Company LLC (filed as Exhibit 10.17 to the Registrant's Current Report on Form 8-K filed on April 30, 2008 (File No. 001-31987) and incorporated herein by reference). 10.9.2† First Amendment to Management Services Agreement, dated as of March 15, 2010, by and between Hillton Holdings Inc. and Diamond A Administration Company LLC (filed as Exhibit 10.14.2 to the Registrant's Current Report on Form 8-K filed on March 17, 2010 (File No. 001-31987) and incorporated herein by reference). 10.9.3† Second Amendment to Management Services Agreement, dated as of April 30, 2010, by and between Hilltop Holdings Inc. and Diamond A Administration Company LLC (filed as Exhibit 10.14.3 to the Registrant's Current Report on Form 8-K filed on May 5, 2010 (File No. 001-31987) and incorporated herein by reference). 10.10† Employment Agreement, dated January 31, 2007, by and between NLASCO, Inc. and Greg Vanek (filed as Exhibit 10.15 to the Registrant's Annual Report on Form 10-K for the year ended December 31, 2009 (File No. 001-31987) and incorporated herein by reference). 10.11† Compensation arrangement with Jeremy B. Ford (filed as Exhibit 10.17 to the Registrant's Current Report on Form 8-K/A (Amendment No. 1) filed on May 5, 2010 (File No. 001-31987) and incorporated herein by reference). 10.12.1 Funding Agreement, dated as of March 20, 2011, by and among SWS Group, Inc., Hilltop Holdings Inc., Oak Hill Capital Partners III, L.P. and Oak Hill Capital Management Partners III, L.P. (filed as Exhibit 10.1 to the Registrant's Current Report on Form 8-K filed on March 21, 2011 (File No. 001-31987) and incorporated herein by reference). 10.12.2 Credit Agreement, dated as of July 29, 2011, by and among SWS Group, Inc., Hilltop Holdings Inc., Oak Hill Capital Partners III, L.P. and Oak Hill Capital Management Partners III, L.P. (filed as Exhibit 10.1 to the Current Report on Form 8-K filed by SWS Group, Inc. on August 1, 2011 (File No. 000-19483) and incorporated herein by reference). 10.12.3 Investor Rights Agreement, dated as of July 29, 2011, by and among SWS Group, Inc., Hilltop Holdings Inc., Oak Hill Capital Partners III, L.P. and Oak Hill Capital Management Partners III, L.P. (filed as Exhibit 4.4 to the Current Report on Form 8-K filed by SWS Group, Inc. on August 1, 2011 (File No. 000-19483) and incorporated herein by reference).
- Warrant to purchase up to 8,695,652 shares of SWS Group, Inc. common stock issued to Hilltop Holdings Inc. on July 29, 2011 (filed as Exhibit 4.1 to the Current Report on Form 8-K filed by SWS Group, Inc. on August 1, 2011 (File No. 000-19483) and incorporated herein by reference).


Retention Agreement, dated May 8, 2012, but effective as of November 30, 2012, by and among Alan B. White, 10.13† Hilltop Holdings Inc. and PlainsCapital Corporation (f/k/a Meadow Corporation) (filed as Exhibit 10.1 to the Registrant's Current Report on Form 8-K filed on May 11, 2012 (File No. 001-31987) and incorporated herein by reference). Employment Agreement, dated December 18, 2008, but effective as of December 31, 2008, by and among First 10.14.1† Southwest Holdings, LLC, PlainsCapital Corporation (successor by merger to Plains Capital Corporation) and Hill A. Feinberg (filed as Exhibit 10.6 to the Registration Statement on Form 10 filed by PlainsCapital Corporation on April 17, 2009 (File No. 000-53629) and incorporated herein by reference). First Amendment to Employment Agreement, dated as of March 2, 2009, by and among First Southwest 10.14.2† Holdings, LLC, PlainsCapital Corporation (successor by merger to Plains Capital Corporation) and Hill A. Feinberg (filed as Exhibit 10.7 to the Registration Statement on Form 10 filed by PlainsCapital Corporation on April 17, 2009 (File No. 000-53629) and incorporated herein by reference). Waiver of Executive's 2011 Bonus, dated as of March 7, 2012, by Hill A. Feinberg in favor of First Southwest 10.14.3† Holdings, LLC (filed as Exhibit 10.8 to the Quarterly Report on Form 10-Q for the quarter ended March 31, 2012 filed by PlainsCapital Corporation (File No. 000-53629) and incorporated herein by reference). Second Amendment to Employment Agreement, dated as of September 12, 2012, by and among First Southwest 10.14.4\*† Holdings, LLC, PlainsCapital Corporation (successor by merger to PlainsCapital Corporation) and Hill A. Feinberg. Retention Agreement, dated May 8, 2012, but effective as of November 30, 2012, by and among Jerry L. 10.15† Schaffner, Hilltop Holdings Inc. and PlainsCapital Corporation (f/k/a Meadow Corporation) (filed as Exhibit 10.2 to the Registrant's Current Report on Form 8-K filed on May 11, 2012 (File No. 001-31987) and incorporated herein by reference). Employment Agreement, dated as of January 1, 2009, by and between James R. Huffines and PlainsCapital 10.16.1† Corporation (successor by merger to PlainsCapital Corporation) (filed as Exhibit 10.1 to the Current Report on Form 8-K filed by PlainsCapital Corporation on November 16, 2010 (File No. 000-53629) and incorporated herein by reference). First Amendment to Employment Agreement, dated as of March 2, 2009, by and between James R. Huffines and 10.16.2† PlainsCapital Corporation (successor by merger to PlainsCapital Corporation) (filed as Exhibit 10.2 to the Current Report on Form 8-K filed by PlainsCapital Corporation on November 16, 2010 (File No. 000-53629) and incorporated herein by reference). Second Amendment to Employment Agreement, dated as of November 15, 2010, by and between James R. 10.16.3† Huffines and PlainsCapital Corporation (successor by merger to PlainsCapital Corporation) (filed as Exhibit 10.3 to the Current Report on Form 8-K filed by PlainsCapital Corporation on November 16, 2010 (File No. 000-53629) and incorporated herein by reference). Third Amendment to Employment Agreement, dated as of September 12, 2012, by and between PlainsCapital 10.16.4\*† Corporation (successor by merger to PlainsCapital Corporation) and James R. Huffines. Employment Agreement, dated as of April 1, 2010, by and between Todd Salmans and PlainsCapital Corporation 10.17.1† (successor by merger to PlainsCapital Corporation) (filed as Exhibit 10.21 to the Annual Report on Form 10-K for the year ended December 31, 2010, filed by PlainsCapital Corporation (File No. 000-53629) and incorporated herein by reference). First Amendment to Employment Agreement, dated as of September 11, 2012, by and between PlainsCapital 10.17.2\*† Corporation (successor by merger to PlainsCapital Corporation) and Todd Salmans. Hilltop Holdings Inc. 2012 Equity Incentive Plan, effective September 20, 2012. 10.18\*† Hilltop Holdings Inc. Annual Incentive Plan, effective September 20, 2012. 10.19\*†

10.20	Securities Purchase Agreement, dated as of September 27, 2011, by and between PlainsCapital Corporation (successor by merger to PlainsCapital Corporation) and the Secretary of the Treasury (filed as Exhibit 10.1 to the Current Report on Form 8-K filed by PlainsCapital Corporation on September 28, 2011 (File No. 000-53629) and incorporated herein by reference).
10.21	Repurchase Letter, dated as of September 27, 2011, by and between PlainsCapital Corporation (successor by merger to PlainsCapital Corporation) and the United Stated Department of the Treasury (filed as Exhibit 10.2 to the Current Report on Form 8-K filed by PlainsCapital Corporation on September 28, 2011 (File No. 000-53629) and incorporated herein by reference).
14.1	Hilltop Holdings, Inc. Code of Business Conduct and Ethics (filed as Exhibit 14.1 to the Registrant's Annual Report on Form 10-K for the year ended December 31, 2008 (File No. 001-31987) and incorporated herein by reference).
21.1*	List of subsidiaries of the Registrant.
23.1*	Consent of PricewaterhouseCoopers LLP.
23.2*	Consent of Ernst & Young LLP.
31.1*	Certification of Principal Executive Officer pursuant to Rule 13a-14(a) of the Securities Exchange Act of 1934, as amended.
31.2*	Certification of Principal Financial Officer pursuant to Rule 13a-14(a) of the Securities Exchange Act of 1934, as amended.
32.1*	Certification of Principal Executive Officer and Principal Financial Officer, pursuant to 18 U.S.C. Section 1350, as adopted pursuant to Section 906 of the Sarbanes-Oxley Act of 2002.
101 - **	XBRL

<sup>\*</sup> Filed herewith.

<sup>†</sup> Exhibit is a management contract or compensatory plan.

<sup>\*\*</sup> In accordance with Rule 406T of Regulation S-T, the information in these exhibits is "furnished" and shall not be deemed to be "filed" for purposes of Section 18 of the Securities Exchange Act of 1934, as amended, or otherwise subject to liability under that section, and shall not be incorporated by reference into any registration statement or other document filed under the Securities Act of 1933, as amended, except as expressly set forth by specific reference in such filing.



## **Index to Consolidated Financial Statements**

## Hilltop Holdings Inc.

Report of Independent Registered Public Accounting Firm (PricewaterhouseCoopers LLP) for Hilltop Holdings Inc  Report of Independent Registered Public Accounting Firm (Ernst & Young LLP) for PrimeLending  Report of Independent Registered Public Accounting Firm (Ernst & Young LLP) for First Southwest Company	F-2 F-3 F-4
Audited Consolidated Financial Statements, Years Ended December 31, 2012, 2011, 2010	
Consolidated Balance Sheets	F-5
Consolidated Statements of Operations	F-6
Consolidated Statements of Comprehensive Income (Loss)	F-7
Consolidated Statements of Stockholders' Equity	F-8
Consolidated Statements of Cash Flows	F-9
Notes to Consolidated Financial Statements	F-10

## Report of Independent Registered Public Accounting Firm

To The Board of Directors and Stockholders of Hilltop Holdings Inc.

In our opinion, based on our audits and the reports of other auditors, the consolidated financial statements listed in the index appearing under Item 15(a)(1) present fairly, in all material respects, the financial position of Hilltop Holdings Inc. and its subsidiaries (the "Company") at December 31, 2012 and 2011, and the results of their operations and their cash flows for each of the three years in the period ended December 31, 2012 in conformity with accounting principles generally accepted in the United States of America. Also in our opinion, the Company maintained, in all material respects, effective internal control over financial reporting as of December 31, 2012, based on criteria established in Internal Control - Integrated Framework issued by the Committee of Sponsoring Organizations of the Treadway Commission (COSO). The Company's management is responsible for these financial statements for maintaining effective internal control over financial reporting and for its assessment of the effectiveness of internal control over financial reporting, included in Management's Report on Internal Control over Financial Reporting appearing under Item 9A. Our responsibility is to express opinions on these financial statements and on the Company's internal control over financial reporting based on our integrated audits. We did not audit the financial statements of PrimeLending and First Southwest Company, both wholly owned subsidiaries of the Company, which statements reflect total assets of approximately \$1.5 billion and \$0.5 billion, respectively, of the related consolidated total as of December 31, 2012 and total net income before tax of approximately \$5.7 million and \$1.6 million, respectively, of the related consolidated total for the year ended December 31, 2012. The 2012 financial statements of PrimeLending and First Southwest Company were audited by other auditors whose reports thereon have been furnished to us, and our opinion on the financial statements expressed herein, insofar as it relates to the amounts included for PrimeLending and First Southwest Company, is based solely on the reports of the other auditors. We conducted our audits in accordance with the standards of the Public Company Accounting Oversight Board (United States). Those standards require that we plan and perform the audits to obtain reasonable assurance about whether the financial statements are free of material misstatement and whether effective internal control over financial reporting was maintained in all material respects. Our audits of the financial statements included examining, on a test basis, evidence supporting the amounts and disclosures in the financial statements, assessing the accounting principles used and significant estimates made by management, and evaluating the overall financial statement presentation. Our audit of internal control over financial reporting included obtaining an understanding of internal control over financial reporting, assessing the risk that a material weakness exists, and testing and evaluating the design and operating effectiveness of internal control based on the assessed risk. Our audits also included performing such other procedures as we considered necessary in the circumstances. We believe that our audits and the reports of other auditors provide a reasonable basis for our opinions.

A company's internal control over financial reporting is a process designed to provide reasonable assurance regarding the reliability of financial reporting and the preparation of financial statements for external purposes in accordance with generally accepted accounting principles. A company's internal control over financial reporting includes those policies and procedures that (i) pertain to the maintenance of records that, in reasonable detail, accurately and fairly reflect the transactions and dispositions of the assets of the company; (ii) provide reasonable assurance that transactions are recorded as necessary to permit preparation of financial statements in accordance with generally accepted accounting principles, and that receipts and expenditures of the company are being made only in accordance with authorizations of management and directors of the company; and (iii) provide reasonable assurance regarding prevention or timely detection of unauthorized acquisition, use, or disposition of the company's assets that could have a material effect on the financial statements.

Because of its inherent limitations, internal control over financial reporting may not prevent or detect misstatements. Also, projections of any evaluation of effectiveness to future periods are subject to the risk that controls may become inadequate because of changes in conditions, or that the degree of compliance with the policies or procedures may deteriorate.

As described in Management's Report on Internal Control over Financial Reporting appearing under Item 9A, management has excluded consolidated PlainsCapital Corporation from its assessment of internal control over financial reporting as of December 31, 2012 because it was acquired by the Company in a purchase business combination consummated on November 30, 2012. We have also excluded PlainsCapital Corporation from our audit of internal control over financial reporting. PlainsCapital Corporation is a wholly owned subsidiary whose total assets and total net income before income taxes represent \$6.7 billion and \$12.9 million, respectively, of the related consolidated financial statement amounts as of and for the year ended December 31, 2012.

/s/ PricewaterhouseCoopers LLP

Dallas, Texas March 15, 2013

### Report of Independent Registered Public Accounting Firm

The Board of Directors and Stockholder PrimeLending, a PlainsCapital Company

We have audited the consolidated financial statements of PrimeLending, a PlainsCapital Company (the Company), which comprise the consolidated balance sheet as of December 31, 2012 (Successor), and the related consolidated statement of income, stockholder's equity, and cash flows for the period from December 1, 2012 through December 31, 2012 (Successor) and the period from January 1, 2012 through November 30, 2012 (Predecessor), and the related consolidated notes to the financial statements (not presented separately herein).

## Management's Responsibility for the Financial Statements

Management is responsible for the preparation and fair presentation of these consolidated financial statements in conformity with U.S. generally accepted accounting principles; this includes the design, implementation, and maintenance of internal control relevant to the preparation and fair presentation of consolidated financial statements that are free of material misstatement, whether due to fraud or error.

#### Auditor's Responsibility

Our responsibility is to express an opinion on these consolidated financial statements based on our audit. We conducted our audit in accordance with auditing standards generally accepted in the United States and in accordance with the standards of the Public Company Accounting Oversight Board (United States). Those standards require that we plan and perform the audit to obtain reasonable assurance about whether the consolidated financial statements are free of material misstatement.

An audit involves performing procedures to obtain audit evidence about the amounts and disclosures in the consolidated financial statements. The procedures selected depend on the auditor's judgment, including the assessment of the risks of material misstatement of the consolidated financial statements, whether due to fraud or error. In making those risk assessments, the auditor considers internal control relevant to the entity's preparation and fair presentation of the consolidated financial statements in order to design audit procedures that are appropriate in the circumstances, but not for the purpose of expressing an opinion on the effectiveness of the entity's internal control. Accordingly, we express no such opinion. An audit also includes evaluating the appropriateness of accounting policies used and the reasonableness of significant accounting estimates made by management, as well as evaluating the overall presentation of the consolidated financial statements.

We believe that the audit evidence we have obtained is sufficient and appropriate to provide a basis for our audit opinion.

#### **Opinion**

In our opinion, the consolidated financial statements referred to above present fairly, in all material respects, the financial position of PrimeLending, a PlainsCapital Company at December 31, 2012 (Successor), and the results of its operations and its cash flows for the period from December 1, 2012 through December 31, 2012 (Successor) and the period from January 1, 2012 through November 30, 2012 (Predecessor) in conformity with U.S. generally accepted accounting principles.

/s/ Ernst & Young LLP

Dallas, Texas March 15, 2013

## Report of Independent Registered Public Accounting Firm

Board of Directors First Southwest Company

We have audited the financial statements of First Southwest Company (the Company), which comprise the statement of financial condition as of December 31, 2012 (Successor), and the related statements of income, changes in stockholder's equity, and cash flows for the period from December 1, 2012 through December 31, 2012 (Successor) and the period from January 1, 2012 through November 30, 2012 (Predecessor) that are filed pursuant to Rule 17a-5 under the Securities Exchange Act of 1934, and the related notes to the financial statements (not presented separately herein).

## Management's Responsibility for the Financial Statements

Management is responsible for the preparation and fair presentation of these financial statements in conformity with U.S. generally accepted accounting principles; this includes the design, implementation, and maintenance of internal control relevant to the preparation and fair presentation of financial statements that are free from material misstatement, whether due to fraud or error.

#### Auditor's Responsibility

Our responsibility is to express an opinion on these financial statements based on our audit. We conducted our audit in accordance with auditing standards generally accepted in the United States and in accordance with the standards of the Public Company Accounting Oversight Board (United States). Those standards require that we plan and perform the audit to obtain reasonable assurance about whether the financial statements are free of material misstatement.

An audit involves performing procedures to obtain audit evidence about the amounts and disclosures in the financial statements. The procedures selected depend on the auditor's judgment, including the assessment of the risks of material misstatement of the financial statements, whether due to fraud or error. In making those risk assessments, the auditor considers internal control relevant to the Company's preparation and fair presentation of the financial statements in order to design audit procedures that are appropriate in the circumstances, but not for the purpose of expressing an opinion on the effectiveness of the Company's internal control. Accordingly, we express no such opinion. An audit also includes evaluating the appropriateness of accounting policies used and the reasonableness of significant accounting estimates made by management, as well as evaluating the overall presentation of the financial statements.

We believe that the audit evidence we have obtained is sufficient and appropriate to provide a basis for our audit opinion.

#### **Opinion**

In our opinion, the financial statements referred to above present fairly, in all material respects, the financial position of First Southwest Company as of December 31, 2012 (Successor), and the results of its operations and its cash flows for the period from December 1, 2012 through December 31, 2012 (Successor), and the period from January 1, 2012 through November 30, 2012 (Predecessor) in conformity with U.S. generally accepted accounting principles.

/s/ Ernst & Young LLP

Dallas, Texas February 28, 2013

## HILLTOP HOLDINGS INC. AND SUBSIDIARIES CONSOLIDATED BALANCE SHEETS (in thousands, except share and per share data)

	December 31,			,
Assets		2012		2011
Cash and due from banks Federal funds sold and securities purchased under agreements to resell	\$	720,741	\$	578,520
Securities:		4,421		
Trading, at fair value				
Available for sale, at fair value (amortized cost of \$978,502 and \$202,688,		90,113		
respectively)				
respectively)		990,953		224,200
		1,081,066		224,200
Loans held for sale				
Loans net of upgarned income		1,399,944		
Loans, net of unearned income		3,152,396		
Allowance for loan losses		(3,409)		
Loans, net		3,148,987		
Broker dealer and alcoming annuity time and it				
Broker-dealer and clearing organization receivables		145,564		
Insurance premiums receivable		24,615		24,390
Deferred policy acquisition costs		19,812		19,182
Reinsurance receivable, net of uncollectible amounts		18,567		25,861
Premises and equipment, net		111,381		2,128
Other assets		280,259		18,082
Goodwill		253,770		23,988
Other intangible assets, net		77,738		9,074
Total assets	\$	7,286,865	\$	925,425
			<del></del>	
Liabilities and Stockholders' Equity				
Deposits:				
Noninterest-bearing	\$	323,367	\$	
Interest-bearing	Φ	4,377,094	J	
Total deposits				
1		4,700,461		
Broker-dealer and clearing organization payables		197.000		
Reserve for losses and loss adjustment expenses		187,990		44.025
Unearned insurance premiums		34,012		44,835
Short-term borrowings		82,598		80,661
Notes payable		728,250		
Junior subordinated debentures		141,539		131,450
Other liabilities		67,012		<del></del>
Total liabilities		198,453		13,096
Total liabilities  Commitments and contingencies		6,140,315		270,042
Stockholders' equity:				
Hilltop Holdings stockholders' equity:				
Preferred ctook 90.01 manufact to 000.000 to 100.000 to				
Preferred stock, \$0.01 par value, 10,000,000 shares authorized; Series B,				
liquidation value per share of \$1,000; 114,068 and 0 shares issued and				
outstanding, respectively		114,068		
Common stock, \$0.01 par value, 100,000,000 shares authorized; 83,487,340 and				
56,500,828 shares issued and outstanding, respectively		835		565
Additional paid-in capital		1,304,707		918,192
Accumulated other comprehensive income		8,094		13,983
Accumulated deficit		(283,208)		(277,357)
Total Hilltop Holdings stockholders' equity		1,144,496		655,383
Noncontrolling interest		2,054		000,000
Total stockholders' equity		1,146,550		655,383
Total liabilities and stockholders' equity	\$	7,286,865	•	
. /	Ψ.	7,200,003	\$	925,425

## HILLTOP HOLDINGS INC. AND SUBSIDIARIES CONSOLIDATED STATEMENTS OF OPERATIONS

(in thousands, except per share data)

	Ve	ar Ended December 31,	
	2012	2011	2010
Interest income:	22.000	ď	• _
Loans, including fees	\$ 23,900	\$	J.
Securities:	13,116	11,049	8,154
Taxable	464		· —
Tax-exempt.	401		
Federal funds sold and securities purchased under agreements	106	_	_
to resell	801	_	_
Interest-bearing deposits with banks	651	_	
Other	39,038	11,049	8,154
Total interest income	,		
Interest expense:	1,013	_	
Deposits	215		_
Short-term borrowings	8,613	8,985	8,971
Notes payable	212		· —
Junior subordinated debentures	143		<del></del>
Other	10,196	8,985	8,971
Total interest expense	10,150		
Net interest income (expense)	28,842	2,064	(817)
Provision for loan losses	3,800	2064	(817)
Net interest income (expense) after provision for loan losses	25,042	2,064	(617)
Noninterest income:		124.049	117,192
Net insurance premiums earned	146,701	134,048	207
Net realized gains (losses) on securities	112	817	207
Other-than-temporary impairment:			(70)
Total other-than-temporary impairment losses on securities		_	(70)
Portion of loss recognized in other comprehensive income			
Net other-than-temporary impairment losses recognized in earnings		<del></del>	(70)
Net gains from sale of loans	50,384	_	
Mortgage loan origination fees	7,224	_	
Investment and securities advisory fees and commissions	11,238	( 705	6,744
Other	8,573	6,785	124,073
Total noninterest income	224,232	141,650	124,073
Noninterest expense:	100 150	06 724	70,943
Loss and loss adjustment expenses	109,159	96,734	37,025
Policy acquisition and other underwriting expenses	43,658	40,196 7,743	7,504
Employees' compensation and benefits	60,972	7,743	849
Occupancy and equipment, net	7,360	9,793	8,490
Other	34,368	155,254	124,811
Total noninterest expense	255,517	133,234	
	(6,243)	(11,540)	(1,555)
Loss before income taxes	(1,145)	(5,009)	(1,007)
Income tax benefit	(1,143)		
	(5,098)	(6,531)	(548)
Net loss  Less: Net income attributable to noncontrolling interest	494	· · · ·	
Less: Net income attributable to noncontrolling interest			<u> </u>
Loss attributable to Hilltop Holdings	(5,592)	(6,531)	(548)
Dividends on preferred stock and other	259		12,939
Loss applicable to Hilltop Holdings common stockholders	\$ (5,851)	\$ (6,531)	\$ (13,487)
I occuper common chare:			مد
Loss per common share: Basic	\$ (0.10)	<b>\$</b> (0.12)	\$ (0.24
Dasic	\$ (0.10)	\$ (0.12)	\$ (0.24
Diluted	(3.10)		
Weighted average share information:	58,754	56,499	56,492
Basic		56,499	56,492
Diluted	58,754	30,499	50,472

# HILLTOP HOLDINGS INC. AND SUBSIDIARIES CONSOLIDATED STATEMENTS OF COMPREHENSIVE INCOME (LOSS) (in thousands)

	Year Ended December 31,					
		2012		2011		2010
Net loss	\$	(5.098)	\$	(6.531)	\$	(548)
Other comprehensive income (loss):		(,,,,,,,,,,,,,,,,,,,,,,,,,,,,,,,,,,,,,,	•	(-,)	•	(0.0)
Unrealized gains (losses) on securities available for sale, net of tax of						
\$(3,172), \$4,692 and \$928		(5,889)		8.713		1,723
Comprehensive income (loss)		(10,987)		2,182	-	1,175
Less: comprehensive income attributable to noncontrolling interest		494		2,102		
Comprehensive income (loss) applicable to Hilltop Holdings	<u>\$</u>	(11,481)	\$	2,182	\$	1,175

# HILLTOP HOLDINGS INC. AND SUBSIDIARIES CONSOLIDATED STATEMENTS OF STOCKHOLDERS' EQUITY (In thousands)

	Prefer Shares	red Stock Amount	Common Stock Shares Amount			Additional Paid-in Capital	Accumulated Other Comprehensive Income	Total Hilltop Holding: Accumulated Stockholders' Deficit Equity (257,33		Noncontrolling St	Total ockholders' Equity
Balance, December 31, 2009	5,000	\$ 119,108	56,485	<b>\$</b> 5	65	\$ 917,896	\$ 3,547		783,777	s — \$	783,777
Net loss	3,000	J 117,100	30,.03	•		_		(548)	(548)	_	(548)
Other comprehensive income	_	_				_	1,723	· <del></del>	1,723		1,723
Dividends on preferred stock	_	_	_			_	· —	(7,047)	(7,047)	_	(7,047)
Redemption of preferred stock	(5,000)	(119,108)			_		_	(5,892)	(125,000)	_	(125,000)
Common stock issued to board	(3,000)	(11),100)									
members		_	10			111	_	_	111	_	111
Common stock retired		_				(2)	-	_	(2)		(2)
Stock-based compensation											
expense		_	_			41			41		41
Balance, December 31, 2010			56,495	5	65	918,046	5,270	(270,826)	653,055		653,055
					=			(6,531)	(6,531)		(6,531)
Net lossOther comprehensive income		_				_	8,713	` —	8,713		8,713
Common stock issued to board							,				
members	_		6		_	48		_	48	_	48
Stock-based compensation											
expense	_	_	_		_	98	-		98		98
Balance, December 31, 2011			56,501		565	918,192	13,983	(277,357)	655,383		655,383
					_			(5,592)	(5,592)	494	(5,098)
Net loss			_		_	_	(5,889)		(5,889)		(5,889)
Other comprehensive loss	-	114,068	_			_	(5,567)		114,068		114,068
Issuance of preferred stock	114,068	114,008	27,123		 271	387,312			387,583	_	387,583
Issuance of common stock	_		27,123	-	2/1	507,512			,		
Common stock issued to board			4			50	_		50	_	50
members	-		•								
Repurchase and retirement of common stock	_	_	(141)		(1)	(1,297	) —	_	(1,298)	) <u> </u>	(1,298)
Stock-based compensation			(1.1.)		(-)	(.,	,				
•	_		_			450	_		450	_	450
Dividends on preferred stock		_	_		_			(259)	(259)		(259)
Acquired noncontrolling interest	_				_			· —		1,789	1,789
Cash distributions to											
noncontrolling interest	_				_		_			(229)	(229)
noncommoning interest						1,304,70		(283,20			
Balance, December 31, 2012	114,068	\$ 114,068	83,487	\$	835	\$ 7	\$ 8,094	<b>\$</b> 8) <b>\$</b>	1,144,496	\$ 2,054 \$	1,146,550
Balance, December 51, 2012											

## HILLTOP HOLDINGS INC. AND SUBSIDIARIES CONSOLIDATED STATEMENTS OF CASH FLOWS (In thousands)

		Yea	r En	ded Decembe	er 31.	
Omounting Assistant		2012		2011	01,	2010
Operating Activities Net loss	•	/=				
Adjustments to reconcile net loss to net cash provided by (used in) operating activities	\$	(5,098)	\$	(6,531)	\$	(548)
Provision for loan losses		2 000				
Net losses on other real estate owned		3,800				_
Depreciation amortization and accretion, net		7				
Stock-based compensation expense		(2,533)		1,714		1,788
Amortization of debt issuance costs.		500		146		150
Net realized gains on securities		182		400		197
Gain on sale of premises and equipment		(112)		(817)		(137)
Stock dividends received on securities		(51)		_		_
Deferred income taxes		(26)		<del>-</del>		
Net change in prepaid FDIC assessments		(6,426)		(3,930)		1,488
Net change in assets correspond for assets included.		150				_
Net change in assets segregated for regulatory purposes		(19,000)		_		
Net change in trading securities		12,900		_		_
Net change in broker-dealer and clearing organization receivables		43,309				_
Net change in insurance premium and agents balance		(225)		(1,900)		(1,535)
Net change in deferred acquisition costs		(630)		(1,945)		(1,492)
Net change in reinsurance recoverables		7,294		19,794		(23,886)
Net change in fee award receivable		711		_		(=2,000)
Net change in other assets		8,298		(3,712)		7,628
Net change in unearned insurance premiums		1,937		7,847		4,669
Net change in broker-dealer and clearing organization payables		(46,509)		7,047		4,009
Net change in loss and loss adjustment expense reserve				(14.047)		25 102
Net change in other liabilities		(10,823)		(14,047)		25,102
Net gains from sale of loans		9,025		(341)		(3,573)
Loans originated for sale		(50,384)		_		
Proceeds from loans sold		(1,344,577)				_
Net cash provided by (yeard in) population and ities		1,512,202				
Net cash provided by (used in) operating activities		113,921		(3,322)		9,851
Investing Astivities						
Investing Activities						
Proceeds from maturities and principal reductions of securities held to maturity				7,336		3,350
Proceeds from sales, maturities and principal reductions of securities available for sale		77,445		13,846		25,042
Purchases of securities held to maturity		_		_		(1,606)
Purchases of securities available for sale		(224,893)		(31,583)		(43,123)
Net change in loans		10,673		(50,000)		(13,123)
Purchases of premises and equipment and other assets		(17,412)		(296)		(322)
Proceeds from sales of premises and equipment and other real estate owned		1,377		(270)		(322)
Net cash from acquisitions				_		_
Net cash provided by (used in) investing activities		165,679 12,869		(60,697)		(16.650)
		12,809		(60,697)		(16,659)
Financing Activities						
Net change in deposits		207,997				
Net change in short-term borrowings		,		_		. —
Payments on notes payable		(185,812)				_
Payments to repurchase common stock		(766)		(6,900)		
Dividends paid		(1,298)				_
Dividends paid						(8,766)
Redemption of preferred stock		_		_		(125,000)
Net cash distributed to noncontrolling interest		(229)		~		
Other, net		(40)		_		
Net cash provided by (used in) financing activities		19,852		(6,900)		(133,766)
				<u> </u>		(100,100)
Net change in cash and cash equivalents		146,642		(70,919)		(140,574)
ash and cash equivalents, beginning of year		578,520		649,439		790,013
Cash and cash equivalents, end of year	\$	725,162	\$	578,520	\$	649,439
supplemental Disclosures of Cash Flow Information			<u>-</u>	0.03020		015,135
Cash paid for interest.	\$	10,371	\$	8,780	\$	8 700
Cash paid for income taxes, net of refunds	\$		<u>*</u>		\$ \$	8,799
Supplemental Schedule of Non-Cash Activities	Ψ	(107)	Ψ <u></u>	(011)	Þ	(1,907)
Preferred stock issued in acquisition	\$	114,068	\$		\$	
Common stock issued in acquisition	<u>•</u>		<del>-</del>			
	Φ	387,583	₽		<u> </u>	

#### Hilltop Holdings Inc. and Subsidiaries Notes to Consolidated Financial Statements

## 1. Summary of Significant Accounting and Reporting Policies

#### **Nature of Operations**

Hilltop Holdings Inc. ("Hilltop" or the "Company"), was organized in July 1998 as a Maryland corporation. Hilltop is a holding company that has endeavored, and continues to endeavor, to make acquisitions or effect business combinations. In connection with this strategy, on November 30, 2012, and concurrent with the consummation of the merger with PlainsCapital Corporation ("PlainsCapital"), or the Merger, Hilltop became a financial holding company registered under the Bank Holding Company Act of 1956, as amended by the Gramm-Leach-Bliley Act of 1999.

PlainsCapital is a financial holding company, headquartered in Dallas, Texas, that provides, through its subsidiaries, an array of financial products and services. In addition to traditional banking services, PlainsCapital provides residential mortgage lending, investment banking, public finance advisory, wealth and investment management, treasury management, capital equipment leasing, fixed income sales, asset management, and correspondent clearing services. The operating results of Hilltop for the year ended December 31, 2012 include the results from the operations acquired in the PlainsCapital transaction for the month ended December 31, 2012. Certain disclosures within the notes to consolidated financial statements are specific to financial products and services of PlainsCapital and its subsidiaries and, therefore include information at December 31, 2012 and relating to the post-acquisition one month period ended December 31, 2012.

Prior to the consummation of the Merger with PlainsCapital, Hilltop's primary operations were to provide fire and homeowners insurance to low value dwellings and manufactured homes primarily in Texas and other areas of the south, southeastern and southwestern United States through its wholly owned property and casualty insurance holding company, NLASCO, Inc., ("NLASCO").

Hilltop's common stock is listed on the New York Stock Exchange under the symbol "HTH", and has no public trading history prior to February 12, 2004.

#### **Basis of Presentation**

Hilltop owns 100% of the outstanding stock of PlainsCapital. PlainsCapital owns 100% of the outstanding stock of PlainsCapital Bank (the "Bank") and 100% of the membership interest in PlainsCapital Equity, LLC. The Bank owns 100% of the outstanding stock of PrimeLending, a PlainsCapital Company ("PrimeLending"), PNB Aero Services, Inc. and PCB-ARC, Inc. The Bank has a 100% membership interest in First Southwest Holdings, LLC ("First Southwest") and PlainsCapital Securities, LLC, as well as a 51% voting interest in PlainsCapital Insurance Services, LLC.

Hilltop also owns 100% of NLASCO, a Delaware corporation, which operates through its wholly owned subsidiaries, National Lloyds Insurance Company ("NLIC") and American Summit Insurance Company ("ASIC").

PrimeLending owns a 100% membership interest in PrimeLending Ventures Management, LLC, the controlling and sole managing member of PrimeLending Ventures, LLC ("Ventures"). Through a series limited liability company structure, Ventures establishes separate operating divisions with select business partners, such as home builders, to originate residential mortgage loans.

The principal subsidiaries of First Southwest are First Southwest Company ("FSC"), a broker-dealer registered with the Securities and Exchange Commission (the "SEC") and the Financial Industry Regulatory Authority ("FINRA"), and First Southwest Asset Management, Inc., a registered investment advisor under the Investment Advisors Act of 1940.

The consolidated financial statements include the accounts of the above-named entities. All significant intercompany transactions and balances have been eliminated. Noncontrolling interests have been recorded for minority ownership in entities that are not wholly owned and are presented in compliance with the provisions of Noncontrolling Interest in Subsidiary Subsections of the Financial Accounting Standards Board ("FASB") Accounting Standards Codification ("ASC"), as discussed below.

PlainsCapital also owns 100% of the outstanding common stock of PCC Statutory Trusts I, II, III and IV (the "Trusts"), which are not included in the consolidated financial statements under the requirements of the Variable Interest Entities Subsections of the ASC, because the primary beneficiaries of the Trusts are not within the consolidated group.

The preparation of financial statements in conformity with accounting principles generally accepted in the United States ("GAAP") requires management to make estimates and assumptions that affect the reported amounts of assets and liabilities, the disclosure of contingent assets and liabilities at the date of the financial statements, and the reported amounts of revenues and expenses during the reporting period. Actual results could differ from those estimates. Estimates regarding the allowance for loan losses, the fair values of financial instruments, reserves for losses and loss adjustment expenses and the potential impairment of assets are particularly subject to change.

The presentation of Hilltop's historical consolidated financial statements have been modified and certain items in the 2011 and 2010 financial statements have been reclassified to conform to the 2012 presentation, which is more consistent with that of a financial institution that provides an array of financial products and services.

#### **Acquisition Accounting**

Acquisitions are accounted for under the purchase method of accounting. Purchased assets, including identifiable intangible assets, and assumed liabilities are recorded at their respective acquisition date fair values. If the fair value of net assets purchased exceeds the consideration given, a "bargain purchase gain" is recognized. If the consideration given exceeds the fair value of the net assets received, goodwill is recognized.

## Securities Purchased Under Agreements to Resell

Securities purchased under agreements to resell (reverse repurchase agreements or reverse repos) are treated as collateralized financings and are carried at the amounts at which the securities will subsequently be resold as specified in the agreements. PlainsCapital is in possession of collateral with a fair value equal to or in excess of the contract amounts.

#### **Securities**

Management classifies securities at the time of purchase and reassesses such designation at each balance sheet date. Transfers between categories from these reassessments are rare. Securities held for resale to facilitate principal transactions with customers, as well as certain securities acquired in the PlainsCapital acquisition, are classified as trading, and are carried at fair value, with changes in fair value reflected in the consolidated statements of operations. Hilltop reports interest income on trading securities as interest income on securities and other changes in fair value as other noninterest income.

Securities held but not intended to be held to maturity or on a long-term basis are classified as available for sale. Securities included in this category are those that management intends to use as part of its asset/liability management strategy and that may be sold in response to changes in interest rates, resultant prepayment risk, and other factors related to interest rate and resultant prepayment risk changes. Securities available for sale are carried at fair value. Unrealized holding gains and losses on securities available for sale, net of taxes, are reported in other comprehensive income until realized. Premiums and discounts are recognized in interest income using the effective interest method and consider any optionality that may be embedded in the security.

Purchases and sales (and related gain or loss) of securities are recorded on the trade date, based on specific identification. Declines in the fair value of available-for-sale securities below their cost that are deemed to be other than temporary are reflected in earnings as realized losses to the extent the other-than-temporary impairment ("OTTI") is related to credit losses. The amount of the OTTI related to other factors is recognized in other comprehensive income. In estimating OTTI, management considers in developing its best estimate of cash flows, among other things, (i) the length of time and the extent to which the fair value has been less than cost, (ii) the financial condition and near-term prospects of the issuer, (iii) the historic and implied volatility of the security, (iv) failure of the issuer to make scheduled interest payments and (v) changes to the rating of the security by a rating agency.

#### Loans Held for Sale

Loans held for sale consist primarily of single-family residential mortgages funded through PrimeLending. These loans are generally on the consolidated balance sheet for no more than 30 days. Substantially all mortgage loans originated by PrimeLending are sold in the secondary market, servicing released, although it may retain servicing in limited circumstances. Mortgage loans held for sale are carried at fair value under the provisions of the Fair Value Option Subsections of the ASC ("Fair Value Option"). Changes in the fair value of the loans held for sale are recognized in earnings and fees and costs associated with origination are recognized as incurred. The specific identification method is used to determine realized gains and losses on sales of loans, which are reported as net gains (losses) in noninterest income. Loans sold are subject to certain indemnification provisions with investors, including the repurchase of loans sold and repayment of certain sales proceeds to investors under certain conditions. The Bank guarantees PrimeLending's performance with respect to the indemnification provisions included in purchase agreements with certain third parties.

#### Loans

#### Originated Loans

Loans that management has the intent and ability to hold for the foreseeable future or until maturity or payoff are stated at the amount of unpaid principal reduced by unearned income, net unamortized deferred fees and an allowance for loan losses. Unearned income on installment loans and interest on other loans is recognized using the effective interest method. Net fees received for providing loan commitments and letters of credit that result in loans are deferred and amortized to interest income over the life of the related loan, beginning with the initial borrowing. Net fees on commitments and letters of credit that are not expected to be funded are amortized to noninterest income over the commitment period. Income on direct financing leases is recognized on a basis that achieves a constant periodic rate of return on the outstanding investment.

Impaired loans include non-accrual loans, troubled debt restructurings and partially charged-off loans. The accrual of interest on impaired loans is discontinued when, in management's opinion, there is a clear indication that the borrower's cash flow may not be sufficient to meet principal and interest payments as they become due according to the terms of the loan agreement, which is generally when a loan is 90 days past due unless the loan is both well secured and in the process of collection. When a loan is placed on non-accrual status, all previously accrued and unpaid interest is charged against income. If the ultimate collectibility of principal, wholly or partially, is in doubt, any payment received on a loan on which the accrual of interest has been suspended is applied to reduce principal to the extent necessary to eliminate such doubt. Once the collection of the remaining recorded loan balance is fully expected, interest income is recognized on a cash basis.

The Bank originates loans to customers primarily in Dallas, Fort Worth, Arlington, Lubbock, Austin and San Antonio, Texas. Although the Bank has diversified loan and leasing portfolios and, generally, holds collateral against amounts advanced to customers, its debtors' ability to honor their contracts is substantially dependent upon the general economic conditions of the region and of the industries in which its debtors operate, which consist primarily of energy, agribusiness, wholesale/retail trade, construction and real estate. PrimeLending originates loans to customers in its offices, which are located throughout the United States. Substantially all mortgage loans originated by PrimeLending are sold in the secondary market, servicing released, although PrimeLending may retain servicing under certain conditions. FSC makes loans to customers through margin transactions. FSC controls risk by requiring customers to maintain margin collateral in compliance with various regulatory and internal guidelines, which may vary based upon market conditions. Securities owned by customers and held as collateral for margin loans are not included in the consolidated financial statements.

#### Acquired Loans

Management has defined the loans purchased in the PlainsCapital acquisition as acquired loans. Acquired loans are recorded at estimated fair value on their purchase date with no carryover of the related allowance for loan losses. Acquired loans were segregated between those considered to be credit impaired and those deemed performing. To make this determination, management considered such factors as past due status, nonaccrual status and credit risk ratings. The fair value of acquired performing loans was determined by discounting expected cash flows, both principal and interest, at prevailing market interest rates. The difference between the fair value and principal balances due at acquisition date, the fair value discount, is accreted into income over the estimated life of each loan.

Acquired impaired, or purchased credit impaired ("PCI"), loans showed evidence of credit deterioration that makes it probable that all contractually required principal and interest payments will not be collected. Their fair value was initially based on an estimate of cash flows, both principal and interest, expected to be collected, discounted at prevailing market rates of interest. Management estimated cash flows using key assumptions such as default rates, loss severity rates assuming default, prepayment speeds and estimated collateral values. The excess of cash flows expected to be collected from a loan over its estimated fair value at acquisition is referred to as the accretable yield and is recognized in interest income using an effective yield method over the remaining life of the loan. Subsequent to acquisition, management must update these estimates of cash flows expected to be collected at each reporting date. These updates require the continued use of key assumptions and estimates, similar to those used in the initial estimate of fair value.

PCI loans with an accretable yield are not classified as non-performing even though collection of contractual payments may be in doubt because income is accreted on a loan-by-loan basis.

#### Allowance for Loan Losses

#### Originated Loans

The allowance for loan losses is a reserve established through a provision for loan losses charged to expense, which represents management's best estimate of probable losses inherent in the existing portfolio of loans. The allowance, in the judgment of management, is necessary to reserve for estimated loan losses inherent in the loan portfolio at the balance sheet date. The allowance for loan losses includes allowance allocations calculated in accordance with the Receivables and Contingencies Topics of the ASC. The level of the allowance reflects management's continuing evaluation of industry concentrations, specific credit risks, loan loss experience, current loan portfolio quality, present economic, political and regulatory conditions, and unidentified losses inherent in the current loan portfolio. Portions of the allowance may be allocated for specific credits; however, the entire allowance is available for any credit that, in management's judgment, should be charged off. While management utilizes its best judgment and information available, the ultimate adequacy of the allowance is dependent upon a variety of factors beyond PlainsCapital's control, including the performance of PlainsCapital's loan portfolio, the economy and changes in interest rates.

PlainsCapital's allowance for loan losses consists of three elements: (i) specific valuation allowances established for probable losses on impaired loans; (ii) general historical valuation allowances calculated based on historical loan loss experience for homogenous loans with similar characteristics and trends; and (iii) valuation allowances to adjust general reserves based on recent economic conditions and other qualitative risk factors both internal and external to PlainsCapital.

#### Acquired Loans

Purchased loans acquired in a business combination are recorded at their estimated fair value on their purchase date with no carryover of the related allowance for loan losses. Performing acquired loans are subsequently evaluated for any required allowance at each reporting date. An allowance for loan losses is calculated using a methodology similar to that described above for originated loans. The allowance as determined for each loan is compared to the remaining fair value discount for that loan. If greater, the excess is recognized as an addition to the allowance through a provision for loan losses. If less than the discount, no additional allowance is recorded. Charge-offs and losses first reduce any remaining fair value discount for the loan and once the discount is depleted, losses are applied against the allowance established for that loan.

For PCI loans, cash flows expected to be collected are recast at each reporting date for each loan. These evaluations require the continued use and updating of key assumptions and estimates such as default rates, loss severity given default and prepayment speed assumptions, similar to those used for the initial fair value estimate. Management judgment must be applied in developing these assumptions. If expected cash flows for a loan decreases, an increase in the allowance for loan losses is made through a charge to the provision for loan losses. If expected cash flows for a loan increase, any previously established allowance for loan losses is reversed and any remaining difference increases the accretable yield which will be taken into income over the remaining life of the loan.

#### Assets Segregated for Regulatory Purposes

Under certain conditions, FSC may be required to segregate cash and securities in a special reserve account for the benefit of customers under Rule 15c3-3 promulgated under the Securities Exchange Act of 1934, as amended (the "Exchange Act"). Assets segregated under the provisions of the Exchange Act are not available for general corporate purposes. FSC was required to segregate \$19.0 million in cash and securities at December 31, 2012, which are included in other assets within the consolidated balance sheet. In addition, FSC was not required to segregate cash or securities in a special reserve account for the benefit of proprietary accounts of introducing broker-dealers at December 31, 2012.

## **Broker-Dealer and Clearing Organization Transactions**

Amounts recorded in broker-dealer and clearing organization receivables and payables include securities lending activities, as well as amounts related to securities transactions for either FSC customers or for the account of FSC. Securities-borrowed and securities-loaned transactions are generally reported as collateralized financings except where letters of credit or other securities are used as collateral. Securities-borrowed transactions require FSC to deposit cash, letters of credit, or other collateral with the lender. With respect to securities loaned, FSC receives collateral in the form of cash or other assets in an amount generally in excess of the market value of securities loaned. FSC monitors the market value of securities borrowed and loaned on a daily basis, with additional collateral obtained or refunded as necessary. Interest income and interest expense associated with collateralized financings is included in the accompanying consolidated statements of operations.

#### **Insurance Premiums Receivable**

Insurance premiums receivable include premiums written and not yet collected. NLASCO routinely evaluates the receivable balance to determine if an allowance for uncollectible amounts is necessary. At December 31, 2012 and 2011, NLASCO determined that no valuation allowance was necessary.

#### **Deferred Policy Acquisition Costs**

Costs of acquiring insurance vary with and are primarily related to the successful acquisition of new and renewal business, primarily consisting of commissions, premium taxes and underwriting expenses, and are deferred and amortized over the terms of the policies or reinsurance treaties to which they relate. Proceeds from reinsurance transactions that represent recovery of acquisition costs reduce applicable unamortized acquisition costs in such a manner that net acquisition costs are capitalized and charged to expense in proportion to net revenue recognized. Future investment income is considered in determining the recoverability of deferred policy acquisition costs. NLASCO regularly reviews the categories of acquisition costs that are deferred and assesses the recoverability of this asset. A premium deficiency and a corresponding charge to income is recognized if the sum of the expected loss and loss adjustment expenses, unamortized policy acquisition costs, and maintenance costs exceed related unearned insurance premiums and anticipated investment income. At December 31, 2012 and 2011, there was no premium deficiency.

#### Reinsurance

In the normal course of business, NLASCO seeks to reduce the loss that may arise from catastrophes or other events that could cause unfavorable underwriting results by reinsuring certain levels of risk in various areas of exposure with other insurance enterprises or reinsurers. Amounts recoverable from reinsurers are estimated in a manner consistent with the reinsured policy. NLASCO routinely evaluates the receivable balance to determine if any uncollectible balances exist.

Net insurance premiums earned, losses and loss adjustment expenses ("LAE") and policy acquisition and other underwriting expenses are reported net of the amounts related to reinsurance ceded to other companies. Amounts recoverable from reinsurers related to the portions of the liability for losses and LAE and unearned insurance premiums ceded to them are reported as assets. Reinsurance assumed from other companies, including assumed premiums written and earned and losses and LAE, is accounted for in the same manner as direct insurance written.

#### **Premises and Equipment**

Premises and equipment are stated at cost less accumulated depreciation and amortization computed principally on the straight-line method over the estimated useful lives of the assets, which range between 3 and 40 years. Gains or losses on disposals of premises and equipment are included in results of operations.

#### Other Real Estate Owned

Real estate acquired through foreclosure is included in other assets within the consolidated balance sheets and is carried at management's estimate of fair value less costs to sell. Any excess of recorded investment over fair value less cost to sell is charged against the allowance for loan losses when property is initially transferred to other real estate. Subsequent to the initial transfer to other real estate, valuation adjustments are charged against earnings. Valuation adjustments, revenue and expenses from operations of the properties and resulting gains or losses on sale are included in other noninterest expense within the consolidated statements of operations.

#### Fee Award Receivable

In 2005, FSC participated in a monetization of future cash flows from several tobacco companies owed to a law firm under a settlement agreement ("Fee Award"). FSC estimated the amount and timing of the undiscounted expected cash flows from the receivable. The excess of the receivable's cash flows expected to be collected over the amount paid is to be accreted into interest income over the remaining life of the receivable (accretable yield). Over the life of the Fee Award, FSC will continue to estimate cash flows expected to be collected and evaluate the receivable for possible impairment. The fee award receivable is included in other assets within the consolidated balance sheets.

#### **Debt Issuance Costs**

The Company capitalizes debt issuance costs associated with financing of debt. These costs are amortized on a straight-line basis, which approximates the effective interest method, over the repayment term of the loans. Debt issuance costs of \$0.2 million were amortized for each of the years ended December 31, 2012, 2011, and 2010, which is included in interest expense within the consolidated statements of operations. In 2011, an additional \$0.2 million of the unamortized balance was written down as a result of NLASCO purchasing \$6.9 million of the Hilltop senior exchangeable notes in the open market. At December 31, 2012 and 2011, accumulated amortization was \$1.6 million and \$1.4 million, respectively.

#### Goodwill

Goodwill, which represents the excess of cost over the fair value of the net assets acquired, is allocated to reporting units and tested for impairment annually, or whenever events or changes in circumstances indicate that the carrying amount should be assessed. The Company performs required annual impairment tests of its goodwill as of December 31st for its insurance reporting unit, while the acquired banking, mortgage origination and financial advisory reporting units will be tested for impairment annually as of October 1st. Prior to testing goodwill for impairment, the Company has the option to assess on a qualitative basis whether it is more likely than not that the fair value of a reporting unit is less than its carrying amount. If determined, based on its assessment of qualitative factors that it is more likely than not that fair value of a reporting unit is less than its carrying amount, the Company will proceed to test goodwill for impairment as a part of a two-step process. First, the Company determines the fair value of a reporting unit and compares it to its carrying amount. Second, if the carrying amount of a reporting unit exceeds its fair value, an impairment loss is recognized for any excess of the carrying amount of the reporting unit's goodwill over the implied fair value of that goodwill. The implied fair value of goodwill is determined by allocating the fair value of the reporting unit goodwill.

## Intangibles and Other Long-Lived Assets

Intangible assets are acquired assets that lack physical substance but can be distinguished from goodwill because of contractual or other legal rights or because the asset is capable of being sold or exchanged either on its own or in combination with a related contract, asset or liability. The Company's intangible assets primarily relate to core deposits, customer and agent relationships, trade names and non-compete agreements. Intangible assets with definite useful lives are generally amortized on the straight-line method over their estimated lives, although certain intangibles, including core deposits and customer and agent relationships, are amortized on an accelerated basis. Amortization of intangible assets is recorded in other noninterest expense within the consolidated statements of operations. Intangible assets with indefinite useful lives are not amortized until their lives are determined to be definite. Intangible assets, premises and equipment, and other long-lived assets are tested for impairment whenever events or changes in circumstances indicate the carrying amount of the assets may not be recoverable from future undiscounted cash flows. If impaired, the assets are recorded at fair value.

#### **Derivative Financial Instruments**

PlainsCapital's hedging policies permit the use of various derivative financial instruments to manage interest rate risk or to hedge specified assets and liabilities. In addition, PrimeLending executes interest rate lock commitments ("IRLCs") with its customers, and FSC executes forward purchase commitments of mortgage-backed securities with its clients, that allow those customers to make mortgage loans at agreed upon rates. The IRLCs and forward purchase commitments meet the definition of a derivative under the provisions of the Derivatives and Hedging Topic of the ASC.

Derivatives are recorded at fair value in the consolidated balance sheets. To qualify for hedge accounting, derivatives must be highly effective at reducing the risk associated with the exposure being hedged and must be designated as a hedge at the inception of the derivative contract. If derivative instruments are designated as hedges of fair values, the change in the fair value of both the derivative instrument and the hedged item are included in current earnings. Changes in the fair value of derivatives designated as hedges of cash flows are recorded in other comprehensive income. Actual cash receipts and/or payments and related accruals on derivatives related to hedges are recorded as adjustments to the line item where the hedged item's effect on earnings is recorded.

During the life of the hedge, management formally assesses whether derivatives designated as hedging instruments continue to be highly effective in offsetting changes in the fair value or cash flows of hedged items. If management determines that a hedge has ceased to be highly effective, the Company will discontinue hedge accounting prospectively. At such time, previous adjustments to the carrying value of the hedged item would be reversed into earnings, amounts recorded in other comprehensive income would be reclassified into earnings, the derivative instrument would be recorded at fair value and future changes in fair value would be reported in earnings.

## Reserve for Losses and Loss Adjustment Expenses

The liability for losses and LAE includes an amount determined from loss reports and individual cases and an amount, based on past experience, for losses incurred but not reported. Such liabilities are necessarily based on estimates and, while management believes that the amount is adequate, the ultimate liability may be in excess of or less than the amounts provided. The methods for making such estimates and for establishing the resulting liability are continually reviewed, and any adjustments are reflected in earnings currently. The liability for losses and loss adjustment expenses has not been reduced for reinsurance recoverable.

#### **Loss Contingencies**

Loss contingencies, including claims and legal actions arising in the ordinary course of business, are recorded as liabilities when the likelihood of loss is probable and an amount or range of loss can be reasonably estimated.

#### **Stock-Based Compensation**

Stock-based compensation expense for all share-based awards granted is based on the grant date fair value estimated in accordance with the provisions of the Stock Compensation Topic of the ASC. The Company recognizes these compensation costs for only those awards expected to vest over the service period of the award.

#### Advertising

Advertising costs are expensed as incurred. Advertising expense totaled \$0.4 million, \$34 thousand and \$0.1 million during the years ended December 31, 2012, 2011 and 2010, respectively.

#### **Income Taxes**

Income taxes are accounted for under the asset and liability method. Deferred tax assets and liabilities are recorded for the estimated future tax effects of the temporary difference between the tax basis and book basis of assets and liabilities reported in the accompanying consolidated balance sheets. The provision for income tax expense or benefit differs from the amounts of income taxes currently payable because certain items of income and expense included in the consolidated financial statements are recognized in different time periods by taxing authorities. Interest and penalties incurred related to tax matters are charged to other interest expense or other noninterest expense, respectively.

Benefits from uncertain tax positions are recognized in the consolidated financial statements only when it is more likely than not that the tax position will be sustained upon examination by the appropriate taxing authority having full knowledge of all relevant information. A tax position that meets the more-likely-than-not recognition threshold is measured at the largest amount of cumulative benefit that is greater than fifty percent likely of being realized upon ultimate settlement. Tax positions that previously failed to meet the more-likely-than-not recognition threshold are recognized in the reporting period in which that threshold is met. Previously recognized tax positions that no longer meet the more-likely-than-not recognition threshold are derecognized in the reporting period in which that threshold is no longer met. The Company has not recorded any significant liabilities for uncertain tax positions.

Deferred tax assets, including net operating loss and tax credit carry forwards, are reduced by a valuation allowance when, in the opinion of management, it is more-likely-than-not that any portion of these tax attributes will not be realized. There was no valuation allowance recorded at December 31, 2012 or 2011.

#### **Cash Flow Reporting**

For the purpose of presentation in the consolidated statements of cash flows, cash and cash equivalents are defined as the amount included in the consolidated balance sheets caption "Cash and due from banks" and the portion of the amount in the caption "Federal funds sold and securities purchased under agreements to resell" that represents federal funds sold. Cash equivalents have original maturities of three months or less.

## Basic and Diluted Net Income (Loss) Per Share

Basic net income (loss) per share is computed by dividing net income (loss) available to common stockholders by the weighted average number of common shares, while diluted net income (loss) per share is computed by dividing net income (loss) available to common stockholders by the weighted average number of such common shares and dilutive share equivalents. Dilutive share equivalents result from the assumed exercise of employee stock options and redemption of senior exchangeable notes and are calculated using the treasury stock method.

#### 2. Acquisition

After the close of business on November 30, 2012, Hilltop acquired PlainsCapital in a stock and cash transaction. PlainsCapital merged with and into Meadow Corporation, a wholly owned subsidiary of Hilltop, with Meadow Corporation continuing as the surviving entity under the name "PlainsCapital Corporation."

As a result of the Merger, each outstanding share of PlainsCapital common stock was converted into the right to receive 0.776 shares of Hilltop common stock and \$9.00 in cash, and each outstanding share of PlainsCapital Non-Cumulative Perpetual Preferred Stock, Series C, all the outstanding shares of which are held by the United States Department of the Treasury, was converted into one share of Hilltop Non-Cumulative Perpetual Preferred Stock, Series B (the "Hilltop Series B Preferred Stock").

The components of the consideration paid are shown in the following table (in thousands).

\$ 387,584
114,068
311,805
\$ 813,457
\$

The resulting fair values of the identifiable assets acquired, and liabilities assumed, of PlainsCapital at December 1, 2012 are summarized in the following table (in thousands).

Cash and due from banks	Φ	202 122
Endowal for de and described by	\$	393,132
Federal funds sold and securities purchased		
agreements to resell		84,352
Securities		730,779
Loans held for sale		1,520,833
Loans, net		3,195,309
Broker-dealer and clearing organization		-,,
receivables		149,457
Premises and equipment		96,886
Other intangible assets		70,650
Other assets		241,876
Total identifiable assets acquired		6,483,274
and the same of th		0,403,274
Deposits		4,463,069
Broker-dealer and clearing organization		,,,,,,,,,,,,,,,,,,,,,,,,,,,,,,,,,,,,,,,
payables		263,894
Short-term borrowings		914,062
Notes payable		10,855
Junior subordinated debentures		67,012
Other liabilities		180,998
Total liabilities assumed		5,899,890
	•	3,077,070
Net identifiable assets acquired		583,384
Goodwill resulting from the acquisition		230,073
Net assets acquired	•	
moone maderness	<u> </u>	813,457

The initial goodwill of \$230.1 million resulting from the acquisition represents the inherent long-term value expected from the business opportunities created from combining PlainsCapital with Hilltop. The Company used significant estimates and assumptions to value the identifiable assets acquired and liabilities assumed. The purchase date valuations are considered preliminary and are subject to change for up to one year after the acquisition date. While the Company is in the process of finalizing its purchase price allocation, significant changes are not anticipated. The amount of goodwill recorded in connection with the Company's acquisition of PlainsCapital is not deductible for tax purposes. For further information regarding goodwill, refer to Note 8.

The results of operations acquired in the PlainsCapital transaction have been included in Hilltop's financial results since December 1, 2012. The following table discloses the impact of PlainsCapital (excluding the impact of acquisition-related merger and restructuring charges discussed below) since the acquisition date through December 31, 2012 (in thousands). The table also presents pro forma results had the acquisition taken place on January 1, 2011. The pro forma financial information combines the historical results of Hilltop and PlainsCapital and includes the estimated impact of purchase accounting adjustments. The purchase accounting adjustments reflect the impact of recording the acquired loans at fair value, including the estimated accretion of the purchase discount on the loan portfolio and related adjustments to PlainsCapital's provision for loan losses. Accretion estimates were based on the acquisition date purchase discount on the loan portfolio, as it was not practicable to determine the amount of discount that would have been recorded based on economic conditions that existed on January 1, 2011. The pro forma results do not include any potential operating cost savings as a result of the acquisition. Further, certain costs associated with any restructuring or integration activities are also not reflected in the pro forma results. Pro forma results for 2011 and 2012 include the acquisition-related merger and restructuring charges incurred during the period. The pro forma results are not indicative of what would have occurred had the acquisition taken place on the indicated date.

	Acqu	insCapital isition Date	-	Pro Forma Twelve Mo Decem	nths E	nded	
		through nber 31, 2012		2012	2011		
Net interest income	\$	24,029	\$	221,635	\$	225,436	
Other revenues		70,085		901,347		616,582	
Net income		8,361		75,138		63,067	

Merger-related expenses of \$6.6 million associated with the PlainsCapital acquisition are included in noninterest expense within the consolidated statements of operations for 2012. Such expenses were for professional services and other incremental costs associated with the integration of operations.

In connection with the acquisition of PlainsCapital, Hilltop acquired loans both with and without evidence of credit quality deterioration since origination. The acquired loans were initially recorded at fair value with no carryover of any allowance for loan losses. For further information regarding the Company's accounting policies for loans acquired in business combinations, refer to Note 1.

Acquired loans at the acquisition date are presented in the following table (in thousands).

Acquired Loans	Acquired Impaired	Acquired Performing	To	tal Acquired Loans
Commercial and industrial	\$ 74,911	\$ 1,684,706	\$	1,759,617
Real estate	63,866	1,077,295		1,141,161
Construction and land development	34,008	232,313		266,321
Consumer	79	28,131		28,210
Total	\$ 172,864	\$ 3,022,445	\$	3,195,309

The following table presents information about the PCI loans at acquisition (in thousands).

Contractually required principal and interest payments	\$ 252,818
Nonaccretable difference	61,527
Cash flows expected to be collected	 191,291
Accretable difference	18,427
Fair value of loans acquired with a deterioration of credit quality	\$ 172,864

The following table presents information about the acquired performing loans at acquisition (in thousands).

Contractually required principal and interest payments	\$ 3,498,554
Contractual cash flows not expected to be collected	92,526
Fair value at acquisition	3,022,445
Fair value at acquisition	

The following table presents the outstanding contractual balance and the carrying value of the PCI loans at December 31, 2012 (in thousands).

	•	166,780
Carrying amount	Ψ	,
Oustanding balance		222,674

Changes in the accretable yield for the PCI loans for the month ended December 31, 2012, were as follows (in thousands).

Balance, December 1, 2012	2	18.427
Disposals of loans	Ψ	10,427
Accretion		22
Accretion		851
Balance, December 31, 2012	\$	17,554

#### 3. Fair Value Measurements

Fair Value Measurements and Disclosures

Hilltop determines fair values in compliance with The Fair Value Measurements and Disclosures Topic of the ASC (the "Fair Value Topic"). The Fair Value Topic defines fair value, establishes a framework for measuring fair value in GAAP and expands disclosures about fair value measurements. The Fair Value Topic defines fair value as the price that would be received to sell an asset or paid to transfer a liability in an orderly transaction between market participants. The Fair Value Topic assumes that transactions upon which fair value measurements are based occur in the principal market for the asset or liability being measured. Further, fair value measurements made under the Fair Value Topic exclude transaction costs and are not the result of forced transactions.

The Fair Value Topic creates a fair value hierarchy that classifies fair value measurements based upon the inputs used in valuing the assets or liabilities that are the subject of fair value measurements. The fair value hierarchy gives the highest priority to quoted prices in active markets for identical assets or liabilities and the lowest priority to unobservable inputs, as indicated below.

- Level 1 Inputs: Unadjusted quoted prices in active markets for identical assets or liabilities that the Company can access at the measurement date.
- Level 2 Inputs: Observable inputs other than Level 1 prices. Level 2 inputs include quoted prices for similar assets or liabilities in active markets, quoted prices for identical or similar assets or liabilities in markets that are not active, inputs other than quoted prices that are observable for the asset or liability (e.g., interest rates, yield curves, prepayment speeds, default rates, credit risks, loss severities, etc.), and inputs that are derived from or corroborated by market data, among others. Based on management's understanding of the methodologies used by our pricing service, our applicable investments have been valued in accordance with GAAP valuation principles.
- Level 3 Inputs: Unobservable inputs that reflect an entity's own assumptions about the assumptions that market participants would use in pricing the assets or liabilities. Level 3 inputs include pricing models and discounted cash flow techniques, among others.

#### Fair Value Option

Hilltop has elected to measure substantially all of PrimeLending's mortgage loans held for sale and certain time deposits at fair value under the provisions of the Fair Value Option. Hilltop elected to apply the provisions of the Fair Value Option to these items so that it would have the opportunity to mitigate volatility in reported earnings caused by measuring related assets and liabilities differently without having to apply complex hedge accounting provisions. Hilltop determines the fair value of the financial instruments accounted for under the provisions of the Fair Value Option in compliance with the provisions of the Fair Value Topic of the ASC discussed above.

At December 31, 2012, the aggregate fair value of PrimeLending loans held for sale accounted for under the Fair Value Option was \$1.40 billion, while the unpaid principal balance of those loans was \$1.36 billion. The interest component of fair value is reported as interest income on loans in the accompanying consolidated statements of operations.

Hilltop holds a number of financial instruments that are measured at fair value on a recurring basis, either by the application of Fair Value Option or other authoritative pronouncements. The fair values of those instruments are determined as described below.

Cash and Cash Equivalents — For cash and due from banks and federal funds sold, the carrying amount is a reasonable estimate of fair value.

Available For Sale Securities — Most securities available for sale are reported at fair value using Level 2 inputs. The Company obtains fair value measurements from independent pricing services. As the Company is responsible for the determination of fair value, control processes are designed to ensure that the fair values received from independent pricing services are reasonable and the

valuation techniques and assumptions used appear reasonable and consistent with prevailing market conditions. The fair value measurements consider observable data that may include dealer quotes, market spreads, cash flows, the U.S. Treasury yield curve, live trading levels, trade execution data, market consensus prepayment speeds, credit information and the financial instruments' terms and conditions, among other things. For public common and preferred equity stocks, the determination of fair value uses Level 1 inputs based on observable market transactions. Regarding the note receivable and warrants, the determination of fair value uses Level 3 inputs such as internal or external fund manager valuations based on unobservable inputs including recent filings, operating results, balance sheet stability, growth and other business and market sector fundamentals.

Trading Securities — Trading securities are reported at fair value using Level 2 inputs in the same manner as discussed previously for securities available for sale.

Loans Held for Sale — Mortgage loans held for sale are reported at fair value, as discussed above, using Level 2 inputs that consist of commitments on hand from investors or prevailing market prices. These instruments are held for relatively short periods, typically no more than 30 days. As a result, changes in instrument-specific credit risk are not a significant component of the change in fair value.

**Deposits** — As discussed previously, certain time deposits are reported at fair value by virtue of an election under the provisions of Fair Value Option. Fair values are determined using Level 2 inputs that consist of observable rates paid on instruments of the same tenor in the brokered certificate of deposit market.

**Derivatives** — Derivatives are reported at fair value using Level 2 inputs. PlainsCapital uses dealer quotes to determine the fair value of interest rate swaps used to hedge time deposits. PrimeLending and FSC use dealer quotes to value forward purchase commitments and forward sale commitments, respectively, executed for both hedging and non-hedging purposes. PrimeLending also issues IRLCs to its customers and FSC issues forward purchase commitments to its clients that are valued based on the change in the fair value of the underlying mortgage loan from inception of the IRLC or purchase commitment to the balance sheet date, adjusted for projected loan closing rates. PrimeLending determines the value of the underlying mortgage loan as discussed in "Loans Held for Sale", above. FSC determines the value of the underlying mortgage loan from prices of comparable securities used to value forward sale commitments.

Mortgage servicing asset — The mortgage servicing asset is reported at fair value using Level 3 inputs. Fair value is determined by projecting net servicing cash flows, which are then discounted to estimate the fair value. The fair value of the mortgage servicing asset is impacted by a variety of factors, including prepayment assumptions, discount rates, delinquency rates, contractually specified servicing fees, servicing costs and underlying portfolio characteristics.

The following table presents information regarding financial assets and liabilities measured at fair value on a recurring basis (in thousands).

				December	31, 20	012		
		Level 1 Inputs	<del></del>	Level 2 Inputs		Level 3 Inputs		Total Fair Value
G 1 1 1invlants	\$	725,162	\$		\$		\$	725,162
Cash and cash equivalents	Ψ		•	1,399,174				1,399,174
Loans held for sale				934,676		56,277		990,953
Available for sale securities				90,113		´ <del></del>		90,113
Trading securities				15,697				15,697
Derivative assets				15,057		2,080		2,080
Mortgage servicing asset				1,073				1,073
Time deposits				3,164				3,164
Trading liabilities  Derivative liabilities				1,080				1,080
		•		Decembe	r 31, 2	011		
		Level 1 Inputs		Level 2 Inputs		Level 3 Inputs	_	Total Fair Value
Cash and cash equivalents	\$	578,520 19,022	\$	144,801	\$	60,377	\$	578,520 224,200

The following table includes a rollforward for those financial instruments measured at fair value using Level 3 inputs (in thousands).

					tal Gains or Losses ilized or Unrealized)	
Year ended December 31, 2012 Note receivable and	Balance at Beginning of Period	Purchases	Sales	Included in Net Income (Loss)	Included in Other Comprehensive Income (Loss)	Balance at End of Period
warrants  Mortgage servicing asset  Total	\$ 60,377 <u></u>	\$	\$ <u>\$</u>	\$	\$ (4,100) <del>***</del> (4,100)	\$ 56,277 2,080 \$ 58,357
Year ended December 31, 2011  Note receivable and  warrants  Total	<u>\$</u>	\$ 50,709 \$ 50,709	<u>\$</u>	<u>\$</u>	\$ 9,668 \$ 9,668	\$ 60,377 \$ 60,377
Year ended December 31, 2010 Note receivable and warrants Total	\$ 115 \$ 115	<u>\$</u>	\$ (17) \$ (17)	\$ (101) \$ (101)	\$ 3 \$ 3	<u>\$</u>

All net unrealized gains in the table above are reflected in the accompanying consolidated financial statements. The unrealized gains for the years ended December 31, 2012 and 2011 relate to the securities still held at December 31, 2012. In July 2011, Hilltop made a \$50.0 million term loan to SWS Group, Inc. ("SWS"), and in turn, SWS issued to Hilltop warrants to purchase its common stock. Both the term loan and the warrants are classified as a Level 3 investment.

The SWS term loan cash flow model utilizes yield estimates based on comparable securities in the market. Interest rate is the most significant unobservable input. An increase or decrease in the discount rate would result in an increase or decrease in the fair value measurement of the term loan.

The warrants are valued utilizing a binomial model. SWS common stock price and its related volatility, an unobservable input, are the most significant inputs into the model and, therefore, decreases or increases, respectively, to the stock price would result in a significant change in the fair value measurement of the warrants.

During the year ended December 31, 2010, the Company sold two Level 3 commercial mortgage-backed securities measured at fair value using Level 3 inputs. Realized losses relate to those financial instruments sold by the Company during the year ended December 31, 2010. The Company had no transfers between Levels 1 and 2 during the years ended December 31, 2012, 2011 and 2010.

The following table presents the changes in fair value for instruments that are reported at fair value under an election under the Fair Value Option (in thousands).

	Changes in Fair Value for Assets and Liabilities Reported at Fair Value under Fair Value Option										tion		
		Year Ended December 31, 2012						Year Ended December 31, 2011					
		Gains from e of Loans	I	Other Noninterest Income		Total Changes in Fair Value		nins from of Loans	No	Other ninterest income	Ch	Total nanges in ir Value	
Loans held for sale	\$	(3,297)	\$		\$	(3,297)	\$		\$		\$		
Other assets		190				190							
Time deposits				7		7							

Hilltop also determines the fair value of certain assets and liabilities on a non-recurring basis. In particular, the fair value of all of the assets and liabilities purchased in the PlainsCapital transaction was determined at the acquisition date. In addition, facts and circumstances may dictate a fair value measurement when there is evidence of impairment. Assets and liabilities measured on a non-recurring basis include the items discussed below.

Impaired Loans — As discussed in Note 2, Hilltop reports impaired loans at fair value through allocations of the allowance for loan losses. Hilltop acquired PCI loans with a fair value of \$172.9 million at acquisition. The fair value of PCI loans was determined using Level 3 inputs, including estimates of expected cash flows that incorporated assumptions regarding default rates, loss severity rates assuming default, prepayment speeds and estimated collateral values. At December 31, 2012, the carrying value of PCI loans was \$166.8 million, which is a reasonable estimate of fair value given the short period of time since the acquisition date.

Other Real Estate Owned — Hilltop reports other real estate owned at fair value less estimated cost to sell. Any excess of recorded investment over fair value less cost to sell is charged against the allowance for loan losses when property is initially transferred to other real estate. Subsequent to the initial transfer to other real estate, valuation adjustments are charged against earnings. The Company primarily determines fair value using Level 2 inputs consisting of independent appraisals. At December 31, 2012, the estimated fair value of other real estate owned was \$11.1 million.

The Fair Value of Financial Instruments Subsection of the ASC requires disclosure of the fair value of financial assets and liabilities, including the financial assets and liabilities previously discussed. The methods for determining estimated fair value for financial assets and liabilities measured at fair value on a recurring or non-recurring basis are discussed above. For other financial assets and liabilities, Hilltop utilizes quoted market prices, if available, to estimate the fair value of financial instruments. Because no quoted market prices exist for a significant portion of Hilltop's financial instruments, the fair value of such instruments has been derived based on management's assumptions with respect to future economic conditions, the amount and timing of future cash flows, and estimated discount rates. Different assumptions could significantly affect these estimates. Accordingly, the estimates provided herein do not necessarily indicate amounts which could be realized in a current transaction. Further, as it is management's intent to hold a significant portion of its financial instruments to maturity, it is not probable that the fair values shown below will be realized in a current transaction.

Because of the wide range of permissible valuation techniques and the numerous estimates which must be made, it may be difficult to make reasonable comparisons of Hilltop's fair value information to that of other financial institutions. The aggregate estimated fair value amount should in no way be construed as representative of the underlying value of Hilltop and its subsidiaries.

As noted above, the fair value of all of the assets and liabilities purchased in the PlainsCapital transaction was determined at the acquisition date. Given the relatively short period of time that has elapsed since the acquisition date, the fair value of the financial assets and liabilities shown as of December 31, 2012 is equal to its carrying value in most cases. The following methods and assumptions are typically used in estimating the fair value disclosures for financial instruments:

Loans Held for Sale — Estimated fair values of loans held for sale are based on commitments on hand from investors or prevailing market prices. The carrying amount of mortgage loans held for sale has been adjusted to fair value under the provisions of the Fair Value Option.

Securities — For securities available for sale and trading securities, the carrying amount is a reasonable estimate of fair value.

Loans — The fair value of loans is estimated by discounting the future cash flows using the current rates at which similar loans would be made to borrowers with similar credit ratings and for the same remaining maturities.

Broker-Dealer and Clearing Organization Receivables — The carrying amount approximates their fair value.

Fee Award Receivable — The carrying amount approximates fair value.

**Deposit Liabilities** — The estimated fair value of demand deposits, savings accounts and NOW accounts is the amount payable on demand at the reporting date. The fair value of fixed-maturity certificates of deposit is estimated using the rates currently offered for deposits of similar remaining maturities. The carrying amount for variable-rate certificates of deposit approximates their fair values.

Broker-Dealer and Clearing Organization Payables — The carrying amount approximates their fair value.

**Short-Term Borrowings** — The carrying amounts of federal funds purchased, borrowings under repurchase agreements and other short-term borrowings approximate their fair values.

**Debt** — The fair values are estimated using discounted cash flow analysis based on current incremental borrowing rates for similar types of borrowing arrangements.

The following table presents the carrying values and estimated fair values of financial instruments are shown below (in thousands).

		Estimated Fair Value							
December 31, 2012	Carrying Amount	Level 1 Inputs	Level 2 Inputs	Level 3 Inputs	Total				
Financial assets									
Cash and short-term investments	\$ 725,162	\$ 725,162	\$ —	\$ —	\$ 725,162				
Securities	1,399,944		1,399,944	_	1,399,944				
Loans held for sale	1,081,066		1,081,066		1,081,066				
Loans, net	3,148,987			3,148,987	3,148,987				
Broker-dealer and clearing organization receivables	145,564		145,564	_	145,564				
Fee award receivable	18,467		18,467		18,467				
Cash surrender value of life insurance policies	24,086		24,086		24,086				
Interest rate swaps, interest rate lock commitments	2.,000		24,000		24,000				
("IRLCs") and forward purchase commitments	15,697		15,697		15,697				
Mortgage servicing asset	2,080			2,080	2,080				
Accrued interest receivable	15,185		15,185	2,000	15,185				
Financial liabilities									
Deposits	4,700,461		4,698,848		4,698,848				
Broker-dealer and clearing organization payables	187,990		187,990	<del></del>	187,990				
Other trading liabilities	3,164		3,164		3,164				
Short-term borrowings	728,250		728,250		728,250				
Debt	208,551	<del></del>	217,092		217,092				
Forward purchase commitments	1,080		1,080		1 000				
Accrued interest payable	1,911	<del></del>	,		1,080				
	1,911		1,911		1,911				
December 31, 2011									
Financial assets									
Cash and short-term investments	\$ 578,520	\$ 578,520	\$ —	\$ —	\$ 578,520				
Securities	224,200		224,200		224,200				
Financial liabilities:									
Debt	131,450	··· <u>··</u>	129,989		129,989				

The deferred income amounts arising from unrecognized financial instruments are not significant. These financial instruments also have contractual interest rates at or above current market rates. Therefore, no fair value disclosure is provided for these items.

#### 4. Securities

The amortized cost and fair value of available for sale securities are summarized as follows (in thousands).

	A	mortized Cost		Gross Unrealized Gains		Gross Unrealized Losses		Fair Value
<u>December 31, 2012</u>								
U. S. government agencies:	ø	521 024	\$	1,804	\$	(316)	\$	533,422
Bonds	\$	531,934	Ф	627	Ф	(70)	Ψ	23,581
Residential mortgage-backed securities		23,024		54		(79)		96,049
Collateralized mortgage obligations		96,074				(19)		87,189
Corporate debt securities		79,600		7,589		(2.138)		172,934
States and political subdivisions		175,004		68		(2,138)		1,073
Commercial mortgage-backed securities		1,001		72				20,428
Equity securities		19,289		1,139				20,428 44,160
Note receivable		40,508		3,652				
Warrants		12,068		49		(2.602)		12,117
Totals	<u>\$</u>	978,502	\$	15,054	<u>\$</u>	(2,603)	\$	990,953
<b>December 31, 2011</b>								
U. S. government agencies:	_		•	1 420	Φ	(2)	ď	29,165
Bonds	\$	27,729	\$	1,439	\$	(3)	\$	100,681
Corporate debt securities		93,452		7,406		(177)		
Residential mortgage-backed securities		11,708		944		(10)		12,652
Commercial mortgage-backed securities		2,277		36		(10)		2,303
Equity securities		16,813		2,462		(253)		19,022
Note receivable		38,641				(53)		38,588
Warrants		12,068		9,721	<u> </u>		_	21,789
Totals	\$	202,688	\$	22,008	\$	(496)	\$	224,200

Included within the available for sale equity securities are 1,475,387 shares of SWS common stock. Furthermore, available for sale securities include a senior unsecured loan to SWS in a principal amount of \$50.0 million pursuant to a credit agreement, which loan bears interest of 8.0% per annum, is prepayable by SWS subject to certain conditions after three years, and has a maturity of five years. SWS issued Hilltop warrants to purchase 8,695,652 shares of SWS common stock, \$0.10 par value per share, exercisable at a price of \$5.75 per share subject to anti-dilution adjustments. If the warrants were fully exercised, Hilltop would own 24.6% of SWS.

Information regarding available for sale securities that were in an unrealized loss position is shown in the following tables (dollars in thousands).

U. S. government agencies: Bonds: Unrealized loss for less than	·		Dece	ember 31, 20	12		December 31, 2011		
Unrealized loss for less than twelve months or longer   1			ſ		Unrealized	Number of		Unrealized	
Bonds: Unrealized loss for less than twelve months	U. S. government agencies:	Securities		rair Value	Losses	Securities	Fair Value	Losses	
Twelve months	Bonds:						i		
Unrealized loss for twelve months or longer									
Mortgage-backed:	twelve months	10	6 \$	238,732	\$ 316	2	\$ 1,695	\$ 3	
Mortgage-backed: Unrealized loss for less than twelve months or longer   1   206   2   1,695   3   3   3   5   2   1,695   3   3   3   5   2   1,695   3   3   3   5   2   1,695   3   3   3   5   2   1,695   3   3   3   3   3   3   3   3   3							, ,	,	
Mortgage-backed:   Unrealized loss for tess than twelve months   7   12,279   70	or longer					_			
Mortgage-backed:   Urrealized loss for twelve months		10	6	238,732	316	2	1,695	3	
twelve months or longer									
Unrealized loss for twelve months or longer							·		
Collateralized mortgage obligations: Unrealized loss for less than twelve months or longer   States and political subdivisions: Unrealized loss for twelve months or longer   States and political subdivisions:   States and political	twelve months	•	7	12,279	70		_	_	
Collateralized mortgage obligations:   Unrealized loss for less than twelve months   8   38,887   79									
Collateralized mortgage obligations: Unrealized loss for less than twelve months or longer	or longer		_						
Unrealized loss for less than twelve months or longer	Colleteralized mortgage obligations	·	/	12,279	70			_	
The twelve months   Section   Sect	Unrealized loss for loss than								
Unrealized loss for twelve months or longer			,	20.00					
or longer		8	5	38,887	79	_		<u>-</u>	
States and political subdivisions:   Unrealized loss for twelve months					-				
Corporate debt securities:   Unrealized loss for less than twelve months	or longer			20.007					
Unrealized loss for less than twelve months or longer	Corporate debt securities:	ď	•	38,887	79		_	-	
twelve months									
Unrealized loss for twelve months or longer						-	5.054		
or longer       —       —       5       5,254       177         States and political subdivisions:         Unrealized loss for less than twelve months       224       156,458       2,136       —       —       —         Unrealized loss for twelve months       1       206       2       —       —       —       —         Commercial mortgage-backed securities:       Unrealized loss for less than twelve months       —       1       487       10         Unrealized loss for twelve months or longer       —	Unrealized loss for twelve months		-			3	5,254	177	
States and political subdivisions:   Unrealized loss for less than   twelve months   224   156,458   2,136   -			_						
States and political subdivisions:   Unrealized loss for less than twelve months	<i>C</i>		_				5 25 4	177	
Unrealized loss for less than twelve months or longer	States and political subdivisions:			_		3	3,234	1//	
twelve months       224       156,458       2,136       —       —       —         Unrealized loss for twelve months or longer       1       206       2       —	Unrealized loss for less than								
Unrealized loss for twelve months or longer		224		156 458	2 136				
Commercial mortgage-backed securities:   Unrealized loss for less than   twelve months	Unrealized loss for twelve months			150,150	2,130		<u> </u>		
Commercial mortgage-backed securities:   Unrealized loss for less than   twelve months	or longer	1		206	2.		·		
Commercial mortgage-backed securities:         Unrealized loss for less than       1       487       10         twelve months       -       -       1       487       10         Equity securities:       -       -       1       487       10         Equity securities:       - <td></td> <td>225</td> <td>-</td> <td></td> <td>2.138</td> <td></td> <td></td> <td></td>		225	-		2.138				
twelve months				,	_,				
Unrealized loss for twelve months or longer									
Unrealized loss for twelve months or longer	twelve months					1	487	10	
Equity securities:  Unrealized loss for less than twelve months	Unrealized loss for twelve months					•	107	10	
Equity securities:  Unrealized loss for less than twelve months	or longer								
Unrealized loss for less than twelve months       —       —       38       8,476       253         Unrealized loss for twelve months or longer       —						1	487	10	
twelve months       —       —       38       8,476       253         Unrealized loss for twelve months or longer       —       <									
Unrealized loss for twelve months or longer									
Unrealized loss for twelve months or longer	twelve months					38	8,476	253	
Note receivable:  Unrealized loss for less than  twelve months									
Note receivable:  Unrealized loss for less than  twelve months	or longer								
Unrealized loss for less than twelve months	Note massimulate				_	38	8,476	253	
twelve months									
Unrealized loss for twelve months or longer									
or longer	Linguistra diagram from to the second					1	38,588	53	
Total available for sale:  Unrealized loss for less than  twelve months									
Unrealized loss for less than twelve months	or longer								
Unrealized loss for less than       255       446,356       2,601       47       54,500       496         Unrealized loss for twelve months or longer       1       206       2	Total available for sale:			_		1	38,588	53	
twelve months       255       446,356       2,601       47       54,500       496         Unrealized loss for twelve months or longer       1       206       2									
Unrealized loss for twelve months or longer		255		116 256	2 (2)				
months or longer 1 206 2		255		440,356	2,601	47	54,500	496	
		1		200	•				
<u>230</u> <u>\$ 440,302</u> <u>\$ 2,603</u> <u>47</u> <u>\$ 54,500</u> <u>\$ 496</u>			•						
	•	230	Ф	440,302	<u> 2,603</u>		<b>3</b> 54,500	<del>\$ 496</del>	

During the years ended December 31, 2012 and 2011, the Company did not record any other-than-temporary impairments. During 2010, the Company took other-than-temporary impairments and recognized a loss in earnings of \$0.1 million. While all of the investments are monitored for potential other-than-temporary impairment, our analysis and experience indicate that these investments generally do not present a great risk of other-than-temporary-impairment, as fair value should recover over time. Factors considered in the Company's analysis include the reasons for the unrealized loss position, the severity and duration of the unrealized loss position, credit worthiness, and forecasted performance of the investee. While some of the securities held in the investment portfolio have decreased in value since the date of acquisition, the severity of loss and the duration of the loss position are not believed to be significant enough to warrant other-than-temporary impairment of the securities. The Company does not intend, nor is it likely that the Company will be required to sell these securities before the recovery of the cost basis; and, therefore, management does not believe any other-than-temporary impairments exist at December 31, 2012.

Expected maturities may differ from contractual maturities because certain borrowers may have the right to call or prepay obligations with or without penalties. The amortized cost and fair value of securities, excluding trading and available for sale equity securities, at December 31, 2012, are shown by contractual maturity below (in thousands).

	Amortized Cost	Fair Value
Due in one year or less	\$ 28,357	
Due after one year through five years	132,568	140,906
Due after five years through ten years	39,769	43,455
Due after ten years	638,420	636,899
Duo union son yener manana	839,114	849,822
Mortgage-backed securities	23,024	23,581
Collateralized mortgage obligations	96,074	96,049
Commercial mortgage-backed securities	1,001	
Commercial moregraph	\$ 959,213	\$ 970,525

For the years ended December 31, 2012, 2011, and 2010, Hilltop received proceeds from the sale of securities of \$4.9 million, \$12.9 million, and \$16.7 million, respectively, and realized gross gains of \$0.1 million, \$0.9 million, and \$0.3 million, respectively. Hilltop determines the cost of securities sold by specific identification.

FSC realized net losses from its trading securities portfolio of \$0.3 million during the month ended December 31, 2012. The net losses are recorded as a component of other noninterest income within the consolidated statements of operations.

Securities with a carrying amount of \$635.2 million at December 31, 2012 (with a fair value of \$633.4 million) were pledged to secure public and trust deposits, federal funds purchased and securities sold under agreements to repurchase, and for other purposes as required or permitted by law.

Mortgage-backed securities and collateralized mortgage obligations consist principally of Government National Mortgage Association ("GNMA"), Federal National Mortgage Association ("FNMA") and Federal Home Loan Mortgage Corporation ("FHLMC") pass-through and participation certificates. GNMA securities are guaranteed by the full faith and credit of the United States, while FNMA and FHLMC securities are fully guaranteed by those respective United States government-sponsored agencies, and conditionally guaranteed by the full faith and credit of the United States.

At December 31, 2012 and 2011, NLASCO had on deposit in custody for various state insurance departments investments with carrying values of approximately \$9.3 million and \$8.5 million, respectively.

## 5. Loans and Allowance for Loan Losses

Loans summarized by category at December 31, 2012 are as follows (in thousands). There were no loans at December 31, 2011.

Commercial and industrial	\$ 1,660,293
Real estate	1,184,237
Construction and land development	280,474
Consumer	27,392
Consumor	3,152,396
Allowance for loan losses	(3,409)
Total loans, net of allowance	\$ 3,148,987

PlainsCapital has lending policies in place with the goal of establishing an asset portfolio that will provide a return on stockholders' equity sufficient to maintain capital to assets ratios that meet or exceed established regulatory guidelines. Loans are underwritten with careful consideration of the borrower's financial condition, the specific purpose of the loan, the primary sources of repayment and any collateral pledged to secure the loan.

Underwriting procedures address financial components based on the size or complexity of the credit. The financial components include but are not limited to current and projected global cash flows, shock analysis and/or stress testing, and trends in appropriate balance sheet and statement of operations ratios. Collateral analysis includes a complete description of the collateral, as well as determining values, monitoring requirements, loan to value ratios, concentration risk, appraisal requirements and other information relevant to the collateral being pledged. Guarantor analysis includes liquidity and global cash flow analysis based on the significance the guarantors are expected to serve as secondary repayment sources. PlainsCapital's underwriting standards are governed by adherence to its loan policy. The loan policy provides for specific guidelines by portfolio segment, including commercial and industrial, real estate, construction and land development, and consumer loans. Within each individual portfolio segment, permissible and impermissible loan types are explicitly outlined. Within the loan types, minimum requirements for the underwriting factors listed above are provided.

PlainsCapital maintains a loan review department that reviews credit risk in response to both external and internal factors that potentially impact the performance of either individual loans or the overall loan portfolio. The loan review process reviews the creditworthiness of borrowers and determines compliance with the loan policy. The loan review process complements and reinforces the risk identification and assessment decisions made by lenders and credit personnel. Results of these reviews are presented to management and the Bank's Board of Directors.

Impaired loans exhibit a clear indication that the borrower's cash flow may not be sufficient to meet principal and interest payments, which is generally when a loan is 90 days past due unless the asset is both well secured and in the process of collection. Impaired loans include non-accrual loans, troubled debt restructurings ("TDRs"), PCI loans and partially charged-off loans.

PCI loans at December 31, 2012 are summarized by class in the following table (in thousands). There were no impaired loans at December 31, 2012 other than PCI loans. There were no impaired loans at December 31, 2011.

	C	Unpaid ontractual cipal Balance	 onaccretable Difference	A	Accretable Yield	Total Recorded Investment		
Commercial and industrial:					-			
Secured	\$	91,633	\$ 24,982	\$	6,114	\$	67,967	
Unsecured		12,198	8,707		472		3,419	
Real estate:			-				,	
Secured by commercial properties		66,736	15,816		7,294		55,519	
Secured by residential properties		8,690	2,251		557		6,728	
Construction and land development:		ŕ	,				0,120	
Residential construction loans		14,787	2.903		1,165		11,776	
Commercial construction loans and land			_,		1,100		11,770	
development		28,538	6,703		1,942		21,294	
Consumer		92	16		9		77	
	\$	222,674	\$ 61,378	\$	17,553	\$	166,780	

Interest income recorded on accruing impaired loans was \$0.9 million for the month ended December 31, 2012. Interest income recorded on non-accrual loans in 2012 was nominal. At December 31, 2012, PlainsCapital had no unadvanced commitments to borrowers whose loans have been restructured in troubled debt restructurings.

Non-accrual loans at December 31, 2012, were \$1.8 million, all of which were real estate loans secured by residential properties that are classified as held for sale and carried at fair value. All PCI loans are considered to be performing due to the application of the accretion method. There were no non-accrual loans at December 31, 2011.

PlainsCapital classifies loan modifications as TDRs when it concludes that it has both granted a concession to a debtor and that the debtor is experiencing financial difficulties. Loan modifications are typically structured to create affordable payments for the debtor and can be achieved in a variety of ways. PlainsCapital modifies loans by reducing interest rates and/or lengthening loan amortization schedules. PlainsCapital also reconfigures a single loan into two or more loans ("A/B Note"). The typical A/B Note restructure results in a "bad" loan which is charged off and a "good" loan or loans the terms of which comply with the Bank's customary underwriting policies. The debt charged off on the "bad" loan is not forgiven to the debtor.

No acquired performing loans or loans originated subsequent to the acquisition date have been modified in a TDR.

An analysis of the aging of PlainsCapital's loan portfolio at December 31, 2012 is shown in the following table (in thousands).

	 ns Past Due 3-89 Days	 s Past Due ys or More	Past	Total Due Loans	_	Current Loans	 Total Loans	CCRUING LOANS Past Due Days or More
Commercial and industrial:  Secured  Unsecured	\$ 12,858 3	\$ 7,175	\$	20,033	\$	1,531,499 108,758	\$ 1,551,532 108,761	\$ 2,000
Real estate: Secured by commercial		·						
properties Secured by residential	2,616	2,406		5,022		980,988	986,010	
properties  Construction and land development:	3,075	199		3,274		194,953	198,227	. —
Residential construction loans Commercial construction loans and land	156	2,435		2,591		99,825	102,416	
development	696	2,374		3,070		174,988	178,058	
Consumer	\$ 84 19,488	\$ 14,589	\$	84 34,077	\$	27,308 3,118,319	\$ 27,392 3,152,396	\$ 2,000

Management tracks credit quality trends on a quarterly basis related to: (i) past due levels, (ii) non-performing asset levels, (iii) classified loan levels, (iv) net charge-offs, and (v) general economic conditions in the state and local markets.

PlainsCapital utilizes a risk grading matrix to assign a risk grade to each of the loans in its portfolio. A risk rating is assigned based on an assessment of the borrower's management, collateral position, financial capacity, and economic factors. The general characteristics of the various risk grades are described below.

Pass— "Pass" loans present a range of acceptable risks to the Bank. Loans that would be considered virtually risk-free are rated Pass—low risk. Loans that exhibit sound standards based on the grading factors above and present a reasonable risk to the Bank are rated Pass—normal risk. Loans that exhibit a minor weakness in one or more of the grading criteria but still present an acceptable risk to the Bank are rated Pass—high risk. Pass—high risk loans include PCI loans that are currently performing.

Special Mention— A "Special Mention" asset has potential weaknesses that deserve management's close attention. If left uncorrected, these potential weaknesses may result in a deterioration of the repayment prospects for the asset and weaken the Bank's credit position at some future date. Special Mention assets are not adversely classified and do not expose the Bank to sufficient risk to require adverse classification.

Substandard— "Substandard" loans are inadequately protected by the current sound worth and paying capacity of the obligor or the collateral pledged, if any. Loans so classified must have a well-defined weakness or weaknesses that jeopardize the liquidation of the debt. They are characterized by the distinct possibility that the Bank will sustain some loss if the deficiencies are not corrected. Many substandard loans are considered impaired.

The following table presents the internal risk grades of loans, as previously described, in the portfolio at December 31, 2012 by class (in thousands).

	Pass		Special Mention		Substandard			Total
Commercial and industrial:								
Secured	\$	1,525,144	\$	4,662	\$	21,726	\$	1,551,532
Unsecured		106,691		200	-	1,870	*	108,761
Real estate:		,				1,070		100,701
Secured by commercial properties		970,525		370		15,115		986,010
Secured by residential properties		194,667				3,560		198,227
Construction and land development:		ŕ				2,200		170,227
Residential construction loans		98,021		_		4,395		102,416
Commercial construction loans and land		, ,,,=1				1,555		102,410
development		171,806		3,482		2,770		178,058
Consumer		27,392				_,,,,		27,392
	\$	3,094,246	•	8.714	•	49,436	<u> </u>	
	<u> </u>	3,077,270	Ψ	0,714	<u> </u>	49,430	<u> </u>	3,152,396

The allowance for loan losses is a reserve established through a provision for loan losses charged to expense, which represents management's best estimate of probable losses inherent in the existing portfolio of loans. Management has responsibility for determining the level of the allowance for loan losses, subject to review by the Audit Committee of our Board of Directors and the Directors' Loan Review Committee of the Bank's Board of Directors.

It is management's responsibility at the end of each quarter, or more frequently as deemed necessary, to analyze the level of the allowance for loan losses to ensure that it is appropriate for the estimated credit losses in the portfolio consistent with the Interagency Policy Statement on the Allowance for Loan and Lease Losses and the Receivables and Contingencies Topics of the ASC. Estimated credit losses are the probable current amount of loans that the Company will be unable to collect given facts and circumstances as of the evaluation date. When management determines that a loan or portion thereof, is uncollectible, the loan, or portion thereof, is charged off against the allowance for loan losses. Any subsequent recovery of charged-off loans is added back to the allowance for loan losses. As a result of the Merger on November 30, 2012, PlainsCapital's loan portfolio is now designated into two populations, acquired and originated loans. The allowance for loan losses is calculated separately for the purchased and originated loans.

#### Originated Loans

The Company has developed a methodology that seeks to determine an allowance within the scope of the Receivables and Contingencies Topics of the ASC. Each of the loans that has been determined to be impaired is within the scope of the Receivables Topic and is individually evaluated for impairment using one of three impairment measurement methods as of the evaluation date: (1) the present value of expected future discounted cash flows on the loan, (2) the loan's observable market price, or (3) the fair value of the collateral if the loan is collateral dependent. Specific reserves are provided in our estimate of the allowance based on the measurement of impairment under these three methods, except for collateral dependent loans, which require the fair value method. All non-impaired loans are within the scope of the Contingencies Topic. Estimates of loss for the Contingencies Topic are calculated based on historical loss experience by loan portfolio segment adjusted for changes in trends, conditions, and other relevant factors that affect repayment of loans as of the evaluation date. While historical loss experience provides a reasonable starting point for the analysis, historical losses, or recent trends in losses, are not the sole basis upon which to determine the appropriate level for the allowance for loan losses. Management considers recent qualitative or environmental factors that are likely to cause estimated credit losses associated with the existing portfolio to differ from historical loss experience, including but not limited to: changes in lending policies and procedures; changes in underwriting standards; changes in economic and business conditions and developments that affect the collectibility of the portfolio; the condition of various market segments; changes in the nature and volume of the portfolio and in the terms of loans; changes in lending management and staff; changes in the volume and severity of past due loans, the volume of non-accrual loans, and the volume and severity of adversely classified or graded loans; changes in the loan review system; changes in the value of underlying collateral for collateral-dependent loans; and any concentrations of credit and changes in the level of such concentrations.

The loan review program is designed to identify and monitor problem loans by maintaining a credit grading process, ensuring that timely and appropriate changes are made to the loans with assigned risk grades and coordinating the delivery of the information necessary to assess the appropriateness of the allowance for loan losses. Loans are evaluated for impairment when: (i) payments on the loan are delayed, typically by 90 days or more (unless the loan is both well secured and in the process of collection), (ii) the loan becomes classified, (iii) the loan is being reviewed in the normal course of the loan review scope, or (iv) the loan is identified by the servicing officer as a problem.

Homogenous loans, such as consumer installment loans, residential mortgage loans and home equity loans, are not individually reviewed and are generally risk graded at the same levels. The risk grade and reserves are established for each homogenous pool of loans based on the expected net charge-offs from current trends in delinquencies, losses or historical experience and general economic conditions. At December 31, 2012, there were no material delinquencies in these types of loans.

#### Purchased Loans

Purchased loans acquired in a business combination are recorded at their estimated fair value on their purchase date and with no carryover of the related allowance for loan losses. Performing acquired loans are subsequently evaluated for any required allowance at each reporting date. An allowance for loan losses is calculated using a methodology similar to that described above for originated loans. The allowance as determined for each loan is compared to the remaining fair value discount for that loan. If greater, the excess is recognized as an addition to the allowance through a provision for loan losses. If less than the discount, no additional allowance is recorded. Charge-offs and losses first reduce any remaining fair value discount for the loan and once the discount is depleted, losses are applied against the allowance established for that loan.

For impaired acquired loans, cash flows expected to be collected are recast at each reporting date for each loan. These evaluations require the continued use and updating of key assumptions and estimates such as default rates, loss severity given default and prepayment speed assumptions, similar to those used for the initial fair value estimate. Management judgment must be applied in developing these assumptions. If expected cash flows for a loan decreases, an increase in the allowance for loan losses is made through a charge to the provision for loan losses. If expected cash flows for a loan increase, any previously established allowance for loan losses is reversed and any remaining difference increases the accretable yield which will be taken into income over the remaining life of the loan.

The allowance is subject to regulatory examinations and determinations as to appropriateness, which may take into account such factors as the methodology used to calculate the allowance and the size of the allowance.

Changes in the allowance for loan losses for the month ended December 31, 2012, distributed by portfolio segment, are shown below (in thousands). There was no allowance for loan losses at December 31, 2011.

	nercial and dustrial	Re	al Estate	 ection and evelopment	Con	sumer	 Total
Balance, December 1, 2012	\$ 	\$		\$ _	\$	_	\$ 
Provision charged to operations	2,236		977	582		5	3,800
Loans charged off	(391)					_	(391)
Recoveries on charged off loans				 			 
Balance, end of year	\$ 1,845	\$	977	\$ 582	\$	5	\$ 3,409

At December 31, 2012, the loan portfolio was distributed by portfolio segment and impairment methodology as shown below (in thousands). There was no allowance for loan losses at December 31, 2011.

	Co	mmercial and Industrial	1	Real Estate	 onstruction and nd Development	_	Consumer	 Total
Acquired Loans:  Loans individually evaluated for impairment	\$	71,386	\$	62,247	\$ 33,070	\$	77	\$ 166,780
Loans collectively evaluated for impairment	\$	1,492,072 1,563,458	\$	1,031,379 1,093,626	\$ 235,777 268,847	\$	25,061 25,138	\$ 2,784,289 2,951,069
Originated Loans: Loans individually evaluated for impairment	\$	· <u>-</u>	\$	_	\$ _	\$		\$ _
Loans collectively evaluated for impairment	\$	96,835 96,835	\$	90,611	\$ 11,627 11,627	\$	2,254 2,254	\$ 201,327 201,327
Total Loans:  Loans individually evaluated for impairment	\$	71,386	\$	62,247	\$ 33,070	\$	77	\$ 166,780
Loans collectively evaluated for impairment	\$	1,588,907 1,660,293	\$	1,121,990 1,184,237	\$ 247,404 280,474	\$	27,315 27,392	\$ 2,985,616 3,152,396

At December 31, 2012, the allowance for loan losses was distributed by portfolio segment and impairment methodology as shown below (in thousands). There was no allowance for loan losses at December 31, 2011.

	Commercial and Industrial	Real Estate	Construction and Land Development	Consumer	Total
Acquired Loans:					
Loans individually evaluated for impairment  Loans collectively evaluated for	\$ —	\$ —	\$	\$ —	\$ —
impairment					
	\$	\$	\$	\$	\$
Originated Loans:					<del>-</del>
Loans individually evaluated for impairment	\$ —	¢	¢	¢	¢
Loans collectively evaluated for	Ψ	<b>J</b>	<b>J</b> —	<b>5</b> —	<b>&gt;</b> —
impairment	1,845	977	582	5	3,409
Tatali	\$ 1,845	<u>\$ 977</u>	\$ 582	\$ 5	\$ 3,409
Total Loans:					
Loans individually evaluated for impairment  Loans collectively evaluated for	\$ —	<b>\$</b> —	\$ —	\$	\$
impairment	1,845	977	582	5	2 400
<u>F</u>	\$ 1,845	\$ 977		<u>5</u>	3,409
	ψ 1,043	φ 9//	<u>\$ 582</u>	3 3	\$ 3,409

### 6. Cash and Due from Banks

Cash and due from banks consisted of the following (in thousands).

	December 31,					
		2012		2011		
Cash on hand	\$	18,903	\$			
Clearings and collection items		95,424		_		
Deposits at Federal Reserve Bank		312,667				
Deposits at Federal Home Loan Bank		1,499				
Deposits in FDIC-insured institutions		292,248		578,520		
	\$	720,741	\$	578,520		

The amounts above include interest-bearing deposits of \$581.2 million and \$567.5 million at December 31, 2012 and 2011, respectively. Cash on hand and deposits at the Federal Reserve Bank satisfy regulatory reserve requirements at December 31, 2012.

#### 7. Premises and Equipment

The components of premises and equipment are summarized as follows (in thousands).

	December 31,				
		2012		2011	
Land and premises	\$	48,902	\$		
Furniture and equipment		66,182		3,213 •	
	,	115,084		3,213	
Less accumulated depreciation and amortization		(3,703)		(1,085)	
	\$	111,381	\$	2,128	

The amounts shown above include assets recorded under capital leases of \$7.7 million, net of accumulated amortization of \$0.1 million at December 31, 2012. There were no assets recorded under capital leases at December 31, 2011.

Occupancy expense was reduced by rental income of \$0.1 million in 2012. Depreciation and amortization expense on premises and equipment, which includes amortization of capital leases, amounted to \$1.9 million, \$1.7 million and \$1.8 million in 2012, 2011 and 2010, respectively.

#### 8. Goodwill and Other Intangible Assets

The carrying amount of goodwill was \$253.8 million and \$24.0 million at December 31, 2012 and 2011, respectively. As discussed in Note 2 to the consolidated financial statements, the Company recorded \$230.1 million of goodwill during 2012 in connection with its acquisition of PlainsCapital. A summary of the activity in goodwill during 2012 is as follows (in thousands).

Balance, beginning of year	\$ 23,988
Goodwill from PlainsCapital acquisition	230,073
Other	 (291)
Balance, end of year	\$ 253,770

Included within other intangible assets of \$77.7 million and \$9.1 million at December 31, 2012 and 2011, respectively, is an indefinite lived intangible asset with an estimated fair value of \$3.0 million related to state licenses acquired as a part of the NLASCO acquisition in January 2007.

The Company tests goodwill and other intangible assets having an indefinite useful life for impairment on an annual basis, or more often if events or circumstances indicate there may be impairment. Goodwill impairment testing is performed at the reporting unit level, which is one level below an operating segment. Goodwill is assigned to reporting units at the date the goodwill is initially recorded. Once goodwill has been assigned to reporting units, it no longer retains its association with a particular acquisition, and all of the activities within a reporting unit, whether acquired or internally generated, are available to support the value of the goodwill. Prior to the acquisition of PlainsCapital on November 30, 2012, management determined that it had two reporting units, the parent (the holding company) and insurance. The acquisition of PlainsCapital has resulted in the addition of the banking, mortgage origination and financial advisory reporting units at December 31, 2012. The Company performs required annual impairment tests of its goodwill and other intangible assets as of December 31st for its insurance reporting unit, while the acquired banking, mortgage origination and financial advisory reporting units will be tested for impairment annually as of October 1st.

The goodwill impairment analysis is a two-step test. The first step, used to identify potential impairment, involves comparing each reporting unit's estimated fair value to its carrying value, including goodwill. If the estimated fair value of a reporting unit exceeds its carrying value, goodwill is considered not to be impaired. If the carrying value exceeds estimated fair value, there is an indication of potential impairment and the second step is performed to measure the amount of impairment. The Company has estimated fair values of reporting units based on both a market and income approach using historic, normalized actual and forecast results.

The second step involves calculating an implied fair value of goodwill for each reporting unit for which the first step indicated impairment. The implied fair value of goodwill is determined in a manner similar to the amount of goodwill calculated in a business combination, by measuring the excess of the estimated fair value of the reporting unit, as determined in the first step, over the aggregate estimated fair values of the individual assets, liabilities and identifiable intangibles as if the reporting unit was being acquired in a business combination. If the implied fair value of goodwill exceeds the carrying value of goodwill assigned to the reporting unit, there is no impairment. If the carrying value of goodwill assigned to a reporting unit exceeds the implied fair value of the goodwill, an impairment charge is recorded for the excess. An impairment loss cannot exceed the carrying value of goodwill assigned to a reporting unit, and the loss establishes a new basis in the goodwill. Subsequent reversal of goodwill impairment losses is not permitted.

At December 31, 2012, the Company determined that the estimated fair value of the insurance reporting unit exceeded its carrying value and therefore the second step as described above was not performed. Based on this evaluation, the Company concluded that the goodwill and other identifiable intangible assets were fully realizable at December 31, 2012.

The Company's evaluation includes multiple assumptions, including estimated discounted cash flows and other estimates that may change over time. If future discounted cash flows become less than those projected by the Company, future impairment charges may become necessary that could have a materially adverse impact on the Company's results of operations and financial condition. As quoted market prices in active stock markets are relevant evidence of fair value, a significant decline in the Company's common stock trading price may indicate an impairment of goodwill.

The carrying value of intangible assets subject to amortization was as follows (in thousands).

December 31, 2012	Iı	Gross ntangible Assets	 cumulated nortization	;	Net Intangible Assets
Core deposits	\$	34,500	\$ (452)	\$	34,048
Trademarks and trade names		20,000	(1,487)		18,513
Noncompete agreements		11,650	(192)		11,458
Customer contracts and relationships		14,100	(4,515)		9,585
Agent relationships		3,600	(2,466)		1,134
Technology		1,500	(1,500)		_
	\$	85,350	\$ (10,612)	\$	74,738

December 31, 2011	1	Gross ntangible Assets	 cumulated ortization	Net ntangible Assets
Customer relationships	\$	6,100	\$ (3,858)	\$ 2,242
Agent relationships		3,600	(2,146)	1,454
Trade names		3,500	(1,147)	2,353
Technology		1,500	(1,475)	25
	\$	14,700	\$ (8,626)	\$ 6,074

Other intangible assets are amortized over their estimated lives, which range from 3 to 15 years. Certain intangibles, including core deposits and customer contracts and relationships, are being amortized on an accelerated basis over periods ranging from 8 to 12 years. Amortization expense related to intangible assets for the years ended December 31, 2012, 2011 and 2010 was \$2.0 million, \$1.5 million and \$1.6 million, respectively.

The estimated aggregate future amortization expense for intangible assets at December 31, 2012 is as follows (in thousands).

2013	\$ 10,801
2014	10,116
2015	9,430
2016	8,655
2017	6,981
Thereafter	28,755
	\$ 74,738

#### 9. Deposits

Deposits at December 31, 2012 are summarized as follows (in thousands). There were no deposits at December 31, 2011.

Noninterest-bearing demand	\$ 323,367
NOW accounts	106,562
Money market	2,357,109
Brokered - money market	263,193
Demand	75,308
Savings	180,367
Time	1,175,432
Brokered - time	219,123
	\$ 4,700,461

At December 31, 2012, the scheduled maturities of interest-bearing time deposits are as follows (in thousands).

2013	\$ 1,029,678
2014	225,452
2015	60,977
2016	35,523
2017	 42,925
	\$ 1,394,555

No interest-bearing time deposits mature after 2017.

#### 10. Short-term Borrowings

Short-term borrowings at December 31, 2012 are summarized as follows (in thousands). There were no short-term borrowings at December 31, 2011.

Federal funds purchased	\$ 269,625
Securities sold under agreements to repurchase	85,725
Federal Home Loan Bank (FHLB) notes	250,000
Short-term bank loans	122,900
<del>.</del>	\$ 728,250

Federal funds purchased and securities sold under agreements to repurchase generally mature daily, on demand, or on some other short-term basis. The Bank and FSC execute transactions to sell securities under agreements to repurchase with both customers and broker-dealers. Securities involved in these transactions are held by the Bank, FSC or the dealer.

Information concerning federal funds purchased and securities sold under agreements to repurchase for the month ended December 31, 2012, is shown in the following table (dollars in thousands).

Average balance during the period	\$ 277,470
Average interest rate during the period	0.25%
Maximum month-end balance during the period	\$ 355,351
Average interest rate at end of year	0.22%
Securities underlying the agreements at end of year	
Carrying value	\$ 122,153
Estimated fair value	\$ 122,435

FHLB notes mature over terms not exceeding 365 days and are collateralized by FHLB Dallas stock, nonspecified real estate loans and certain specific commercial real estate loans. At December 31, 2012, the Bank had available collateral of \$1.5 billion, substantially all of which was blanket collateral. Other information regarding FHLB notes for the month ended December 31, 2012, is shown in the following table (dollars in thousands).

Average balance during the period	\$ 301,613
Average interest rate during the period	0.14%
Maximum month-end balance during the period	\$ 250,000
Average interest rate at end of year	0.07%

FSC uses short-term bank loans periodically to finance securities owned, customers' margin accounts and underwriting activities. Interest on the borrowings varies with the federal funds rate. The weighted average interest rate on the borrowings at December 31, 2012 was 1.16%.

#### 11. Notes Payable

Notes payable consisted of the following (in thousands).

	December 31,			
		2012		2011
Senior exchangeable notes due 2025, 7.50% per annum	\$	83,950	\$	83,950
NLIC note payable due May 2033, three-month LIBOR plus 4.10%		10.000		10,000
(4.41% at December 31, 2012) with interest payable quarterly		10,000		10,000
(4.36% at December 31, 2012) with interest payable quarterly		10,000		10,000
ASIC note payable due April 2034, three-month LIBOR plus 4.05%		7.500		7.500
(4.36% at December 31, 2012) with interest payable quarterly		7,500		7,500
First Southwest nonrecourse notes, due January 2035 with interest payable quarterly		10,089		
Insurance company note payable due March 2035, three-month LIBOR				
plus 3.40% (3.71% at December 31, 2012) with interest payable quarterly		20,000		20,000
	\$	141,539	\$	131,450

### Senior Exchangeable Notes Due 2025

In August 2005, our Operating Partnership ("OP") issued \$96.6 million aggregate principal amount of 7.50% senior exchangeable notes due 2025 to qualified institutional buyers in a private transaction. At December 31, 2012, \$84.0 million were outstanding. The notes are senior unsecured obligations of the OP and are exchangeable, at the option of the holders, into shares of Hilltop common stock at an initial exchange rate of 69.8812 shares per \$1,000 principal amount of the notes (equal to an initial exchange price of approximately \$14.31 per share), subject to adjustment and, in the event of specified corporate transactions involving Hilltop or the OP, an additional make-whole premium. Upon exchange, the OP has the option to deliver, in lieu of shares of common stock, cash or a combination of cash and shares of common stock. The notes are treated as a combined instrument and not bifurcated to separately account for any embedded derivative instruments principally because, in accordance with ASC 815, *Derivatives and Hedging*, (i) the conversion feature is indexed to Hilltop's common stock and would be classified in stockholders' equity if it were a freestanding derivative and (ii) the put and call option features are clearly and closely related to the notes at fixed conversion amounts.

According to the terms of the notes, their initial exchange rate is adjusted for certain events, including the issuance to all holders of Hilltop common stock of rights entitling them to purchase Hilltop common stock at less than their current market price. Accordingly, as a result of a rights offering in January 2007, in which all holders of Hilltop common stock were offered the right to purchase shares at \$8.00 per share, the initial exchange rate of the notes was adjusted to 73.95 shares per \$1,000 principal amount of the notes (equal to an initial exchange rate of \$13.52 per share).

Prior to August 20, 2015, the notes are not redeemable at the option of the OP. After August 20, 2015, the OP may redeem all or a portion of the notes at a redemption price equal to the principal amount plus accrued and unpaid interest, if any, on the notes, if the closing price of Hilltop common stock has exceeded 130% of the exchange price for at least 20 trading days in any consecutive 30-trading day period.

Holders of the notes may require the OP to repurchase all or a portion of the notes at a purchase price equal to the principal amount plus accrued and unpaid interest, if any, on the notes on each of August 15, 2010, August 15, 2015, and August 15, 2020, or after the occurrence of certain corporate transactions involving Hilltop or the OP. No Senior Notes were tendered to the Company prior to the expiration of the Put Right Purchase Offer, August 15, 2010.

In November 2011, NLASCO purchased \$6.9 million, par value, of the Hilltop senior exchangeable notes in open market transactions at an average cost of 107.26.

#### **Notes Payable**

The NLIC and ASIC notes payable to unaffiliated companies are each subordinated in right of payment to all policy claims and other indebtedness of NLIC and ASIC, respectively. Further, all payments of principal and interest require the prior approval of the Insurance Commissioner of the State of Texas and are only payable to the extent that the statutory surplus of NLIC exceeds \$30 million and ASIC exceeds \$15 million.

The NLIC, ASIC and Insurance Company loan agreements relating to the notes payable contain various covenants pertaining to limitations on additional debt, dividends, officer and director compensation, and minimum capital requirements. The Company was in compliance with the covenants at December 31, 2012.

NLASCO has entered into an indenture relating to the NLIC, ASIC and Insurance Company notes payable which provides that (i) if a person or group becomes the beneficial owner directly or indirectly of 50% or more of its equity securities and (ii) if NLASCO's ratings are downgraded by a nationally recognized statistical rating organization (as defined in the Securities Exchange Act of 1934, as amended, or the Exchange Act), then each holder of the notes governed by such indenture has the right to require that NLASCO purchase such holder's notes in whole or in part at a price equal to 100% of the outstanding principal amount.

#### First Southwest Nonrecourse Notes

In 2005, First Southwest participated in a monetization of future cash flows from the Fee Award totaling \$95.3 million from several tobacco companies owed to a law firm under a settlement agreement. In connection with the transaction, a special purpose entity that is consolidated with First Southwest issued \$30.3 million of nonrecourse notes to finance the purchase of the Fee Award, to establish a reserve account and to fund issuance costs. Cash flows from the settlement are the sole source of payment for the notes. The notes carry an interest rate of 8.58% that can increase to 10.08% under certain credit conditions.

### **Insurance Company Line of Credit**

Our insurance subsidiary has a line of credit with a financial institution which allows for borrowings by NLASCO of up to \$5.0 million and is collateralized by substantially all of NLASCO's assets. The line of credit bears interest equal to a base rate plus 3.75% (4.51% at December 31, 2012), which is due quarterly. This line is scheduled to mature in October 2013. There was no activity for the year ended December 31, 2012, nor was there an outstanding balance payable at December 31, 2012.

### **Notes Payable Principal Maturities**

Notes payable outstanding at December 31, 2012 of \$141.5 million have scheduled maturities of 2025 and thereafter.

#### 12. Junior Subordinated Debentures and Trust Preferred Securities

PlainsCapital has four statutory Trusts, three of which were formed under the laws of the state of Connecticut and the fourth, PCC Statutory Trust IV, which was formed under the laws of the state of Delaware. The Trusts were created for the sole purpose of issuing and selling preferred securities and common securities, using the resulting proceeds to acquire junior subordinated debentures issued by PlainsCapital (the "Debentures"). Accordingly, the Debentures are the sole assets of the Trusts, and payments under the Debentures are the sole revenue of the Trusts. All of the common securities are owned by PlainsCapital; however, PlainsCapital is not the primary beneficiary of the Trusts. Accordingly, the Trusts are not included in PlainsCapital's consolidated financial statements.

The Trusts have issued \$65,000,000 of floating rate preferred securities and \$2,012,000 of common securities and have invested the proceeds from the securities in floating rate Debentures of PlainsCapital. Information regarding the PlainsCapital Debentures is shown in the following table (in thousands).

Investor	Issue Date	 Amount
PCC Statutory Trust I	July 31, 2001	\$ 18,042
PCC Statutory Trust II	March 26, 2003	\$ 18,042
PCC Statutory Trust III	September 17, 2003	\$ 15,464
PCC Statutory Trust IV	February 22, 2008	\$ 15,464

The stated term of the Debentures is 30 years with interest payable quarterly. The rate on the Debentures, which resets quarterly, is 3-month LIBOR plus an average spread of 3.22%. The total average interest rate at December 31, 2012 was 3.53%. The term, rate and other features of the preferred securities are the same as the Debentures. PlainsCapital's obligations under the Debentures and related documents, taken together, constitute a full and unconditional guarantee of the Trust's obligations under the preferred securities.

#### 13. Income Taxes

The significant components of the income tax provision (benefit) are as follows (in thousands).

	Year Ended December 31,					
		2012		2011		2010
Current: FederalState	\$	4,346 935	\$	(966)	\$	(538) (587)
		5,281		(966)		(1,125)
Deferred: Federal State	<del></del>	(5,649) (777) (6,426) (1,145)	\$	(4,043) ————————————————————————————————————	\$	118 ———————————————————————————————————

The income tax benefit differs from the amount that would be computed by applying the statutory Federal income tax rate of 35% to loss before income taxes as a result of the following (in thousands).

	Year Ended Decembe					iber 31,			
		2012		2011	2010				
Computed tax at federal statutory rate	\$	(2,185)	\$	(4,039)	\$	(544)			
Tax effect of:		```				` '			
Life insurance		(18)		_					
Tax-exempt income, net		(151)		_					
State income taxes		103				(587)			
Nondeductible expenses		352		(970)		124			
Nondeductible transaction costs		1,151		_					
Minority interest		(174)		_		_			
Prior year return to provision adjustment		(150)		_					
Other		(73)		<u> </u>					
	\$	(1,145)	\$	(5,009)	\$	(1,007)			

The components of the tax effects of temporary differences that give rise to the net deferred tax asset included in other assets within the consolidated balance sheets are as follows (in thousands).

	December 31,			
		2012		2011
Deferred tax assets:				
Net operating loss carryforward	\$	16,377	\$	19,598
Purchase accounting adjustment - loans		50,752		_
Allowance for loan losses		1,235		_
Compensation and benefits		15,246		
Indemnification agreements		8,242		
Losses and LAE discounting		505		482
Unearned premiums		5,682		5,424
Non-accrual loan interest		1,497		_
Partnership investments		1,050		_
Foreclosed property		3,701		_
AMT credit carryforwards		769		769
Other		3,413		1,095
		108,469		27,368
Deferred tax liabilities:				
Premises and equipment		10,109		
Intangible assets		30,068		3,684
Derivatives		12,213		· · · · · · · ·
Net other comprehensive income		4,337		
Deferred policy acquisition costs		6,934		6,714
Securities		8,665		8,616
Other		3,110		
		75,436		19,014
Net deferred tax asset	\$	33,033	\$	8,354

The Company has no valuation allowance on its deferred tax assets at December 31, 2012 and 2011. In assessing the realization of deferred tax assets, management considered whether it was more likely than not that some portion or all of the deferred tax assets will not be realized. The Company is required to assess whether a valuation allowance should be established against the Company's net deferred tax assets based on the consideration of all available evidence using a more likely than not standard. In making such judgments, significant weight is given to evidence that can be objectively verified. In assessing the Company's ability to support the realizability of its deferred tax assets, management considered both positive and negative evidence, including our cumulative pre-tax loss position since the quarter ending December 31, 2009, less any abnormal occurrences during that period, as well as future taxable income and reversals of existing taxable temporary differences. The Company expects to realize our current deferred tax assets through the implementation of certain tax planning strategies surrounding the acquisition of PlainsCapital, core earnings, and reversal of timing differences. Therefore, the Company concluded there was sufficient positive evidence to outweigh the negative evidence of the prior year cumulative losses.

At December 31, 2012, the Company had net operating loss carryforwards for Federal income tax purposes of \$46.8 million and \$50.4 million for regular income tax and alternative minimum tax, respectively. Substantially all net operating loss carryforwards are subject to separate return limitations on their usage. These net operating loss carry-forwards expire in 2023 and later years. The net operating loss carry-forwards for alternative minimum Federal income taxes generally are limited to offsetting 90% of the alternative minimum taxable earnings for a taxable year.

GAAP requires the measurement of uncertain tax positions. Uncertain tax positions are the difference between a tax position taken, or expected to be taken in a tax return, and the benefit recognized for accounting purposes. There were no uncertain tax positions at December 31, 2012 and 2011. However, as a result of the resolution and the expiration of the statute of limitations on certain prior period state tax audits with associated uncertain tax positions, the Company recognized tax benefits of \$1.0 million and \$0.2 million during the years ended December 31, 2011 and 2010, respectively. The Company does not anticipate any significant liabilities for uncertain tax positions to arise in the next twelve months.

Hilltop files income tax returns in U.S. federal and several U.S. state jurisdictions. The Company is subject to tax audits in numerous jurisdictions in the U.S. until the applicable statute of limitation expire. Excluding those entities acquired as a part of the PlainsCapital Merger, Hilltop has been examined by U.S. tax authorities for U.S. federal income tax years prior to 2010, and is under no federal or state tax audits at December 31, 2012. PlainsCapital has been examined by U.S. tax authorities for U.S. federal income tax years prior to 2010, and is under no federal or state tax audits at December 31, 2012.

#### 14. Employee Benefits

Hilltop and its subsidiaries have benefit plans that provide for elective deferrals by employees under Section 401(k) of the Internal Revenue Code. Employee contributions are determined by the level of employee participation and related salary levels per Internal Revenue Service regulations. Hilltop and its subsidiaries match a portion of employee contributions to the plan based on entity-specific factors including the level of normal operating earnings and the amount of eligible employees' contributions and salaries. The amount charged to operating expense for this matching contribution totaled \$0.7 million in 2012, \$0.2 million in 2011 and \$0.1 million in 2010.

In connection with the Merger, PlainsCapital is in the process of terminating its employee stock ownership plan ("ESOP") and distributing the assets held by the ESOP (consisting of cash and shares of Hilltop common stock) to ESOP participants.

Effective upon the completion of the Merger, the Company recorded a liability of \$8.9 million associated with separate retention agreements entered into between Hilltop and two executive officers of PlainsCapital.

The Bank purchased \$15.0 million of flexible premium universal life insurance in 2001 to help finance the annual expense incurred in providing various employee benefits. At December 31, 2012, the carrying value of the policies included in other assets was \$24.1 million. For the month ended December 31, 2012, the Bank recorded income of \$0.1 million related to the policies that was reported in other noninterest income within the consolidated statement of operations.

#### 15. Related Party Transactions

Pursuant to a Management Services Agreement, as amended, Diamond A Administration Company LLC, or Diamond A, an affiliate of Gerald J. Ford, the current Chairman of the Board of Hilltop and the beneficial owner of 18.0% of Hilltop common stock at December 31, 2012, provided certain management services to Hilltop and its subsidiaries, including, among others, financial and acquisition evaluation, and office space to Hilltop. The services and office space were provided at a cost of \$91,500 per month, plus reasonable out-of-pocket expenses. The services provided under this agreement include those of several Hilltop's directors, including Gerald J. Ford, Kenneth Russell and Carl B. Webb. Prior to Jeremy Ford assuming the role of Chief Executive Officer of Hilltop, he provided services to Hilltop under the Management Services Agreement. Hilltop also agreed to indemnify and hold harmless Diamond A for its performance or provision of these services, except for gross negligence and willful misconduct. Further, Diamond A's maximum aggregate liability for damages under this agreement is limited to the amounts paid to Diamond A under this agreement during twelve months prior to that cause of action. In connection with the Merger transaction with PlainsCapital on November 30, 2012, the Management Services Agreement was terminated. However, pursuant to a Sublease Agreement, Diamond A will provide office space to Hilltop at a cost of \$18,303 per month. This Sublease Agreement continues in effect until June 30, 2015 or such earlier date that the base lease expires.

Jeremy B. Ford, a director and the Chief Executive Officer of Hilltop, is the beneficiary of a trust that owns a 49% limited partnership interest in Diamond A Financial, L.P. Diamond A Financial, L.P. owns 18.0% of the outstanding Hilltop common stock at December 31, 2012. He also is a director and the Secretary of Diamond A Administration Company, LLC, which has provided management services and office space to Hilltop as described the preceding paragraph. Diamond Administration Company, LLC is owned by Hunter's Glen/Ford, Ltd., a limited partnership in which a trust for the benefit of Jeremy B. Ford is a 46% limited partner.

Jeremy B. Ford is the son of Gerald J. Ford. Corey G. Prestidge, Hilltop's General Counsel and Secretary, is the son-in-law of Gerald J. Ford. Accordingly, Messrs. Jeremy Ford and Corey Prestidge are brothers-in-law.

In the ordinary course of business, the Bank has granted loans to certain directors, executive officers and their affiliates (collectively referred to as related parties) totaling \$23.2 million at December 31, 2012. These loans were made on substantially the same terms, including interest rates and collateral, as those prevailing at the time for comparable transactions with other unaffiliated persons and do not involve more than normal risk of collectibility. For such loans since the Merger with PlainsCapital on November 30, 2012, total principal additions were \$0.7 million and total principal payments were \$1.1 million.

At December 31, 2012, the Bank held deposits of related parties of \$173.5 million.

A related party is the lessor in an operating lease with the Bank. The Bank's minimum payment under the lease is \$0.5 million annually through 2028, for an aggregate remaining obligation of \$8.0 million.

The Bank purchases loans from a company for which a related party serves as a director, president and chief executive officer. At December 31, 2012, the outstanding balance of the purchased loans was \$6.0 million. The loans were purchased with recourse to the company in the ordinary course of business and the related party had no direct financial interest in the transactions.

PlainsCapital Equity, LLC is a limited partner in certain limited partnerships that have received loans from the Bank. The Bank made those loans in the normal course of business, using underwriting standards and offering terms that are substantially the same as those used or offered to non-affiliated borrowers. At December 31, 2012, the Bank had outstanding loans of \$4.2 million in which PlainsCapital Equity, LLC had a limited partnership interest. The investment of PlainsCapital Equity, LLC in these limited partnerships was \$3.7 million at December 31, 2012.

#### 16. Commitments and Contingencies

The Bank acts as agent on behalf of certain correspondent banks in the purchase and sale of federal funds that aggregated \$16.0 million at December 31, 2012.

#### Legal Matters

In November 2006, FSC received subpoenas from the SEC and the United States Department of Justice ("DOJ") in connection with an investigation of possible antitrust and securities law violations, including bid-rigging, in the procurement of guaranteed investment contracts and other investment products for the reinvestment of bond proceeds by municipalities. The investigation is industry-wide and includes approximately 30 or more firms, including some of the largest U.S. investment firms.

As a result of these SEC and DOJ investigations into industry-wide practices, FSC was initially named as a co-defendant in cases filed in several different federal courts by various state and local governmental entities suing on behalf of themselves and a purported class of similarly situated governmental entities and a similar set of lawsuits filed by various California local governmental entities suing on behalf of themselves and a purported class of similarly situated governmental entities. All claims asserted against FSC in these purported class actions were subsequently dismissed. However, the plaintiffs in these purported class actions have filed amended complaints against other entities, and FSC is identified in these complaints not as a defendant, but as an alleged co-conspirator with the named defendants.

Additionally, as a result of these SEC and DOJ investigations into industry-wide practices, FSC has been named as a defendant in 20 ndividual lawsuits. These lawsuits have been brought by several California public entities and two New York non-profit corporations hat do not seek to certify a class. The Judicial Panel on Multidistrict Litigation has transferred these cases to the United States District Court, Southern District of New York. The California plaintiffs allege violations of Section 1 of the Sherman Act and the California Cartwright Act. The New York plaintiffs allege violations of Section 1 of the Sherman Act and the New York Donnelly Act. The allegations against FSC are very limited in scope. FSC has filed answers in each of the twenty lawsuits denying the allegations and asserting several affirmative defenses. FSC intends to defend itself vigorously in these individual actions. The relief sought is inspecified monetary damages.

Liabilities for loss contingencies arising from claims, assessments, litigation, fines and penalties and other sources are recorded when t is probable that a liability has been incurred and the amount of the assessment and/or remediation can be reasonably estimated.

Hilltop and its subsidiaries are defendants in various other legal matters arising in the normal course of business. Management believes that the ultimate liability, if any, arising from these matters, and the matters discussed above will not materially affect our consolidated financial condition, results of operations or cash flows taken as a whole.

#### Other Contingencies

The mortgage origination segment may be responsible for errors or omissions relating to its representations and warranties that the loans sold meet certain requirements, including representations as to underwriting standards and the validity of certain borrower representations in connection with the loan. If determined to be at fault, the mortgage origination segment either repurchases the loans from the investors or reimburses the investors' losses (a "make-whole" payment). The mortgage origination segment has established an indemnification liability for such probable losses based upon, among other things, the level of current unresolved repurchase requests, the volume of estimated probable future repurchase requests, our ability to cure the defects identified in the repurchase requests, and the severity of the estimated loss upon repurchase. At December 31, 2012, the liability for the indemnification reserve totaled \$19.0 million. Although management considers this reserve to be appropriate, there can be no assurance that the reserve will prove to be appropriate over time to cover ultimate losses, due to unanticipated adverse changes in the economy and historical loss patterns, discrete events adversely affecting specific borrowers or industries, and/or actions taken by institutions or investors. The impact of such matters will be considered in the reserving process when known.

Effective upon completion of the Merger, Hilltop entered into separate retention agreements with two executive officers of PlainsCapital, one having an initial term of three years (with automatic one-year renewals at the end of two years and each anniversary thereof) and the other having an initial term of two years (with automatic one-year renewals at the end of the first year and each anniversary thereof). Each of these retention agreements provides for severance pay benefits if the executive officer's employment is terminated without "cause".

In addition to these retention agreements, PlainsCapital and its subsidiaries maintain employment contracts with certain executive officers and severance agreements with certain other senior officers that provide severance pay benefits in the event of a "change in control" as defined in these agreements. Each of these agreements will expire on the second anniversary following the effective date of the Merger. Given that the Merger constitutes a "change in control" of PlainsCapital, severance pay benefits will be payable if an officer subject to one of these employment or severance agreements is terminated without cause prior to the second anniversary of the effective date of the Merger. Prior to expiration of these agreements, similar severance pay benefits will be payable in the event of termination of such officer without "cause" following a change in control of Hilltop.

Hilltop and its subsidiaries lease space, primarily for branch facilities and automated teller machines, under noncancelable operating leases with remaining terms, including renewal options, of 1 to 16 years and under capital leases with remaining terms of 12 to 16 years. Rental expense under the operating leases was \$2.9 million, \$0.5 million and \$0.6 million in 2012, 2011 and 2010, respectively. Future minimum lease payments under these agreements follow (in thousands).

	Oper	ating Leases	Capital Leases		
2013	\$	19,308	\$	1,063	
2014		16,517		1,080	
2015		13,085		1,090	
2016		10,440		1,103	
2017		8,976		1,129	
Thereafter		34,608		10,680	
Total minimum lease payments	\$	102,934		16,145	
Amount representing interest				(4,475)	
Present value of minimum lease payments			\$	11,670	

### 17. Financial Instruments with Off-Balance Sheet Risk

The Bank is party to financial instruments with off-balance sheet risk in the normal course of business to meet the financing needs of their customers. These financial instruments include commitments to extend credit and standby letters of credit that involve varying degrees of credit and interest rate risk in excess of the amount recognized in the consolidated financial statements. Such financial instruments are recorded in the consolidated financial statements when they are funded or related fees are incurred or received. The contract amounts of those instruments reflect the extent of involvement (and therefore the exposure to credit loss) the Bank has in particular classes of financial instruments.

Commitments to extend credit are agreements to lend to a customer provided that the terms established in the contract are met. Commitments generally have fixed expiration dates and may require payment of fees. Because some commitments are expected to expire without being drawn upon, the total commitment amounts do not necessarily represent future cash requirements. Standby letters of credit are conditional commitments issued to guarantee the performance of a customer to a third party. These guarantees are primarily issued to support public and private borrowing arrangements. The credit risk involved in issuing letters of credit is essentially the same as that involved in extending loan commitments to customers.

The Bank had in the aggregate outstanding unused commitments to extend credit of \$1.1 billion at December 31, 2012. The Bank had outstanding standby letters of credit of \$36.5 million at December 31, 2012.

The Bank uses the same credit policies in making commitments and standby letters of credit as it does for on-balance sheet instruments. The amount of collateral obtained, if deemed necessary, upon extension of credit is based on management's credit evaluation of the borrower. Collateral held varies but may include real estate, accounts receivable, marketable securities, interest-bearing deposit accounts, inventory, and property, plant and equipment.

In the normal course of business, FSC executes, settles, and finances various securities transactions that may expose FSC to off-balance sheet risk in the event that a customer or counterparty does not fulfill its contractual obligations. Examples of such transactions include the sale of securities not yet purchased by customers or for the account of FSC, clearing agreements between FSC and various clearinghouses and broker-dealers, secured financing arrangements that involve pledged securities, and when-issued underwriting and purchase commitments.

### 18. Stock-Based Compensation

On November 2, 2011, the Compensation Committee of our Board of Directors awarded two senior executives Stock Option Awards to purchase an aggregate of 600,000 shares of the Company's common stock at an exercise price of \$7.70 per share. These Stock Option Awards vest in five equal installments beginning on the grant date, with the remainder vesting on each grant date anniversary through 2015. Additionally, these Stock Option Awards expire on November 2, 2016. Compensation expense related to these Stock Option Awards was \$0.9 million, of which \$0.5 million was amortized through December 2012 and the remaining \$0.4 million will be amortized through October 2015. The fair value for these Stock Option Awards granted was estimated using the Black-Scholes option pricing model with an expected volatility of 25%, a risk-free interest rate of 0.96%, a dividend yield rate of zero, a five-year expected life of the options and a forfeiture rate of 15%.

In September 2012, the stockholders approved the Hilltop Holdings 2012 Equity Incentive Plan (the "2012 Plan"). The 2012 Plan allows for the granting of nonqualified stock options, stock appreciation rights, restricted stock, restricted stock units, performance awards, dividend equivalent rights and other awards to employees of Hilltop, its subsidiaries and outside directors of Hilltop. In the aggregate, 4,000,000 shares of common stock may be delivered pursuant to awards granted under the 2012 Plan. At December 31, 2012, no awards had been granted pursuant to the 2012 Plan.

Compensation expense related to the plans was \$0.5 million, \$0.1 million and \$0.1 million for the years ended December 31, 2012, 2011 and 2010, respectively.

During 2012, 2011 and 2010, Hilltop granted 5,183, 5,418 and 10,163 common shares, respectively, to independent members of our Board of Directors for service rendered to the Company during the respective periods.

## 19. Regulatory Matters

## Bank

The Bank and Hilltop are subject to various regulatory capital requirements administered by the federal banking agencies. Failure to neet minimum capital requirements can initiate certain mandatory — and possibly additional discretionary — actions by regulators hat, if undertaken, could have a direct, material effect on the consolidated financial statements. The regulations require us to meet specific capital adequacy guidelines that involve quantitative measures of assets, liabilities and certain off-balance sheet items as alculated under regulatory accounting practices. The capital classifications are also subject to qualitative judgments by the regulators about components, risk weightings and other factors.

Quantitative measures established by regulation to ensure capital adequacy require the companies to maintain minimum amounts and atios (set forth in the following table) of Tier 1 capital (as defined in the regulations) to total average assets (as defined), and ninimum ratios of Tier 1 and total capital (as defined) to risk-weighted assets (as defined). The Tier 1 Capital (to average assets) ratio vas calculated using the average assets for the month of December 2012. A comparison of the Bank's and Hilltop's actual capital mounts and ratios to the minimum requirements is as follows (dollars in thousands).

	December 31, 2012					
		Require	d		Actual	
		Amount	Ratio		Amount	Ratio
Bank: Tier 1 capital (to average assets) Tier 1 capital (to risk-weighted assets) Total capital (to risk-weighted assets)	\$	245,495 183,308 366,615	4% 4% 8%	\$	542,307 542,307 546,598	8.84% 11.83% 11.93%
Hilltop: Tier 1 capital (to average assets) Tier 1 capital (to risk-weighted assets) Total capital (to risk-weighted assets)	\$	266,514 196,670 393,340	4% 4% 8%	\$	871,379 871,379 875,670	13.08% 17.72% 17.81%

A reconciliation of book capital to Tier 1 and total capital (as defined) is as follows (in thousands).

	December 31, 2012				
		Bank		Hilltop	
Total capital per books	\$	831,677	\$	1,144,496	
Add:				0.054	
Minority interests		2,054		2,054	
Trust preferred securities				65,000	
Net unrealized holding losses on securities available for sale and held in trust		1,125		(8,094)	
Deduct:				(554 500)	
Goodwill and other disallowed intangible assets		(292,341)		(331,508)	
Other		(208)		(569)	
Tier 1 capital (as defined)		542,307		871,379	
Add: Allowable Tier 2 capital		4 201		4,291	
Allowance for loan losses		4,291	<u></u>		
Total capital (as defined)	\$	546,598	<u>\$</u>	· 875,670	

To be considered adequately capitalized (as defined) under the regulatory framework for prompt corrective action, the Bank must maintain minimum Tier 1 capital to total average assets and Tier 1 capital to risk-weighted assets ratios of 4%, and a total capital to risk-weighted assets ratio of 8%. Based on the actual capital amounts and ratios shown in the previous table, the Bank's ratios place it in the well capitalized (as defined) capital category under the regulatory framework for prompt corrective action. The minimum required capital amounts and ratios for the well capitalized category are summarized as follows (dollars in thousands):

	December 31, 2012					
•		Require	ed		Actual	<u></u>
		Amount	Ratio		Amount	Ratio
Bank: Tier 1 capital (to average assets) Tier 1 capital (to risk-weighted assets) Total capital (to risk-weighted assets)	\$	306,869 274,961 458,269	5% 6% 10%	\$	542,307 542,307 546,598	8.84% 11.83% 11.93%

#### Financial Advisory

Pursuant to the net capital requirements of the Exchange Act, FSC has elected to determine its net capital requirements using the alternative method. Accordingly, FSC is required to maintain minimum net capital, as defined in Rule 15c3-1, equal to the greater of \$250,000 or 2% of aggregate debit balances, as defined in Rule 15c3-3. At December 31, 2012, FSC had net capital of \$47.6 million; the minimum net capital requirement was \$2.8 million; net capital maintained by FSC was 34% of aggregate debits; and net capital in excess of the minimum requirement was \$44.8 million.

#### Mortgage Origination

As a mortgage originator, PrimeLending is subject to minimum net worth requirements established by the United States Department of Housing and Urban Development ("HUD") and the Government National Mortgage Association ("GNMA"). On an annual basis, PrimeLending submits audited financial statements to HUD and GNMA documenting PrimeLending's compliance with the minimum net worth requirements. In addition, PrimeLending monitors compliance on an ongoing basis and, as of December 31, 2012, PrimeLending's net worth exceeded the amounts required by both HUD and GNMA.

#### Insurance

The Company's insurance subsidiaries', which are domiciled in the State of Texas, statutory financial statements are presented on the basis of accounting practices prescribed or permitted by the Texas Department of Insurance. Texas had adopted the National Association of Insurance Commissioners' statutory accounting practices as the basis of its statutory accounting practices with certain differences which are not significant to the company's statutory equity.

Following is a summary of statutory capital and surplus and statutory net income (loss) of each insurance subsidiary (in thousands).

	Year Ended December 31,									
		2012		2010						
National Lloyds Insurance Company:					****					
Capital and surplus	\$	94,558	\$	94,154	\$	94,081				
Statutory net income (loss)	\$	(3,858)	\$	(133)	\$	7,010				
Capital and surplus	\$	25,761	\$	24,554	\$	25,216				
Statutory net income (loss)	\$	972	\$	(541)	\$	642				

The funding of the cash requirements (including debt service) of NLASCO is primarily provided by cash dividends from NLASCO's wholly owned insurance subsidiaries. Dividends paid by the insurance subsidiaries are restricted by regulatory requirements of the Texas Department of Insurance. Under Texas State Insurance Law for property and casualty companies, all dividends must be listributed out of earned surplus only. Furthermore, without the prior approval of the Commissioner, dividends cannot be declared or listributed which exceed the greater of ten percent of NLASCO's surplus, as shown by its last statement on file with the Commissioner, or one hundred percent of net income for such period. The subsidiaries paid \$6.0 million in dividends to NLASCO in 2010, and no dividends in 2011 or 2012. At December 31, 2012, the maximum dividend that may be paid to NLASCO in 2013 vithout regulatory approval is approximately \$12 million.

Regulations of the Texas Department of Insurance require insurance companies to maintain minimum levels of statutory surplus to insure their ability to meet their obligations to policyholders. At December 31, 2012, the Company's insurance subsidiaries had tatutory surplus in excess of the minimum required.

Also, the NAIC has adopted the RBC formula for insurance companies that establishes minimum capital requirements relating to nsurance risk, asset credit risk, interest rate risk and business risk. The formula is used by the NAIC and certain state insurance egulators as an early warning tool to identify companies that require additional scrutiny or regulatory action. At December 31, 2012, he Company's insurance subsidiaries' RBC ratio exceeded the level at which regulatory action would be required.

## 0. Stockholders' Equity

The Bank is subject to certain restrictions on the amount of dividends it may declare without prior regulatory approval. At December 31, 2012, \$13.9 million of its earnings was available for dividend declaration without prior regulatory approval.

#### 'eries B Preferred Stock

In November 29, 2012, Hilltop filed with the State Department of Assessments and Taxation of the State of Maryland articles upplementary for the Hilltop Series B Preferred Stock, setting forth its terms. Holders of the Hilltop Series B Preferred Stock are ntitled to noncumulative cash dividends at a fluctuating dividend rate based on Hilltop's level of qualified small business lending. he Hilltop Series B Preferred Stock is non-voting, except in limited circumstances, and ranks senior to Hilltop's common stock with espect to the payment of dividends and distribution of assets upon any liquidation, dissolution or winding up of Hilltop.

is discussed in Note 2, and as a result of the Merger, each outstanding share of PlainsCapital Non-Cumulative Perpetual Preferred tock, Series C, all the outstanding shares of which are held by the United States Department of the Treasury, was converted into one hare of Hilltop Series B Preferred Stock.

he terms of the Hilltop Series B Preferred Stock restrict Hilltop's ability to pay dividends on, make distributions with respect to, or edeem, purchase or acquire, or make a liquidation payment on its common stock and other Hilltop capital stock ranking junior to the lilltop Series B Preferred Stock, and on other preferred stock and other stock ranking on a parity with the Hilltop Series B Preferred tock, in the event that Hilltop does not declare dividends on the Hilltop Series B Preferred Stock during any dividend period.

The terms of the Series B Preferred Stock provide for the payment of non-cumulative dividends on a quarterly basis. The dividend rate, as a percentage of the liquidation amount, fluctuates while the Series B Preferred Stock is outstanding based upon changes in the level of "qualified small business lending" ("QSBL") by the Bank from its average level of QSBL at each of the four quarter ends leading up to June 30, 2010 (the "Baseline").

The dividend rate on Series B Preferred Stock since December 1, 2012 is as follows.

Divider	Annualized	
Beginning	Ending	Dividend Rate
December 1, 2012	December 31, 2012	2.730%
January 1, 2013	March 31, 2013	2.468%
April 1, 2013	December 31, 2013	1.000% to 5.000% (1)
January 1, 2014	March 26, 2016	1.000% to 5.000% (2)
March 27, 2016	Redemption	9.000% (3)

- (1) Between April 1, 2013 and December 31, 2013, the dividend rate will adjust quarterly in such range based upon the level of percentage change in QSBL between the end of the quarter ending before the most recently completed quarter and the Baseline.
- (2) Between January 1, 2014 and March 26, 2016, the dividend rate will be fixed at a rate in such range based upon the level of percentage change in QSBL between September 30, 2013 and the Baseline.
- (3) Beginning on March 27, 2016, the dividend rate will be fixed at nine percent (9%) per annum.

The dividend rate on the Series B Preferred Stock was 2.730% at December 31, 2012. The dividend rate for the period from January 1 2013 to March 31, 2013 is 2.468%.

In addition to the applicable dividend rates described above, beginning on January 1, 2014 and on all dividend payment dates thereafter ending on April 1, 2016, if the Bank fails to increase its level of QSBL compared to the Baseline, the Company will be required to pay a quarterly lending incentive fee of 0.5% of the liquidation value.

As long as shares of Series B Preferred Stock remain outstanding, Hilltop may not pay dividends to its common stockholders (nor may Hilltop repurchase or redeem any shares of its common stock) during any quarter in which the Company fails to declare and pay dividends on the Series B Preferred Stock and for the next three quarters following such failure. In addition, under the terms of the Series B Preferred Stock, Hilltop may only declare and pay dividends on its common stock (or repurchase shares of Hilltop common stock), if, after payment of such dividend, the dollar amount of Hilltop's Tier 1 capital would be at least ninety percent (90%) of Tier capital as of September 27, 2011, excluding any charge-offs and redemptions of the Series B Preferred Stock (the "Tier 1 Dividend Threshold"). The Tier 1 Dividend Threshold is subject to reduction, beginning January 1, 2014, based upon the extent by which, if at all, the QSBL at September 30, 2013 has increased over the Baseline.

The Company may redeem the Series B Preferred Stock at any time at its option, at a redemption price of 100% of the liquidation amount plus accrued but unpaid dividends, subject to the approval of the Company's federal banking regulator.

#### Series A Preferred Stock

In 2004, the Company issued 5,000,000 shares of Series A Preferred Stock at an initial public offering price of \$25.00 per share that have no stated par value and a liquidation preference of \$25.00 per share, plus all accumulated, accrued and unpaid dividends. The holders of our Series A Preferred Stock were entitled to receive cash dividends at a rate of 8.25% per annum on the \$25.00 liquidation preference. The Series A Preferred Stock has no voting rights and no stated maturity. On and after February 18, 2009, Hilltop had the option to redeem its Series A Preferred Stock, in whole or from time to time in part, at a cash redemption price equal to \$25.00 per share, plus all accumulated, accrued and unpaid dividends, if any, to and including the redemption date.

On August 6, 2010, the Company called for redemption of all the outstanding shares of its Series A Preferred Stock. The Series A Preferred Stock was redeemed on September 6, 2010, at a cash redemption price of \$25.2063 per share, representing the liquidation preference of \$25.00 per share, plus accrued and unpaid dividends to, and including, the date of redemption.

On December 20, 2010, the Company filed Articles Supplementary with the Department of Assessments and Taxation of the State of Maryland, which was effective upon filing. The Articles Supplementary reclassified and designated 750,000 authorized but unissued shares of the 8.25% Series A Cumulative Redeemable Preferred Stock of the Company as authorized but unissued shares of preferred stock of the Company.

## 21. Other Noninterest Income and Expense

The following tables show the components of other noninterest income and expense (in thousands).

	Year Ended December 31,							
		2012		2011		2010		
Other noninterest income:								
Revenue from check and stored value cards	\$	275	\$		\$			
Net loss from trading securities portfolio		(646)				_		
Trust fees		411						
Service charges on depositor accounts		724		_		_		
Commission and insurance agency income		2,159		2,645		2,353		
Direct bill fees and insurance service fee income		4,109		4,140		4,391		
Other		1,541				-,,,,,,		
	\$	8,573	\$	6,785	\$	6,744		
Other noninterest expense:								
Marketing	\$	2,245	\$		\$			
Data processing	-	4,033	Ψ	434	Ψ	376		
Unreimbursed loan closing costs		5,944		_		- 370 		
Amortization of intangible assets		1,986		1,525		1,643		
Acquisition costs		6,570		2,603		1,271		
Management fees		1,025		1,098		1,124		
Accounting fees		2,269		852		793		
Other professional services		5,004		412		693		
Other		5,292		2,869		2,590		
	\$	34,368	\$	9,793	\$	8,490		

## 22. Derivative Financial Instruments

The Bank and PrimeLending use various derivative financial instruments to mitigate interest rate risk. The Bank's interest rate risk nanagement strategy involves effectively modifying the re-pricing characteristics of certain assets and liabilities so that changes in nterest rates do not adversely affect the net interest margin. PrimeLending has interest rate risk relative to its inventory of mortgage oans held for sale and IRLCs. PrimeLending is exposed to such rate risk from the time an IRLC is made to an applicant to the time he related mortgage loan is sold.

Von-Hedging Derivative Instruments and the Fair Value Option

As discussed in Note 3, PrimeLending has elected to measure substantially all mortgage loans held for sale at fair value under the provisions of the Fair Value Option. The election provides PrimeLending the opportunity to mitigate volatility in reported earnings aused by measuring related assets and liabilities differently without applying complex hedge accounting provisions. PrimeLending and FSC provide IRLCs to their customers and execute forward purchase commitments to sell mortgage loans. The fair values of both RLCs and purchase commitments are recorded in other assets or other liabilities, as appropriate. Changes in the fair values of these lerivative instruments produced a net loss of \$6.2 million for the month ended December 31, 2012, which was recorded as a omponent of gain on sale of loans within other noninterest income, as appropriate.

Derivative positions at December 31, 2012 are presented in the following table (in thousands).

	 Notional Amount	Estimated Fair Value			
Derivative instruments					
IRLCs	\$ 1,133,211	\$ 15.616			
Interest rate swaps	1,969	25			
Forward purchase commitments	1,586,930	(1,025)			

## 3. Broker-Dealer and Clearing Organization Receivables and Payables

Broker-dealer and clearing organization receivables and payables at December 31, 2012 consisted of the following (in thousands). There were no broker-dealer and clearing organization receivables and payables at December 31, 2011.

Receivables:	
Securities borrowed	\$ 103,936
Securities failed to deliver	33,045
Clearing organizations	8,543
Due from dealers	 40
	\$ 145,564
Payables:	
Securities loaned	\$ 115,102
Correspondents	41,414
Securities failed to receive	31,474
	\$ 187,990

## 24. Deferred Policy Acquisition Cost

Policy acquisition expenses, primarily commissions, premium taxes and underwriting expenses related to the successful issuance of a new or renewal policy incurred by NLASCO are deferred and charged against income ratably over the terms of the related policies. A summary of the activity in deferred policy acquisition costs is as follows (in thousands).

	Year Ended December 31,							
		2012		2011				
Balance, beginning of year	\$	19,182	\$	17,237				
Acquisition expenses capitalized		39,387		36,700				
Amortization charged to income		(38,757)		(34,755)				
Balance, end of year	\$	19,812	\$	19,182				

Amortization is included in policy acquisition and other underwriting expenses in the accompanying consolidated statements of operations.

## 25. Reserves for Unpaid Losses and Loss Adjustment Expenses

Information regarding the reserve for unpaid losses and LAE are as follows (in thousands).

		Y	ded December 31	1,			
		2012	-	2011		2010	
Balance, beginning of year  Less reinsurance recoverables  Net balance, beginning of year		44,835 (25,083) 19,752	\$	58,882 (43,773) 15,109	\$	33,780 (21,102) 12,678	
Incurred related to: Current year Prior years Total incurred	<u>-</u>	109,328 (169) 109,159		97,742 (1,008) 96,734		69,044 1,899 70,943	
Payments related to:  Current year  Prior years  Total payments		(90,743) (14,541) (105,284)		(83,266) (8,825) (92,091)	300 m	(59,560) (8,952) (68,512)	
Net balance, end of year  Plus reinsurance recoverables  Balance, end of year	<u>\$</u>	23,627 10,385 34,012	\$	19,752 25,083 44,835	<u>\$</u>	15,109 43,773 58,882	

The decrease in reserves for the year ended December 31, 2012, as compared to the same period in 2011, of \$10.8 million is due primarily to settling reserves and paying claims related to Hurricane Ike, Hurricane Dolly and the 2010 Arizona Storm. Incurred amounts related to current year increased \$11.6 million for the year ended December 31, 2012, as compared to the same period in 2011, is due to an increase in frequency and severity of wind and hail losses. Incurred amounts related to prior years indicates favorable development in incurred but not reported at December 31, 2011, resulting in a benefit in the year ended December 31, 2012. This redundancy is due to favorable development on our homeowners and fire products for the 2008 and 2009 accident years, offset by unfavorable development for the 2011 accident year.

### 26. Reinsurance Activity

NLASCO limits the maximum net loss that can arise from large risks or risks in concentrated areas of exposure by reinsuring (ceding) certain levels of risk. Substantial amounts of business are ceded, and these reinsurance contracts do not relieve NLASCO from its obligations to policyholders. Such reinsurance includes quota share, excess of loss, catastrophe, and other forms of reinsurance on essentially all property and casualty lines of insurance. Net insurance premiums earned, losses and LAE and policy acquisition and other underwriting expenses are reported net of the amounts related to reinsurance ceded to other companies. Amounts recoverable from reinsurers related to the portions of the liability for losses and LAE and unearned insurance premiums ceded to them are reported as assets. Failure of reinsurers to honor their obligations could result in losses to NLASCO; consequently, allowances are established for amounts deemed uncollectible as NLASCO evaluates the financial condition of its reinsurers and monitors concentrations of credit risk arising from similar geographic regions, activities, or economic characteristics of the reinsurers to minimize its exposure to significant losses from reinsurer insolvencies. At December 31, 2012, reinsurance receivables have a carrying value of \$18.6 million. There was no allowance for uncollectible accounts at December 31, 2012, based on our quality requirements.

Reinsurers with a balance in excess of 5% of our outstanding reinsurance receivables at December 31, 2012 are listed below (in thousands).

	D	Balances ue From einsurers	A.M. Best Rating		
Federal Emergency Management Agency	\$	3,706	N/A		
Endurance Specialty Insurance Ltd		2,142	Α		
Arden Reinsurance Co		1,702	A-		
Platinum Underwriters Reinsurance, Inc		1,415	Α		
Munich Reinsurance America, Inc.		1,076	<b>A</b> +•		
Arch Reinsurance Company		1,066	A+		
MS Frontier Reinsurance Limited		1,059	Α		
	\$	12,166			

The effects of reinsurance on premiums written and earned are summarized as follows (in thousands).

					Year Ended	Dece	mber 31,			
	2012			 '20	11		2010			
		Written	_	Earned	Written		Earned	Written		Earned
remiums from direct business	\$	163,780	\$	162,383	\$ 155,054	\$	147,419	\$ 139,290	\$	134,701
Reinsurance assumed		6,422		5,882	5,388		5,176	5,079		4,998
Reinsurance ceded		(19,751)		(21,564)	(18,705)		(18,547)	(22,678)		(22,507)
Net premiums	\$	150,451	\$	146,701	\$ 141,737	\$	134,048	\$ 121,691	\$	117,192

The effects of reinsurance on incurred losses are as follows (in thousands).

	Year Ended December 31,								
		2012		2011		2010			
Loss and LAE incurred	\$	115,347	\$	92,655	\$	109,882			
Reinsurance recoverables		(6,188)		4,079		(38,939)			
Net loss and LAE incurred	\$	109,159	\$	96,734	\$	70,943			

#### Multi-line excess of loss coverage

In addition to the catastrophe reinsurance noted below, both NLIC and ASIC participate in an excess of loss program with General Reinsurance Corporation. The General Reinsurance Corporation program is limited to each risk with respect to property and liability in the amount of \$775,000 for each of NLIC and ASIC. Each of NLIC and ASIC retain \$225,000 in this program. Effective January 1, 2013, the program limited each risk for property and liability in the amount of \$700,000 for each NLIC and ASIC, with the retention increasing to \$300,000.

## Catastrophic coverage

NLASCO's liabilities for losses and loss adjustment expenses include liabilities for reported losses, liabilities for incurred but not reported, or IBNR, losses and liabilities for loss adjustment expenses, or LAE, less a reduction for reinsurance recoverables related to those liabilities. The amount of liabilities for reported claims is based primarily on a claim-by-claim evaluation of coverage, liability, injury severity or scope of property damage, and any other information considered relevant to estimating exposure presented by the claim. The amounts of liabilities for IBNR losses and LAE are estimated on the basis of historical trends, adjusted for changes in loss costs, underwriting standards, policy provisions, product mix and other factors. Estimating the liability for unpaid losses and LAE is inherently judgmental and is influenced by factors that are subject to significant variation. Liabilities for LAE are intended to cover the ultimate cost of settling claims, including investigation and defense of lawsuits resulting from such claims. Based upon the contractual terms of the reinsurance agreements, reinsurance recoverables offset, in part, NLASCO's gross liabilities.

At December 31, 2012, NLASCO has four layers of catastrophic excess of loss reinsurance coverage up to \$170 million of losses per event in excess of \$8 million retention by NLIC and \$1.5 million retention by ASIC. The reinsurance in excess of \$8 million is comprised of four layers of protection: \$17 million in excess of \$8 million retention; \$25 million in excess of \$25 million loss; \$50 million in excess of \$50 million loss and \$70 million in excess of \$100 million loss. NLIC and ASIC retain no participation in any of the layers, beyond the first \$8 million and \$1.5 million, respectively. At December 31, 2012, total retention for any one catastrophe that affects both NLIC and ASIC is limited to \$8 million in the aggregate. At January 1, 2013, NLASCO renewed its reinsurance contract for its first, second and third layers of reinsurance. The projected premiums on these treaties for NLIC and ASIC are \$10.1 million and \$2.8 million, respectively, in 2013.

For the year ended December 31, 2012, NLASCO experienced a catastrophe that resulted in losses in excess of retention at NLIC, as compared to none during the year ended December 31, 2011. For the year ended December 31, 2010, NLASCO experienced one significant catastrophe that resulted in losses in excess of retention at ASIC. The Texas hail storm that exceeded retention in the year ended December 31, 2012, had incurred losses of \$8.3 million. Gross losses from the 2010 catastrophe and other prior year catastrophic events, including Hurricanes Ike and Dolly, was \$0.8 million, as compared to favorable development of \$7.0 million for the same period in 2011. These losses have no effect on net loss and LAE incurred because the catastrophic events exceeded our retention and are fully recoverable. The primary financial effect beyond the reinsurance retention is additional reinstatement premium payable to the affected reinsurers. Reinstatement premiums during the years ended December 31, 2012, 2011 and 2010 of \$0.5 million, \$0.1 million and \$2.5 million, respectively. Reinstatement premiums are recorded as ceded premiums.

For the year ended December 31, 2012, the ultimate loss development related to Hurricane Ike increased \$1.4 million, resulting in reinstatement premiums of \$0.6 million. Total loss development was favorable \$0.6 million on Hurricane Dolly, resulting in a benefit from reinstatement premiums of \$0.1 million.

For the year ended December 31, 2011, the ultimate loss development related to Hurricane Ike decreased \$9.3 million, resulting in a benefit from reinstatement premiums of \$0.4 million. Total loss development was favorable \$1.0 million on Hurricane Dolly, resulting in a benefit from reinstatement premiums of \$0.3 million.

For the year ended December 31, 2010, the ultimate loss development related to Hurricane Ike increased \$25.0 million, resulting in additional reinstatement premiums of \$1.1 million. Total loss development on Hurricane Dolly increased \$3.9 million, resulting in additional reinstatement premiums of \$0.9 million.

#### 27. Segment and Related Information

Hilltop has four reportable segments that are organized primarily by the core products offered to the segments' respective customers. The banking segment includes the operations of the Bank. The operations of PrimeLending comprise the mortgage origination segment. The insurance segment is composed of NLASCO. The financial advisory segment is composed of First Southwest.

Balance sheet amounts for Hilltop and its remaining subsidiaries not discussed in the previous paragraph are included in "All Other and Eliminations."

As discussed in Note 1 to the consolidated financial statements, the Company acquired PlainsCapital and its subsidiaries on November 30, 2012. Prior to this acquisition, Hilltop operated as a single segment through its insurance subsidiary, NLASCO, given the integrated monitoring, control and management of its fire and homeowners insurance business lines.

The following tables present certain information about reportable segment revenues, operating results, goodwill and assets at and for the year ended December 31, 2012 (in thousands).

	1	Banking	Mortgage Origination Insurance			Financial Advisory	All Other and Eliminations		C	Hilltop Consolidated	
Net interest income (expense)	\$	24,885	\$	(4,987)	\$ 4,730	\$	1,191	\$	3,023	\$	28,842
Provision for loan losses		3,670					130		·		3,800
Noninterest income		4,601		57,618	154,147		10,909		(3,043)		224,232
Noninterest expense		16,130		50,296	163,585		11,078		14,428		255,517
Income (loss) before income taxes	\$	9,686	<u>\$</u>	2,335	\$ (4,708)	\$	892	\$	(14,448)	\$	(6,243)
Goodwill	<u>\$</u>	209,703	<u>\$</u>	13,071	\$ 23,988	<u>\$</u>	7,008	\$		<u>\$</u>	253,770
Total assets	\$	6,195,775	\$	1,548,384	\$ 305,699	\$	592,017	\$ (	(1,355,010)	<u>\$</u>	7,286,865

### 28. Earnings (Loss) per Common Share

The following table presents the computation of basic and diluted loss per common share (in thousands, except per share data).

	Year Ended December 31,									
		2012		2011		2010				
Loss applicable to Hilltop Holdings common stockholders	\$	(5,592)	\$	(6,531)	\$	(548)				
Dividends on preferred stock		(259)				(7,047)				
Redemption of preferred stock						(5,892)				
Loss applicable to Hilltop Holdings common stockholders for										
basic loss per common share	\$	(5,851)	\$	(6,531)	\$	(13,487)				
Basic shares outstanding		58,754		56,499		56,492				
Diluted shares outstanding		58,754	-	56,499		56,492				
Basic loss per common share	\$	(0.10)	\$	(0.12)	\$	(0.24)				
Diluted loss per common share	\$	(0.10)	\$	(0.12)	\$	(0.24)				
Weighted-average equivalent shares excluded from diluted loss:										
Senior exchangeable notes		6,208		6,208		6,718				
Stock options		600		700		100				
Total		6,808		6,908		6,818				

For each of the years ended December 31, 2012, 2011 and 2010, the computation of diluted net loss per common share did not include he shares of senior exchangeable notes as their inclusion would have been anti-dilutive. Options to purchase common stock for the years ended December 31, 2012, 2011 and 2010 were not included in the computation of diluted net loss per common share as their exercise prices were in excess of the average stock prices for the periods presented.

## 29. Condensed Financial Statements of Parent

Condensed financial statements of Hilltop (parent only) follow (in thousands). Investments in subsidiaries are determined using the equity method of accounting.

## **Condensed Statements of Operations**

	Year Ended December 31,						
rest expense		2012		2011	2010		
Investment income	\$	7,035	\$	4,284	\$	1,791	
Interest expense		6,996		7,135		7,010	
General and administrative expense		14,488		8,868		7,433	
Loss before income taxes, equity in undistributed							
earnings of subsidiaries and preferred stock activity		(14,449)		(11,719)		(12,652)	
Income tax benefit		(3,313)		(5,138)		(4,941)	
		6,038		50		7,163	
Net loss	\$	(5,098)	\$	(6,531)	\$	(548)	

## Condensed Statements of Comprehensive Income (Loss)

		Y	ear End	ed December 3	1,		
Net loss Other comprehensive income (loss), net of tax	2012			2011	2010		
Net loss	\$	(5,098)	\$	(6,531)	\$	(548)	
		(4,900)		8,581		1,723	
Comprehensive income (loss)	\$	(9,998)	\$	2,050	\$	1,175	

## **Condensed Balance Sheets**

	December 31,						
		2012	2011				
Assets Cash and cash equivalents Securities, available for sale Investment in subsidiaries Other assets	\$	204,754 64,082 944,546 27,743 1,241,125	\$ 	533,374 70,513 126,017 24,884 754,788			
Total assets	<u> </u>	1,241,123	<u> </u>	734,788			
Liabilities and Stockholders' Equity							
Accounts payable and accrued expenses	\$	5,779	\$	8,555			
Notes payable		90,850		90,850			
Stockholders' equity		1,144,496		655,383			
Total liabilities and stockholders' equity	\$	1,241,125	\$	754,788			

## **Condensed Statements of Cash Flows**

	Year Ended December 31,							
	2012	2011	2010					
Operating Activities								
Net loss	\$(5,098)	\$(6,531)	\$(548)					
Adjustments to reconcile net loss to net cash used in operating activities:	, ,		)					
Equity in undistributed earnings of subsidiaries	(6,038 )	(50)	(7,163)					
Deferred income taxes	(1,011 )	(3,756)	6,787					
Other, net	(3,506)	(204)	(906)					
Net cash used in operating activities	(15,653)	<del></del>	<u> </u>					
and the opening work thousands and the opening work the o	(15,055	(10,541	(1,830)					
Investing Activities								
Cash paid for acquisitions	(311,805)		·					
Purchases of securities available for sale	— ,	(57,489)						
Net cash used in investing activities	(311,805)							
and the same and t	(311,803	(57,489	<del></del>					
Financing Activities								
Dividends paid	(1,162)		(8,766)					
Redemption of preferred stock	(1,102)		,					
Net cash used in financing activities	(1.162)		(125,000)					
1.00 Cash ased in Interioring activities	(1,162)		(133,766)					
Net change in cash and cash equivalents	(328,620)	(68,030)	(135,596)					
Cash and cash equivalents, beginning of year	533,374	601,404	737,000					
Cash and cash equivalents, end of year		<del></del>						
area table equitations, one of your	\$ 204,754	\$ 533,374	<u>\$ 601,404</u>					

Veer Ended December 21

## 30. Recently Issued Accounting Standards

## **Deferred Policy Acquisition Costs**

In October 2010, the FASB issued ASU-2010-26 to address the diversity in practice for the accounting for costs associated with acquiring or renewing insurance contracts. This guidance modifies the definition of policy acquisition costs to specify that a cost must be directly related to the successful acquisition of a new or renewal insurance contract in order to be deferred. If application of this guidance would result in the capitalization of policy acquisition costs that had not previously been capitalized by a reporting entity, the entity may elect not to capitalize those costs. The updated guidance is effective for periods beginning after December 15, 2011. The Company adopted this guidance prospectively on January 1, 2012, and it had no material impact on the Company's consolidated inancial statements.

# Achieving Common Fair Value Measurements and Disclosure Requirements in U.S. GAAP and IFRSs

n May 2011, the FASB amended the Fair Value Measurements and Disclosures Topic of the ASC to converge the fair value neasurement guidance in U.S. GAAP and International Financial Reporting Standards. The amendments clarify the application of existing fair value measurement requirements, change certain principles in the Fair Value Measurements and Disclosure Topic and equire additional fair value disclosures. The amendments became effective for Hilltop on January 1, 2012 and did not have a significant effect on the Company's consolidated financial statements. Hilltop has included the additional disclosures required by the mendments in Note 3.

## **Comprehensive Income**

n June 2011, the FASB amended the Comprehensive Income Topic of the ASC to revise the manner in which entities present comprehensive income in their financial statements. The amendments became effective for Hilltop on January 1, 2012. Accordingly, he Company has presented the components of comprehensive income in a separate statement of comprehensive income immediately ollowing the statement of operations, rather than in the statement of stockholders' equity. The adoption of the amendment did not have a significant effect on the Company's consolidated financial statements.

n February 2013, the FASB issued an additional amendment to the Comprehensive Income Topic to improve the reporting of eclassifications out of comprehensive income. The amendments require entities to report the effect of significant reclassifications out of accumulated other comprehensive income on the respective line items in net income (loss) if the amount being reclassified is equired under GAAP to be reclassified out of accumulated other comprehensive income in its entirety to net income (loss). The mendment became effective for Hilltop on January 1, 2013, and its adoption is not expected to have a significant effect on the lompany's financial position, results of operations or cash flows.

### Offsetting Asset and Liabilities

In December 2011, the FASB amended the Balance Sheet Topic of the ASC to require enhanced disclosures about the nature and effect or potential effect of an entity's rights of setoff associated with its financial and derivative instruments. In January 2013, the FASB issued an update to the amendments, which narrowed the scope of the financial instruments for which the enhanced disclosures are applicable. The amendments became effective for Hilltop on January 1, 2013, and its adoption is not expected to have a significant effect on the Company's financial position, results of operations or cash flows.

## Testing Indefinite-Lived Intangible Assets for Impairment

In July 2012, the FASB amended the Intangibles Topic of the ASC to simplify how entities test indefinite-lived intangible assets, other than goodwill, for impairment. Entities have the option to qualitatively test whether it is more likely than not that the fair value of the indefinite-lived intangible asset is less than its carrying amount in determining whether step one of the annual impairment test is necessary. The adoption of the amendment became effective for Hilltop in the fourth quarter of 2012 and did not have a significant effect on the Company's consolidated financial statements.

## 31. Selected Quarterly Financial Information (Unaudited)

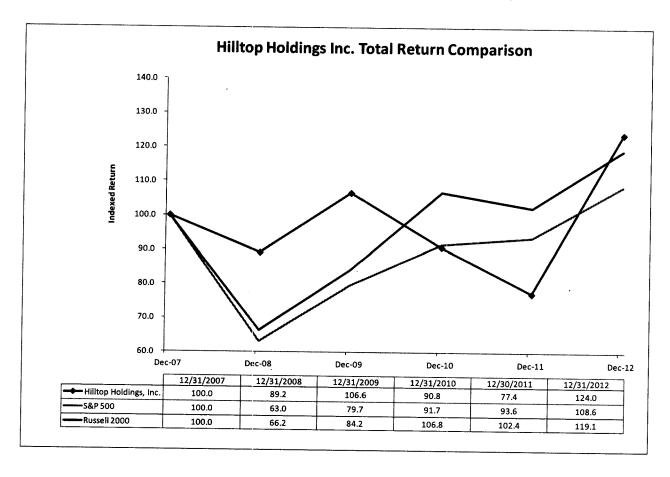
Selected quarterly financial information for the years ended December 31, 2012 and 2011 is summarized as follows (in thousands, except per share data).

except per share data).			Year	r Ended Dec	emb	er 31, 2012		
		Fourth Quarter		Third Quarter		Second Quarter		First Duarter
Interest income	\$	28,954	\$	3,379	\$	3,349	\$	3,356
Interest expense		3,786		2,140	_	2,131		2,139
Net interest income		25,168		1,239		1,218		1,217
Provision for loan losses		3,800						
Noninterest income		109,691		39,591		38,063		36,887
Noninterest expense		115,934		46,792		55,233		37,558
Income (loss) before income taxes		15,125		(5,962)		(15,952)		546
Income tax provision (benefit)		5,809		(1,914)	_	(5,243)		203
Net income (loss)		9,316		(4,048)		(10,709)		343
Less: Net income attributable to noncontrolling interest		494						
Net income (loss) attributable to Hilltop Holdings	\$	8,822	\$	(4,048)	\$	(10,709)	\$	343
Dividends on preferred stock		259						
Income (loss) applicable to Hilltop Holdings common stockholders	\$	8,563	\$	(4,048)	\$	(10,709)	\$	343
mediae (1055) applicable to 11mtop 120122285								
Earnings (loss) per common share:								
Basic	\$	0.13	\$	(0.07)	\$	(0.19)	\$	0.01
	\$	0.13	\$	(0.07)	\$	(0.19)	\$	0.01
Diluted	4	0.15	=	(0.07)	<u> </u>	(0.00)	Ť	
			Y	ar Ended D	ecen	ıber 31, 2011		
	-	Fourth		Third		Second		First
	7	Quarter	_	Quarter	\$	Quarter	\$	Quarter 2,216
Interest income	\$	- ,		3,233		,		2,216
Interest expense	_	2,323		2,241		2,245		40
Net interest income		920		992		112		32,576
Noninterest income		37,259		37,512		34,303		
Noninterest expense		30,392		39,569	-	54,864	_	30,429
Income (loss) before income taxes		7,787		(1,065	•	(20,449	•	2,187
Income tax provision (benefit)	_	2,743	_	(1,313	_	(7,216	_	777
Net income (loss)	9	5,044	<u>\$</u>	248	\$	(13,233	) \$	1,410
	_	-						
Earnings (loss) per common share:								0.00
Basic	5	0.09	\$	0.00	9		= =	
Diluted	3	0.09	\$	0.00	) 5	(0.23)	3) \$	0.02

As discussed in Note 2 to the consolidated financial statements, the operating results of Hilltop for the fourth quarter ended December 31, 2012 include the results from the operations acquired in the PlainsCapital transaction for the month ended December 31, 2012. PlainsCapital contributed \$8.4 million of net earnings during the fourth quarter of 2012.

## STOCK PERFORMANCE GRAPH

Our common stock began trading on the New York Stock Exchange on February 12, 2004, under the symbol "ARC." In connection with our name change in 2007 to Hilltop Holdings Inc., our common stock began trading under the symbol "HTH" as of August 1, 2007. The following graph assumes \$100 invested on December 31, 2007, and compares (a) the yearly percentage change in the cumulative total stockholder return on our common stock (as measured by dividing (i) the sum of (A) the cumulative amount of dividends, assuming dividend reinvestment, during the period commencing on the first day of trading, and ending on December 31, 2012, and (B) the difference between our share price at the end and the beginning of the periods presented by (ii) the share price at the beginning of the periods presented) with (b) the Standard & Poor's 500 Index, or S&P, and (c) the Russell 2000 Index, or Russell 2000.



# **CORPORATE INFORMATION**

## **Corporate Headquarters**

200 Crescent Court, Suite 1330

Dallas, Texas 75201

Telephone: (214) 855-2177 Facsimile: (214) 855-2173 www.hilltop-holdings.com

## Transfer Agent and Registrar

American Stock Transfer & Trust Company New York, New York Toll free: (800) 937-5449 Telephone: (718) 921-8124

## **Independent Registered Public Accounting Firm**

PricewaterhouseCoopers LLP Dallas, Texas

### Stock Symbol

Common Stock: HTH New York Stock Exchange

## **Available Information**

Hilltop Holdings Inc. makes available, free of charge, its annual report on Form 10-K, quarterly reports on Form 10-Q, current reports on Form 8-K, press releases, the Code of Business Conduct and Ethics and other company information. Such information will be furnished upon written request to:

Hilltop Holdings Inc. 200 Crescent Court, Suite 1330 Dallas, Texas 75201 Attn: Investor Relations

This information also is available on our website, www.hilltop-holdings.com. Reports we file with the Securities and Exchange Commission also are available at www.sec.gov.

#### **Board of Directors**

Gerald J. Ford - Chairman Alan B. White - Vice-Chairman Charlotte Jones Anderson **Rhodes Bobbitt** Tracy A. Bolt W. Joris Brinkerhoff Charles R. Cummings Hill A. Feinberg Jeremy B. Ford J. Markham Green Jess T. Hav William T. Hill, Jr. James R. Huffines Lee Lewis Andrew J. Littlefair W. Robert Nichols, III C. Clifton Robinson Kenneth D. Russell A. Haag Sherman Robert C. Taylor, Jr. Carl B. Webb

#### **Executive Officers**

Jeremy B. Ford

President & Chief Executive Officer

Darren Parmenter Senior Vice President – Finance Chief Operating Officer of NLASCO, Inc.

Corey G. Prestidge General Counsel & Secretary

Alan B. White Chief Executive Officer of PlainsCapital Corporation

James Huffines Chief Operating Officer of PlainsCapital Corporation

John A. Martin Chief Financial Officer of PlainsCapital Corporation

Jerry L. Schaffner President and Chief Executive Officer of PlainsCapital Bank

Todd L. Salmans
President and Chief Executive Officer of
PrimeLending

Hill A. Feinberg
Chief Executive Officer of First Southwest



200 Crescent Court, Suite 1330 Dallas, Texas 75201 Telephone: (214) 855-2177

Facsimile: (214) 855-2173