Filed Pursuant to Rule 433 Registration No. 333-180289 August 1, 2013 FREE WRITING PROSPECTUS (To Prospectus dated March 22, 2012, spectus Supplement dated March 22, 2012)

HSBC USA Inc. 50/150 Performance Securities Linked to the S&P 500[®] Low Volatility Index

- ▶ 50/150 Performance Securities linked to the S&P 500[®] Low Volatility Index
- The S&P 500[®] Low Volatility Index measures the performance of the 100 least volatile stocks in the S&P 500[®] Index
- Maturity of 6 years
- 1.5x uncapped exposure to any positive return of the reference asset
- 0.5x exposure to any negative return of the reference asset
- > All payments on the securities are subject to the credit risk of HSBC USA Inc.

The 50/150 Performance Securities (each a "security" and collectively the "securities") offered hereunder will not be listed on any U.S. securities exchange or automated quotation system. The securities will not bear interest.

Neither the U.S. Securities and Exchange Commission (the "SEC") nor any state securities commission has approved or disapproved of the securities or passed upon the accuracy or the adequacy of this document, the accompanying Equity Index Underlying Supplement, prospectus or prospectus supplement. Any representation to the contrary is a criminal offense. We have appointed HSBC Securities (USA) Inc., an affiliate of ours, as the agent for the sale of the securities. HSBC Securities (USA) Inc. will purchase the securities from us for distribution to other registered broker-dealers or will offer the securities directly to investors. In addition, HSBC Securities (USA) Inc. or another of its affiliates or agents may use the pricing supplement to which this free writing prospectus relates in market-making transactions in any securities after their initial sale. Unless we or our agent informs you otherwise in the confirmation of sale, the pricing supplement to which this free writing prospectus.

Investment in the securities involves certain risks. You should refer to "Risk Factors" beginning on page FWP-8 of this document, page S-3 of the accompanying prospectus supplement, and page S-1 of the accompanying Equity Index Underlying Supplement.

The Estimated Initial Value of the securities on the Pricing Date is expected to be between \$890 and \$950 per security, which will be less than the price to public. The market value of the securities at any time will reflect many factors and cannot be predicted with accuracy. See "Estimated Initial Value" on page FWP-5 and "Risk Factors" beginning on page FWP-8 of this document for additional information.

	Price to Public	Underwriting Discount ¹	Proceeds to Issuer
Per security	\$1,000		
Total			

¹HSBC USA Inc. or one of our affiliates may pay varying underwriting discounts of up to 3.70% and referral fees of up to 2.40% per \$1,000 Principal Amount in connection with the distribution of the securities to other registered broker-dealers. In no case will the sum of the underwriting discounts and the referral fees exceed 4.40% per \$1,000 Principal Amount. See "Supplemental Plan of Distribution (Conflicts of Interest)" on page FWP-16 of this free writing prospectus.

Are Not FDIC Insured	Are Not Bank Guaranteed	May Lose Value

The securities:



HSBC USA Inc.

50/150 Performance Securities Linked to the S&P 500[®] Low Volatility Index

Indicative Terms*

Principal Amount	\$1,000 per security
Term	6 years
Reference Asset	The S&P 500 [®] Low Volatility Index (Ticker: SP5LVI)
Upside Participation Rate	150% (1.5x) exposure to any positive Reference Return
Downside Participation Rate	50% (0.5x) exposure to any negative Reference Return
	If the Reference Return is greater than or equal to zero: \$1,000 + (\$1,000 × Reference Return × Upside Participation Rate).
Payment at Maturity per Security	 If the Reference Return is less than zero: \$1,000 + (\$1,000 × Reference Return x Downside Participation Rate). For example, if the Reference Return is -30%, you will suffer a 15% loss and receive 85% of the Principal Amount. If the Reference Return is less than zero, you will lose up to 50% of your investment, subject to the credit risk of HSBC.
Reference Return	<u>Final Level – Initial Level</u> Initial Level
Initial Level	See page FWP-5
Final Level	See page FWP-5
Pricing Date	August 27, 2013
Trade Date	August 27, 2013
Settlement Date	August 30, 2013
Final Valuation Date [†]	August 27, 2019
Maturity Date [†]	August 30, 2019
CUSIP/ISIN	40432XJX0/US40432XJX03

* As more fully described on page FWP-5.

†Subject to adjustment as described under "Additional Terms of the Notes" in the accompanying Equity Index Underlying Supplement.

The Securities

For investors who believe the Reference Asset will appreciate over the term of the securities, the securities provide an opportunity for enhanced returns. If the level of the Reference Asset decreases, the securities are subject to limited downside exposure to such decline because of the 50% participation in any negative Reference Return, subject to the credit risk of HSBC.

If the Reference Asset appreciates over the term of the securities, you will realize 150% (1.5x) of the Reference Asset appreciation. Should the Reference Asset decline, you will lose 0.5% of your investment for every 1% decline in the Reference Asset.

The S&P 500[®] Low Volatility Index

The S&P 500[®] Low Volatility Index (the "Index") is designed to serve as a benchmark for low volatility strategies in the U.S. stock market.

The volatilities of all S&P 500[®] Index constituents are calculated using data for approximately the past year. Constituents are ranked in order of their volatility and the 100 least volatile stocks are included in the index.

Weightings are assigned according to their volatilities, with the least volatile stocks receiving the highest weighting. The Index is rebalanced in February, May, August and November of each year. Please see FWP-13 for more information about the Index.

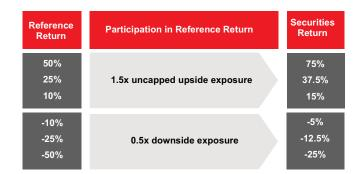
The offering period for the securities is through August 27, 2013



Payoff Example

The table at right shows the hypothetical payout profile of an investment in the securities reflecting the 150% (1.5x) Upside Participation Rate and the 50% (0.5x) downside exposure.

The securities are designed to, at maturity, provide leveraged upside participation (uncapped) in the Reference Asset, while also reducing exposure to downside risk.

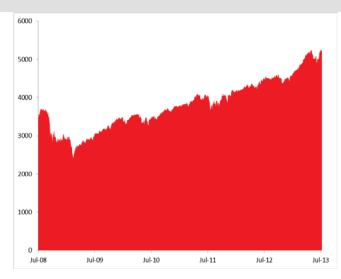


Information about the Reference Asset

S&P 500[®] Low Volatility Index ("SP5LVI")

The SP5LVI measures the performance of the 100 least volatile stocks over the previous year in the S&P $500^{\ensuremath{\mathbb{B}}}$ Index. It is designed to serve as a benchmark for low volatility strategies in the U.S. stock market.

As of the May 2013 rebalancing, the sector weightings in the SP5LVI were as follows: Consumer Discretionary: 1.94%, Consumer Staples: 20.21%, Energy: 2.70%, Financials: 19.70%, Healthcare: 9.78%, Industrials: 8.26%, Information Technology: 2.76%, Materials: 2.66%, Telecommunication Services: 1.82% and Utilities: 30.17%.



Source: Bloomberg Professional[®] service

The graph above sets forth the hypothetical back-tested performance of the Reference Asset from July 24, 2008 through April 19, 2011 and the historical performance of the Reference Asset from April 20, 2011 to July 24, 2013. The Reference Asset has only been calculated since April 20, 2011. The hypothetical back-tested performance of the Index set forth in the graph above was calculated using the same selection criteria and methodology employed to calculate the Reference Asset since its inception on April 20, 2011. However, the hypothetical back-tested Reference Asset data only reflects the application of that methodology in hindsight, since the Reference Asset was not actually calculated and published prior to April 20, 2011. The hypothetical back-tested Reference Asset data cannot completely account for the impact of financial risk in actual trading. There are numerous factors related to the equities markets in general that cannot be, and have not been, accounted for in the hypothetical back-tested Reference Asset data, all of which can affect actual performance. Consequently, you should not rely on that data as a reflection of what the actual Reference Asset performance would have been had the index been in existence or in forecasting future Reference Asset performance. Because the Reference Asset is a price return index, and not a total return index, the data presented above does not reflect the payment of dividends. The graph above also reflects the actual closing levels from April 20, 2011 to July 24, 2013 that we obtained from the Bloomberg Professional[®] service. The hypothetical and actual historical performance is not necessarily an indication of future results. For further information on the Reference Asset, please see "The S&P 500[®] Low Volatility Index ("SP5LVI")" on page FWP-13 and in the accompanying Equity Index Underlying Supplement. We have derived all disclosure regarding the Reference Asset from publicly available information. Neither HSBC USA Inc. nor any of its affiliates have undertaken any independent review of, or made any due diligence inquiry with respect to, the publicly available information about the Reference Asset.

For more information about SP5LVI, please refer to the fact sheet: <u>http://www.sec.gov/Archives/edgar/data/83246/000114420413039121/v349832_fwp.htm</u>.

The tables below are a comparison of the 1,3,5,10,15 and 20 year annualized returns and annualized weekly standard deviations for the S&P 500[®] Low Volatility Index and the S&P 500[®] Index. The SP5LVI has only been calculated since April 20, 2011. Accordingly, while the hypothetical tables set forth below are based on the selection criteria and methodology described herein and in the Equity Index Underlying Supplement, the SP5LVI was not actually calculated and published prior to April 20, 2011. The hypothetical and actual historical performance is not necessarily an indication of future results. Because the Reference Asset is a price return index, and not a total return index, the return data presented below does not reflect the payment of dividends.

	Annualized Return ¹ as of June 28, 2013					
	S&P 500° Low Volatility Index S&P 500° Index					
1 Yr.	12.84%	17.92%				
3 Yrs.	15.07%	15.94%				
5 Yrs.	7.70%	4.65%				
10 Yrs.	6.44%	5.12%				
15 Yrs.	4.69%	2.35%				
20 Yrs.	6.79%	6.56%				

Annualized Weekly Standard Deviation ² as of June 28, 2013							
	S&P 500° Low Volatility Index S&P 500° Index						
1 Yr.	9.07%	10.55%					
3 Yrs.	10.72%	16.24%					
5 Yrs.	15.98%	22.61%					
10 Yrs.	13.31%	18.19%					
15 Yrs.	14.08%	19.13%					
20 Yrs.	13.10%	17.56%					

¹ Annualized return is a return an investment provides over a period of time, representing a geometric average of annual returns over that period. The geometric average of annual returns represents the average rate per year on an investment that is compounded over a period of several years. ² Standard Deviation is a statistical measure of the distance a quantity is likely to lie from its average value. In finance, standard deviation is applied to the annual rate of return of an investment, to measure the investment's volatility, or "risk".

HSBC USA Inc. 50/150 Performance Securities



Linked to the S&P 500[®] Low Volatility Index

The offering of securities will have the terms described in this free writing prospectus and the accompanying Equity Index Underlying Supplement, prospectus supplement and prospectus. If the terms of the securities offered hereby are inconsistent with those described in the accompanying Equity Index Underlying Supplement, prospectus supplement or prospectus, the terms described in this free writing prospectus shall control. You should be willing to forgo interest and dividend payments during the term of the securities.

This free writing prospectus relates to an offering of securities linked to the performance of the S&P 500[®] Low Volatility Index (the "Reference Asset"). The purchaser of a security will acquire a senior unsecured debt security of HSBC USA Inc. linked to the Reference Asset as described below. The following key terms relate to the offering of securities:

Issuer:	HSBC USA Inc.
Principal Amount:	\$1,000 per security
Reference Asset:	The S&P 500 [®] Low Volatility Index (Ticker: SP5LVI)
Trade Date:	August 27, 2013
Pricing Date:	August 27, 2013
Original Issue Date:	August 30, 2013
Final Valuation Date:	August 27, 2019. The Final Valuation Date is subject to adjustment as described under "Additional Terms of the Notes— Valuation Dates" in the accompanying Equity Index Underlying Supplement.
Maturity Date:	3 business days after the Final Valuation Date, expected to be August 30, 2019. The Maturity Date is subject to adjustment as described under "Additional Terms of the Notes—Coupon Payment Dates, Call Payment Dates and Maturity Date" in the accompanying Equity Index Underlying Supplement.
Upside Participation Rate:	150% (1.5x)
Downside Participation Rate	50% (0.5x)
Payment at Maturity:	On the Maturity Date, for each security, we will pay you the Final Settlement Value.
Reference Return:	The quotient, expressed as a percentage, calculated as follows:
	<u>Final Level – Initial Level</u> Initial Level
Final Settlement Value:	If the Reference Return is greater than or equal to zero, you will receive a cash payment on the Maturity Date, per \$1,000 Principal Amount, equal to:
	\$1,000 + (\$1,000 × Reference Return × Upside Participation Rate).
	<i>If the Reference Return is less than zero</i> , you will receive a cash payment on the Maturity Date, per \$1,000 Principal Amount, equal to:
	\$1,000 + (\$1,000 × Reference Return x Downside Participation Rate).
	Under these circumstances, you will lose 0.5% of the Principal Amount of your securities for each percentage point that the Reference Return is below zero. For example, if the Reference Return is -30%, you will suffer a 15% loss and receive 85% of the Principal Amount. If the Reference Return is less than the zero, you will lose up to 50% of your investment, subject to the credit risk of HSBC.
Initial Level:	The Official Closing Level of the Reference Asset on the Pricing Date.
Final Level:	The Official Closing Level of the Reference Asset on the Final Valuation Date.
Official Closing Level:	The closing level of the Reference Asset on any scheduled trading day as determined by the calculation agent based upon the level displayed on Bloomberg Professional [®] service page "SP5LVI <index>", or on any successor page on the Bloomberg Professional[®] service or any successor service, as applicable.</index>
Form of Securities:	Book-Entry
Listing:	The securities will not be listed on any U.S. securities exchange or quotation system.
Estimated Initial Value:	The Estimated Initial Value of the securities will be less than the price you pay to purchase the securities. The Estimated Initial Value is determined by reference to our or our affiliates' internal pricing models and reflects the implied borrowing rate we pay to issue market-linked securities, which is typically lower than the rate we would use when we issue conventional fixed or floating rate debt securities, and the value of the embedded derivatives in the securities. The Estimated Initial Value will be calculated on the Pricing Date and will be set forth in the pricing supplement to which this free writing prospectus relates.
CUSIP/ISIN:	40432XJX0/US40432XJX03
The Trade Date, the Pricing Date	and the other dates set forth above are subject to change, and will be set forth in the final pricing supplement relating to the

GENERAL

This free writing prospectus relates to an offering of securities linked to the Reference Asset. The purchaser of a security will acquire a senior unsecured debt security of HSBC USA Inc. We reserve the right to withdraw, cancel or modify this offering and to reject orders in whole or in part. Although the offering of securities relates to the Reference Asset, you should not construe that fact as a recommendation as to the merits of acquiring an investment linked to the Reference Asset or any component security included in the Reference Asset or as to the suitability of an investment in the securities.

You should read this document together with the prospectus dated March 22, 2012, the prospectus supplement dated March 22, 2012 and the Equity Index Underlying Supplement dated March 22, 2012. If the terms of the securities offered hereby are inconsistent with those described in the accompanying Equity Index Underlying Supplement, prospectus supplement or prospectus, the terms described in this free writing prospectus shall control. You should carefully consider, among other things, the matters set forth in "Risk Factors" beginning on page FWP-8 of this free writing prospectus, page S-3 of the prospectus supplement and page S-1 of the Equity Index Underlying Supplement, legal, tax, accounting and other advisors before you invest in the securities. As used herein, references to the "Issuer", "HSBC", "we", "us" and "our" are to HSBC USA Inc.

HSBC has filed a registration statement (including a prospectus, prospectus supplement and Equity Index Underlying Supplement) with the SEC for the offering to which this free writing prospectus relates. Before you invest, you should read the prospectus, prospectus supplement and Equity Index Underlying Supplement in that registration statement and other documents HSBC has filed with the SEC for more complete information about HSBC and this offering. You may get these documents for free by visiting EDGAR on the SEC's web site at www.sec.gov. Alternatively, HSBC Securities (USA) Inc. or any dealer participating in this offering will arrange to send you the prospectus, prospectus supplement and Equity Index Underlying Supplement if you request them by calling toll-free 1-866-811-8049.

You may also obtain:

- The Equity Index Underlying Supplement at: <u>www.sec.gov/Archives/edgar/data/83246/000114420412016693/v306691_424b2.htm</u>
- The prospectus supplement at: www.sec.gov/Archives/edgar/data/83246/000104746912003151/a2208335z424b2.htm
- The prospectus at: www.sec.gov/Archives/edgar/data/83246/000104746912003148/a2208395z424b2.htm

We are using this free writing prospectus to solicit from you an offer to purchase the securities. You may revoke your offer to purchase the securities at any time prior to the time at which we accept your offer by notifying HSBC Securities (USA) Inc. We reserve the right to change the terms of, or reject any offer to purchase, the securities prior to their issuance. In the event of any material changes to the terms of the securities, we will notify you.

PAYMENT AT MATURITY

On the Maturity Date, for each security you hold, we will pay you the Final Settlement Value, which is an amount in cash, as described below:

If the Reference Return is greater than or equal to zero, you will receive a cash payment on the Maturity Date, per \$1,000 Principal Amount, equal to:

\$1,000 + (\$1,000 × Reference Return × Upside Participation Rate).

If the Reference Return is less than zero, you will receive a cash payment on the Maturity Date, per \$1,000 Principal Amount, equal to:

\$1,000 + (\$1,000 × Reference Return × Downside Participation Rate).

Under these circumstances, you will lose 0.5% of the Principal Amount of your securities for each percentage point that the Reference Return is below zero. For example, if the Reference Return is -30%, you will suffer a 15% loss and receive 85% of the Principal Amount. If the Reference Return is less than zero, you will lose up to 50% of your investment, subject to the credit risk of HSBC.

Interest

The securities will not pay interest.

Business Day

A "business day" means any day, other than a Saturday or Sunday, that is neither a legal holiday nor a day on which banking institutions are authorized or required by law or regulation to close in the City of New York.

Payment When Offices or Settlement Systems Are Closed

If any payment is due on the securities on a day that would otherwise be a "business day" but is a day on which the office of a paying agent or a settlement system is closed, we will make the payment on the next business day when that paying agent or system is open. Any such payment will be deemed to have been made on the original due date, and no additional payment will be made on account of the delay.

Calculation Agent

We or one of our affiliates will act as calculation agent with respect to the securities.

Reference Sponsor

S&P Dow Jones Indices LLC, a subsidiary of The McGraw-Hill Companies, Inc., is the reference sponsor.

INVESTOR SUITABILITY

The securities may be suitable for you if:

- You seek an investment with an enhanced return linked to the potential positive performance of the Reference Asset and you believe the level of the Reference Asset will increase over the term of the securities.
- You are willing to make an investment that is exposed on a 0.5-to-1 basis to declines in the level of the Reference Asset.
- You are willing to forgo dividends or other distributions paid to holders of the stocks comprising the Reference Asset.
- You are willing to accept the risk and return profile of the securities versus a conventional debt security with a comparable maturity issued by HSBC or another issuer with a similar credit rating.
- You do not seek current income from your investment.
- You do not seek an investment for which there is an active secondary market.
- You are willing to hold the securities to maturity.
- You are comfortable with the creditworthiness of HSBC, as Issuer of the securities.

The securities may not be suitable for you if:

- You believe the Reference Return will be negative or that the Reference Return will not be sufficiently positive to provide you with your desired return.
- You are unwilling to make an investment that is exposed on a 0.5-to-1 basis to declines in the level of the Reference Asset.
- You seek an investment that provides full return of principal.
- You prefer the lower risk, and therefore accept the potentially lower returns, of conventional debt securities with comparable maturities issued by HSBC or another issuer with a similar credit rating.
- You prefer to receive the dividends or other distributions paid on the stocks comprising the Reference Asset.
- You seek current income from your investment.
- You seek an investment for which there will be an active secondary market.
- > You are unable or unwilling to hold the securities to maturity.
- You are not willing or are unable to assume the credit risk associated with HSBC, as Issuer of the securities.

RISK FACTORS

We urge you to read the section "Risk Factors" beginning on page S-3 in the accompanying prospectus supplement and on page S-1 of the accompanying Equity Index Underlying Supplement. Investing in the securities is not equivalent to investing directly in any of the stocks comprising the Reference Asset. You should understand the risks of investing in the securities and should reach an investment decision only after careful consideration, with your advisors, of the suitability of the securities in light of your particular financial circumstances and the information set forth in this free writing prospectus and the accompanying Equity Index Underlying Supplement, prospectus supplement and prospectus.

In addition to the risks discussed below, you should review "Risk Factors" in the accompanying prospectus supplement and Equity Index Underlying Supplement including the explanation of risks relating to the securities described in the following sections:

- "- Risks Relating to All Note Issuances" in the prospectus supplement; and
- "- General risks related to Indices" in the Equity Index Underlying Supplement.

You will be subject to significant risks not associated with conventional fixed-rate or floating-rate debt securities.

Your investment in the securities may result in a loss.

You will be exposed on a 0.5-to-1 basis to declines in the level of the Reference Asset. Accordingly, if the Reference Return is less than zero, your Payment at Maturity will be less than the Principal Amount of your securities. You will lose up to 50% of your investment at maturity if the Reference Return is negative, subject to the credit risk of HSBC.

The amount payable on the securities is not linked to the level of the Reference Asset at any time other than on the Final Valuation Date.

The Final Level will be based on the Official Closing Level of the Reference Asset on the Final Valuation Date, subject to postponement for non-trading days and certain market disruption events. Even if the level of the Reference Asset appreciates prior to the Final Valuation Date but then drops on the Final Valuation Date to at or below the Initial Level, the Payment at Maturity will be less, and may be significantly less, than it would have been had the Payment at Maturity been linked to the level of the Reference Asset prior to such drop. Although the actual level of the Reference Asset on the Maturity Date or at other times during the term of the securities may be higher than the Final Level, the Payment at Maturity will be based solely on the Official Closing Level of the Reference Asset on the Final Valuation Date.

Credit risk of HSBC USA Inc.

The securities are senior unsecured debt obligations of the Issuer, HSBC, and are not, either directly or indirectly, an obligation of any third party. As further described in the accompanying prospectus supplement and prospectus, the securities will rank on par with all of the other unsecured and unsubordinated debt obligations of HSBC, except such obligations as may be preferred by operation of law. Any payment to be made on the securities, including any return of principal at maturity, depends on the ability of HSBC to satisfy its obligations as they come due. As a result, the actual and perceived creditworthiness of HSBC may affect the market value of the securities and, in the event HSBC were to default on its obligations, you may not receive the amounts owed to you under the terms of the securities.

The securities will not bear interest.

As a holder of the securities, you will not receive interest payments.

The Reference Asset has limited actual historical information.

The Reference Asset was created in April 2011. The reference sponsor has published limited actual information about how the Reference Asset would have performed had it been calculated in the past. Because the Reference Asset is of recent origin and limited actual historical performance data exists with respect to it, your investment in the securities may involve a greater risk than investing in securities linked to one or more indices with a more established record of performance.

A low volatility index may be volatile.

While the Reference Asset has been designed in part to mitigate the effects of volatility, there is no assurance that it will be successful in doing so. It is also possible that the features of the Reference Asset designed to address the effects of volatility will instead adversely affect the return of the Reference Asset and, consequently, the return on the securities.

Changes that affect the Reference Asset will affect the market value of the securities and the amount you will receive at maturity.

The policies of the reference sponsor concerning additions, deletions and substitutions of the constituents comprising the Reference Asset and the manner in which the reference sponsor takes account of certain changes affecting those constituents may affect the level of the Reference Asset. The policies of the reference sponsor with respect to the calculation of the Reference Asset could also affect the level of the Reference Asset. The reference sponsor may discontinue or suspend calculation or dissemination of the Reference Asset. Any such actions could affect the value of the securities and the return on the securities.

The securities are not insured or guaranteed by any governmental agency of the United States or any other jurisdiction.

The securities are not deposit liabilities or other obligations of a bank and are not insured or guaranteed by the Federal Deposit Insurance Corporation or any other governmental agency or program of the United States or any other jurisdiction. An investment in the securities is subject to the credit risk of HSBC, and in the event that HSBC is unable to pay its obligations as they become due, you may not receive the full Payment at Maturity of the securities.

The Estimated Initial Value of the securities, which will be determined by us on the Pricing Date, will be less than the price to public and may differ from the market value of the securities in the secondary market, if any.

The Estimated Initial Value of the securities will be calculated by us on the Pricing Date. We will determine the Estimated Initial Value by reference to our or our affiliates' internal pricing models. These pricing models consider certain assumptions and variables, which can include volatility and interest rates. Different pricing models and assumptions could provide valuations for the securities that are different from our Estimated Initial Value. These pricing models rely in part on certain forecasts about future events, which may prove to be incorrect. The Estimated Initial Value will reflect the implied borrowing rate we use to issue market-linked securities, as well as the mid-market value of the embedded derivatives in the securities. The implied borrowing rate is typically lower than the rate we would use when we issue conventional fixed or floating rate debt securities, the Estimated Initial Value of the securities may be lower if it were based on the levels at which our fixed or floating rate debt securities trade in the secondary market. In addition, if we were to use the rate we use for our conventional fixed or floating rate debt issuances, we would expect the economic terms of the securities to be more favorable to you. The Estimated Initial Value does not represent a minimum price at which we or any of our affiliates would be willing to purchase your securities in the secondary market (if any exists) at any time.

The price of your securities in the secondary market, if any, immediately after the Pricing Date will be less than the price to public.

The price to public takes into account certain costs. These costs, which will be used or retained by us or one of our affiliates, will include our affiliates' projected hedging profits (which may or may not be realized) for assuming risks inherent in hedging our obligations under the securities, the costs associated with hedging our obligations under the securities, the underwriting discount and the costs associated with issuing the securities (such as costs associated with creating and documenting the securities). If you were to sell your securities in the secondary market, if any, the price you would receive for your securities may be less than the price you paid for them. The price of your securities in the secondary market, if any, at any time after issuance will vary based on many factors, including the value of the Reference Asset and changes in market conditions, and cannot be predicted with accuracy. The securities are not designed to be short-term trading instruments, and you should, therefore, be able and willing to hold the securities to maturity. Any sale of the securities prior to maturity could result in a loss to you.

If we were to repurchase your securities immediately after the Original Issue Date, the price you receive may be higher than the Estimated Initial Value of the securities.

Assuming that all relevant factors remain constant after the Original Issue Date, the price at which HSBC Securities (USA) Inc. may initially buy or sell the securities in the secondary market, if any, and the value that we may initially use for customer account statements, if we provide any customer account statements at all, may exceed the Estimated Initial Value on the Pricing Date for a temporary period expected to be approximately six months after the Original Issue Date. This temporary price difference may exist because, in our discretion, we may elect to effectively reimburse to investors a portion of the estimated cost of hedging our obligations under the securities and other costs in connection with the securities that we will no longer expect to incur over the term of the securities. We will make such discretionary election and determine this temporary reimbursement period on the basis of a number of factors, including the tenor of the securities and any agreement we may have with the distributors of the securities. The amount of our estimated costs which we effectively reimburse to investors in this way may not be allocated ratably throughout the reimbursement period, and we may discontinue such reimbursement at any time or revise the duration of the reimbursement period after the Original Issue Date of the securities based on changes in market conditions and other factors that cannot be predicted.

The securities lack liquidity.

The securities will not be listed on any securities exchange. HSBC Securities (USA) Inc. is not required to offer to purchase the securities in the secondary market, if any exists. Even if there is a secondary market, it may not provide enough liquidity to allow you to trade or sell the securities easily. Because other dealers are not likely to make a secondary market for the securities, the price at which you may be able to trade your securities is likely to depend on the price, if any, at which HSBC Securities (USA) Inc. is willing to buy the securities.

Potential conflicts.

HSBC and its affiliates play a variety of roles in connection with the issuance of the securities, including acting as calculation agent and hedging our obligations under the securities. In performing these duties, the economic interests of the calculation agent and other affiliates of ours are potentially adverse to your interests as an investor in the securities. We will not have any obligation to consider your interests as a holder of the securities in taking any action that might affect the value of your securities.

Uncertain tax treatment.

For a discussion of the U.S. federal income tax consequences of your investment in a security, please see the discussion under "U.S. Federal Income Tax Considerations" herein and the discussion under "U.S. Federal Income Tax Considerations" in the accompanying prospectus supplement.

ILLUSTRATIVE EXAMPLES

The following table and examples are provided for illustrative purposes only and are hypothetical. They do not purport to be representative of every possible scenario concerning increases or decreases in the level of the Reference Asset relative to its Initial Level. We cannot predict the actual Final Level. The assumptions we have made in connection with the illustrations set forth below may not reflect actual events, and the hypothetical Initial Level used in the table and examples below is not expected to be the actual Initial Level. You should not take this illustration or these examples as an indication or assurance of the expected performance of the Reference Asset or the return on your securities. The Final Settlement Value may be less than the amount that you would have received from a conventional debt security with the same stated maturity, including such a security issued by HSBC. The numbers appearing in the table below and following examples have been rounded for ease of analysis.

The table below illustrates the Final Settlement Value on a \$1,000 investment in securities for a hypothetical range of Reference Returns from -100% to +60%. The following results are based solely on the assumptions outlined below. The "Hypothetical Return on the Securities" as used below is the number, expressed as a percentage, that results from comparing the Final Settlement Value per \$1,000 Principal Amount to \$1,000. The potential returns described here assume that your securities are held to maturity. You should consider carefully whether the securities are suitable to your investment goals. The following table and examples assume the following:

- Principal Amount: \$1,000
- Upside Participation Rate: 150% (1.5x)
- Downside Participation Rate: 50% (0.5x)
- Hypothetical Initial Level: 5,000.00

The actual Initial Level will be determined on the Pricing Date.

Hypothetical Final Level	Hypothetical Reference Return	Hypothetical Final Settlement Value	Hypothetical Return on the Securities
8,000.00	60.00%	\$1,900	90.00%
7,000.00	40.00%	\$1,600	60.00%
6,500.00	30.00%	\$1,450	45.00%
6,000.00	20.00%	\$1,300	30.00%
5,750.00	15.00%	\$1,225	22.50%
5,500.00	10.00%	\$1,150	15.00%
5,250.00	5.00%	\$1,075	7.50%
5,100.00	2.00%	\$1,030	3.00%
5,050.00	1.00%	\$1,015	1.50%
5,000.00	0.00%	\$1,000	0.00%
4,950.00	-1.00%	\$995	-0.50%
4,900.00	-2.00%	\$990	-1.00%
4,750.00	-5.00%	\$975	-2.50%
4,500.00	-10.00%	\$950	-5.00%
4,250.00	-15.00%	\$925	-7.50%
4,000.00	-20.00%	\$900	-10.00%
3,500.00	-30.00%	\$850	-15.00%
3,000.00	-40.00%	\$800	-20.00%
2,000.00	-60.00%	\$700	-30.00%
1,000.00	-80.00%	\$600	-40.00%
0.00	-100.00%	\$500	-50.00%

The following examples indicate how the Final Settlement Value would be calculated with respect to a hypothetical \$1,000 investment in the securities.

Example 1: The level of the Reference Asset increases from the Initial Level of 5,000.00 to a Final Level of 7,000.00.

Reference Return:	40%
Final Settlement Value:	\$1,600

Because the Reference Return is positive, the Final Settlement Value would be \$1,600 per \$1,000 Principal Amount, calculated as follows:

\$1,000 + (\$1,000 × Reference Return × Upside Participation Rate)

= \$1,600

Example 1 shows that you will receive the return of your principal investment plus a return equal to the Reference Return multiplied by the Upside Participation Rate of 150% (1.5x) when such Reference Return is positive.

Example 2: The level of the Reference Asset decreases from the Initial Level of 5,000.00 to a Final Level of 1,184.56.

Reference Return:	-40%
Final Settlement Value:	\$800

Because the Reference Return is less than zero, the Final Settlement Value would be \$800 per \$1,000 Principal Amount, calculated as follows:

\$1,000 + (\$1,000 × Reference Return × Downside Participation Rate)

Example 2 shows that you are exposed on a 0.5-to-1 basis to declines in the level of the Reference Asset. YOU MAY LOSE UP TO 50% (0.5x) OF THE PRINCIPAL AMOUNT OF YOUR SECURITIES, SUBJECT TO THE CREDIT RISK OF HSBC.

THE S&P 500[®] LOW VOLATILITY INDEX ("SP5LVI")

Description of the Reference Asset

The SP5LVI measures the performance of the 100 least volatile stocks over the previous year in the S&P 500[®] Index. It is designed to serve as a benchmark for low volatility strategies in the U.S. stock market.

There are two steps in the creation of the Index:

Constituent selection: The volatilities of all S&P 500[®] Index constituents are calculated using daily standard deviation data for approximately the past year. Constituents are ranked in order of their realized volatility. The Index comprises the 100 least volatile stocks.

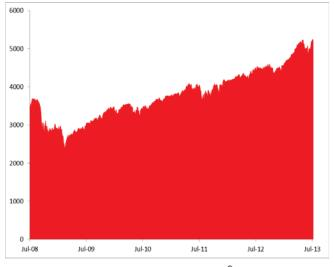
Constituent weighting: At each rebalancing, the weight for each Index constituent is set inversely proportional to its volatility (higher weightings are assigned to the least volatile stocks). The Index is rebalanced in February, May, August and November of each year.

As of the May 2013 rebalancing, the sector weightings in the SP5LVI were as follows: Consumer Discretionary: 1.94%, Consumer Staples: 20.21%, Energy: 2.70%, Financials: 19.70%, Healthcare: 9.78%, Industrials: 8.26%, Information Technology: 2.76%, Materials: 2.66%, Telecommunication Services: 1.82% and Utilities: 30.17%.

For more information about the SP5LVI, see "The S&P 500 Low Volatility Index" on page S-18 of the accompanying Equity Index Underlying Supplement.

Hypothetical and Actual Historical Performance of the SP5LVI

The following graph sets forth the hypothetical back-tested performance of the SP5LVI from July 24, 2008 through April 19, 2011 and the historical performance of the SP5LVI from April 20, 2011 to July 24, 2013. The SP5LVI has only been calculated since April 20, 2011. The hypothetical back-tested performance of the SP5LVI set forth in the following graph was calculated using the selection criteria and methodology employed to calculate the SP5LVI since its inception on April 20, 2011. However, the hypothetical back-tested SP5LVI data only reflects the application of that methodology in hindsight, since the SP5LVI was not actually calculated and published prior to April 20, 2011. The hypothetical back-tested SP5LVI data cannot completely account for the impact of financial risk in actual trading. There are numerous factors related to the equities markets in general that cannot be, and have not been, accounted for in the hypothetical back-tested SP5LVI data, all of which can affect actual performance. Consequently, you should not rely on that data as a reflection of what the actual SP5LVI performance would have been had the index been in existence or in forecasting future SP5LVI performance. Because the SP5LVI is a price return index, and not a total return index, the data presented below does not reflect the payment of dividends. The graph below also reflects the actual closing levels from April 20, 2011 to July 24, 2013 that we obtained from the Bloomberg Professional[®] service. We have not undertaken any independent review of, or made any due diligence inquiry with respect to, the information obtained from the Bloomberg Professional[®] service. The closing level for the SP5LVI on July 24, 2013 was 5,189.62. The hypothetical and actual performance is not necessarily an indication of future results.



Source: Bloomberg Professional[®] service

The hypothetical and actual historical levels of the SP5LVI should not be taken as an indication of future performance, and no assurance can be given as to the Official Closing Level of the SP5LVI on the Final Valuation Date.

The tables below are a comparison of the 1,3,5,10,15 and 20 year annualized returns and annualized weekly standard deviations for the S&P 500[®] Low Volatility Index and the S&P 500[®] Index. The SP5LVI has only been calculated since April 20, 2011. Accordingly, while the hypothetical tables set forth below are based on the selection criteria and methodology described herein and in the Equity Index Underlying Supplement, the SP5LVI was not actually calculated and published prior to April 20, 2011. The hypothetical and actual historical performance is not necessarily an indication of future results. Because the Reference Asset is a price return index, and not a total return index, the return data presented below does not reflect the payment of dividends.

Annualized Return ¹ as of June 28, 2013							
	S&P 500° Low Volatility Index S&P 500° Index						
1 Yr.	12.84%	17.92%					
3 Yrs.	15.07%	15.94%					
5 Yrs.	7.70%	4.65%					
10 Yrs.	6.44%	5.12%					
15 Yrs.	4.69%	2.35%					
20 Yrs.	6.79%	6.56%					

Annualized Weekly Standard Deviation ² as of June 28, 2013					
	S&P 500° Index				
1 Yr.	9.07%	10.55%			
3 Yrs.	10.72%	16.24%			
5 Yrs.	15.98%	22.61%			
10 Yrs.	13.31%	18.19%			
15 Yrs.	14.08%	19.13%			
20 Yrs.	13.10%	17.56%			

¹ Annualized return is a return an investment provides over a period of time, representing a geometric average of annual returns over that period. The geometric average of annual returns represents the average rate per year on an investment that is compounded over a period of several years. ² Standard Deviation is a statistical measure of the distance a quantity is likely to lie from its average value. In finance, standard deviation is applied to the annual rate of return of an investment, to measure the investment's volatility, or "risk".

Sector Weightings

The table below shows the current weight, average weight and maximum weight of each industry sector included in the SP5LVI. The SP5LVI has only been calculated since April 20, 2011. Accordingly, while the hypothetical tables set forth below are based on the selection criteria and methodology described herein and in the "Equity Index Underlying Supplement", the SP5LVI was not actually calculated and published prior to April 20, 2011. No assurance can be given that these weightings will not change.

	Energy	Materials	Industrials	Consumer Discretionary	Consumer Staples	Healthcare	Financials	Information Technology	Telecomm	Utilities
Current Weight*	2.70%	2.66%	8.26%	1.94%	20.21%	9.78%	19.70%	2.76%	1.82%	30.17%
Average Weight**	5.43%	4.69%	11.49%	8.35%	18.18%	6.76%	14.86%	1.94%	2.73%	25.56%
Maximum Weight (as of date)**	12.04% (7/31/01)	12.11% (4/30/97)	18.72% (10/31/00)	16.14% (7/31/91)	31.36% (7/31/09)	27.11% (4/30/09)	35.04% (7/31/02)	10.05% (4/30/10)	10.00% (10/31/92)	43.19% (7/31/99)

*as of May 2013 rebalancing

** since 10/31/90

The hypothetical back-tested weights of the SP5LVI set forth above were calculated using the selection criteria and methodology employed to calculate the SP5LVI since its inception on April 20, 2011.

License Agreement

Standard & Poor's[®] and S&P[®] are registered trademarks of Standard & Poor's Financial Services LLC ("S&P"); Dow Jones[®] is a registered trademark of Dow Jones Trademark Holdings LLC ("Dow Jones"); and these trademarks have been licensed for use by S&P Dow Jones Indices LLC. "Standard & Poor's[®], "S&P 500[®]," and "S&P[®]," are trademarks of S&P and have been licensed for use by S&P Dow Jones Indices LLC and its affiliates and sublicensed for certain purposes by HSBC. The S&P 500[®] Low Volatility Index (the "Index") is a product of S&P Dow Jones Indices LLC, and has been licensed for use by HSBC.

The securities are not sponsored, endorsed, sold or promoted by S&P Dow Jones Indices LLC, Dow Jones, S&P or any of their respective affiliates (collectively, "S&P Dow Jones Indices"). S&P Dow Jones Indices makes no representation or warranty, express or implied, to the holders of the securities or any member of the public regarding the advisability of investing in securities generally or in the securities particularly or the ability of the Index to track general market performance. S&P Dow Jones Indices' only relationship to HSBC with respect to the Index is the licensing of the Index and certain trademarks, service marks and/or trade names of S&P Dow Jones Indices. The Index is determined, composed and calculated by S&P Dow Jones Indices without regard to HSBC or the securities. S&P Dow Jones Indices has no obligation to take the needs of HSBC or the holders of the securities into consideration in determining, composing or calculating the Index. S&P Dow Jones Indices is not responsible for and has not participated in the determination of the equation by which the securities are to be converted into cash. S&P Dow Jones Indices has no obligation or liability in connection with the administration, marketing or trading of the securities. There is no assurance that investment products based on the Index will accurately track index performance or provide positive investment returns. S&P Dow Jones Indices to buy, sell, or hold such security, nor is it considered to be investment advice. Notwithstanding the foregoing, CME Group Inc. and its affiliates may independently issue and/or sponsor financial products unrelated to the securities currently being issued by HSBC, but which may be similar to and competitive with

the securities. In addition, CME Group Inc. and its affiliates may trade financial products which are linked to the performance of the Index. It is possible that this trading activity will affect the value of the Index and the securities.

S&P DOW JONES INDICES DOES NOT GUARANTEE THE ADEQUACY, ACCURACY, TIMELINESS AND/OR THE COMPLETENESS OF THE INDEX OR ANY DATA RELATED THERETO OR ANY COMMUNICATION, INCLUDING BUT NOT LIMITED TO, ORAL OR WRITTEN COMMUNICATION (INCLUDING ELECTRONIC COMMUNICATIONS) WITH RESPECT THERETO. S&P DOW JONES INDICES SHALL NOT BE SUBJECT TO ANY DAMAGES OR LIABILITY FOR ANY ERRORS, OMISSIONS, OR DELAYS THEREIN. S&P DOW JONES INDICES MAKES NO EXPRESS OR IMPLIED WARRANTIES, AND EXPRESSLY DISCLAIMS ALL WARRANTIES, OF MERCHANTABILITY OR FITNESS FOR A PARTICULAR PURPOSE OR USE OR AS TO RESULTS TO BE OBTAINED BY HSBC, HOLDERS OF THE SECURITIES, OR ANY OTHER PERSON OR ENTITY FROM THE USE OF THE INDEX OR WITH RESPECT TO ANY DATA RELATED THERETO. WITHOUT LIMITING ANY OF THE FOREGOING, IN NO EVENT WHATSOEVER SHALL S&P DOW JONES INDICES BE LIABLE FOR ANY INDIRECT, SPECIAL, INCIDENTAL, PUNITIVE, OR GOODWILL, EVEN IF THEY HAVE BEEN ADVISED OF THE POSSIBLITY OF SUCH DAMAGES, WHETHER IN CONTRACT, TORT, STRICT LIABILITY, OR OTHERWISE. THERE ARE NO THIRD PARTY BENEFICIARIES OF ANY AGREEMENTS OR ARRANGEMENTS BETWEEN S&P DOW JONES INDICES AND HSBC, OTHER THAN THE LICENSORS OF S&P DOW JONES INDICES.

EVENTS OF DEFAULT AND ACCELERATION

If the securities have become immediately due and payable following an Event of Default (as defined in the accompanying prospectus) with respect to the securities, the calculation agent will determine the accelerated payment due and payable at maturity in the same general manner as described in "Payment at Maturity" in this free writing prospectus. In that case, the scheduled trading day immediately preceding the date of acceleration will be used as the Final Valuation Date for purposes of determining the Reference Return, and the accelerated maturity date will be three business days after the accelerated Final Valuation Date. If a Market Disruption Event exists with respect to the Reference Asset on that scheduled trading day, then the accelerated Final Valuation Date for the Reference Asset will be postponed for up to five scheduled trading days (in the same manner used for postponing the originally scheduled Final Valuation Date). The accelerated maturity date will also be postponed by an equal number of business days.

If the securities have become immediately due and payable following an Event of Default, you will not be entitled to any additional payments with respect to the securities. For more information, see "Description of Debt Securities — Senior Debt Securities — Events of Default" in the accompanying prospectus.

SUPPLEMENTAL PLAN OF DISTRIBUTION (CONFLICTS OF INTEREST)

We have appointed HSBC Securities (USA) Inc., an affiliate of HSBC, as the agent for the sale of the securities. Pursuant to the terms of a distribution agreement, HSBC Securities (USA) Inc. will purchase the securities from HSBC at the price to public less the underwriting discount set forth on the cover page of the pricing supplement to which this free writing prospectus relates, for distribution to other registered broker-dealers, or will offer the securities directly to investors. HSBC Securities (USA) Inc. proposes to offer the securities at the price to public set forth on the cover page of this free writing prospectus. HSBC USA Inc. or one of our affiliates may pay varying underwriting discounts of up to 3.70% and referral fees of up to 2.40% per \$1,000 Principal Amount in connection with the distribution of the securities to other registered broker-dealers. In no case will the sum of the underwriting discounts and referral fees exceed 4.40% per \$1,000 Principal Amount.

An affiliate of HSBC has paid or may pay in the future an amount to broker-dealers in connection with the costs of the continuing implementation of systems to support the securities.

In addition, HSBC Securities (USA) Inc. or another of its affiliates or agents may use the pricing supplement to which this free writing prospectus relates in market-making transactions after the initial sale of the securities, but is under no obligation to do so and may discontinue any market-making activities at any time without notice.

See "Supplemental Plan of Distribution (Conflicts of Interest)" on page S-49 in the prospectus supplement.

U.S. FEDERAL INCOME TAX CONSIDERATIONS

There is no direct legal authority as to the proper tax treatment of the securities, and therefore significant aspects of the tax treatment of the securities are uncertain as to both the timing and character of any inclusion in income in respect of the securities. Under one approach, a security should be treated as a pre-paid executory contract with respect to the Reference Asset. We intend to treat the securities consistent with this approach. Pursuant to the terms of the securities, you agree to treat the securities under this approach for all U.S. federal income tax purposes. Subject to the limitations described therein, and based on certain factual representations received from us, in the opinion of our special U.S. tax counsel, Morrison & Foerster LLP, it is reasonable to treat a security as a pre-paid executory contract with respect to the Reference Asset. Pursuant to this approach, we do not intend to report any income or gain with respect to the securities prior to their maturity or an earlier sale or exchange and we intend to treat any gain or loss upon maturity or an earlier sale or exchange as long-term capital gain or loss, provided that you have held the security for more than one year at such time for U.S. federal income tax purposes.

We will not attempt to ascertain whether any of the entities whose stock is included in, or owned by, the Reference Asset, as the case may be, would be treated as a passive foreign investment company ("PFIC") or United States real property holding corporation ("USRPHC"), both as defined for U.S. federal income tax purposes. If one or more of the entities whose stock is included in, or owned by, the Reference Asset, as the case may be, were so treated, certain adverse U.S. federal income tax consequences might apply. You should refer to information filed with the SEC and other authorities by the entities whose stock is included in, or owned by, the Reference Asset, as the case may be, and consult your tax advisor regarding the possible consequences to you if one or more of the entities whose stock is included in, or owned by, the Reference Asset, as the case may be, is or becomes a PFIC or a USRPHC.

Withholding and reporting requirements under the legislation enacted on March 18, 2010 (as discussed beginning on page S-48 of the prospectus supplement) will generally apply to payments made after June 30, 2014. However, this withholding tax will not be imposed on payments pursuant to obligations outstanding on July 1, 2014. Additionally, withholding due to any payment being treated as a "dividend equivalent" (as discussed beginning on page S-47 of the prospectus supplement) will begin no earlier than January 1, 2014. Holders are urged to consult with their own tax advisors regarding the possible implications of this recently enacted legislation on their investment in the securities.

For a discussion of the U.S. federal income tax consequences of your investment in a security, please see the discussion under "U.S. Federal Income Tax Considerations" in the accompanying prospectus supplement.

TABLE OF CONTENTS

Free Writing Prospectus

General	FWP-6		
Payment at Maturity	FWP-6		
Investor Suitability	FWP-7		
Risk Factors	FWP-8		
Illustrative Examples	FWP-11		
The S&P 500 [®] Low Volatility Index ("SP5LVI")	FWP-13		
Events of Default and Acceleration	FWP-16		
Supplemental Plan of Distribution (Conflicts of Interest)	FWP-16		
U.S. Federal Income Tax Considerations	FWP-16		

Equity Index Underlying Supplement

Equity Index Underlying Supplement		
	Risk Factors The S&P 500 [®] Index The S&P 100 [®] Index The S&P MidCap 400 [®] Index The S&P 500 Low Volatility Index The Russell 2000 [®] Index The Russell 2000 [®] Index The Dow Jones Industrial Average SM The Hang Seng [®] Index The Hang Seng [®] Index The Korea Stock Price Index 200 MSCI Indices The EURO STOXX 50 [®] Index The EURO STOXX 50 [®] Index The TOPIX [®] Index The NASDAQ-100 Index [®] S&P BRIC 40 Index The Nikkei 225 Index The FISE [™] 100 Index Other Components	S-1 S-6 S-10 S-14 S-25 S-27 S-33 S-36 S-40 S-49 S-536 S-49 S-536 S-58 S-580
	Additional Terms of the Notes	S-60
Prospectus Supplement		
	Risk Factors Risks Relating to Our Business Risks Relating to All Note Issuances Pricing Supplement Description of Notes Use of Proceeds and Hedging Certain ERISA Considerations U.S. Federal Income Tax Considerations Supplemental Plan of Distribution (Conflicts of Interest)	S-3 S-3 S-7 S-8 S-30 S-30 S-30 S-32 S-49
Prospectus		
	About this Prospectus Risk Factors Where You Can Find More Information Special Note Regarding Forward-Looking Statements HSBC USA Inc. Use of Proceeds Description of Debt Securities Description of Preferred Stock Description of Purchase Contracts Description of Purchase Contracts Description of Units Book-Entry Procedures Limitations on Issuances in Bearer Form U.S. Federal Income Tax Considerations Relating to Debt Securities Plan of Distribution (Conflicts of Interest) Notice to Canadian Investors	1 1 2 3 3 5 21 25 28 30 35 35 51 53
		5

Notice to EEA Investors Certain ERISA Matters

Legal Opinions

Experts

58

59

60

60

You should only rely on the information contained in this free writing prospectus, the You should only rely on the information contained in this free writing prospectus, the accompanying Equity Index Underlying Supplement, prospectus supplement and prospectus. We have not authorized anyone to provide you with information or to make any representation to you that is not contained in this free writing prospectus, the accompanying Equity Index Underlying Supplement, prospectus supplement and prospectus. If anyone provides you with different or inconsistent information, you should not rely on it. This free writing prospectus, the accompanying Equity Index Underlying Supplement, prospectus supplement and prospectus are not an offer to sell these securities, and these documents are not soliciting an offer to buy these securities, in any jurisdiction where the offer or sale is not permitted. You should not, under any circumstances, assume that the information in this free writing prospectus, the accompanying Equity Index Underlying Supplement, prospectus supplement and prospectus is correct on any date after their respective dates. prospectus is correct on any date after their respective dates.

HSBC USA Inc.

\$ 50/150 Performance Securities Linked to the S&P 500[®] Low **Volatility Index**

August 1, 2013

FREE WRITING PROSPECTUS