Filed Pursuant to Rule 433 Registration No. 333-180289 June 3, 2013 FREE WRITING PROSPECTUS (To Prospectus dated March 22, 2012, Prospectus Supplement dated March 22, 2012 and Equity Index Underlying Supplement dated March 22, 2012)

## HSBC USA Inc. Buffered Uncapped Market Participation Securities

- Buffered Uncapped Market Participation Securities linked to the Dow Jones Industrial Average<sup>SM</sup>
- Maturity of approximately four years
- Exposure to any positive return of the reference asset
- Protection from the first 15% to 20% (to be determined on the Pricing Date) of any losses of the reference asset
- All payments on the securities are subject to the credit risk of HSBC USA Inc.

The Buffered Uncapped Market Participation Securities (each a "security" and collectively the "securities") offered hereunder will not be listed on any U.S. securities exchange or automated quotation system. The securities will not bear interest.

91 -0.37 -256 -8271-88

Neither the U.S. Securities and Exchange Commission (the "SEC") nor any state securities commission has approved or disapproved of the securities or passed upon the accuracy or the adequacy of this document, the accompanying prospectus, prospectus supplement or Equity Index Underlying Supplement. Any representation to the contrary is a criminal offense. We have appointed HSBC Securities (USA) Inc., an affiliate of ours, as the agent for the sale of the securities. HSBC Securities (USA) Inc. will purchase the securities from us for distribution to other registered broker-dealers or will offer the securities directly to investors. In addition, HSBC Securities (USA) Inc. or another of its affiliates or agents may use the pricing supplement to which this free writing prospectus relates in market-making transactions in any securities after their initial sale. Unless we or our agent informs you otherwise in the confirmation of sale, the pricing supplement to which this free writing prospectus relates in a market-making transaction. See "Supplemental Plan of Distribution (Conflicts of Interest)" on page FWP-12 of this free writing prospectus.

The Estimated Initial Value of the securities at the time the terms of the securities are set is expected to be between \$945 and \$960 per security, which will be less than the price to public. The market value of the securities at any time will reflect many factors and cannot be predicted with accuracy. See "Estimated Initial Value" on page FWP-4 and "Risk Factors" beginning on page FWP-7 of this document for additional information.

Investment in the securities involves certain risks. You should refer to "Risk Factors" beginning on page FWP-7 of this document, page S-3 of the accompanying prospectus supplement and page S-1 of the accompanying Equity Index Underlying Supplement.

	Price to Public	Underwriting Discount <sup>1</sup>	Proceeds to Issuer
Per security	\$1,000		
Total			

<sup>1</sup> HSBC USA Inc. or one of our affiliates may pay varying underwriting discounts of up to 3.50% and referral fees of up to 1.60% per \$1,000 Principal Amount in connection with the distribution of the securities to other registered broker-dealers. In no case will the sum of the underwriting discounts and referral fees exceed 3.60% per \$1,000 Principal Amount. See "Supplemental Plan of Distribution (Conflicts of Interest)" on page FWP-12 of this free writing prospectus.

Are Not FDIC Insured	Are Not Bank Guaranteed	May Lose Value



### HSBC USA Inc.

Buffered Uncapped Market Participation Securities Linked to the *Dow Jones Industrial Average*<sup>SM</sup>\_\_\_\_\_

### **Indicative Terms\***

Principal Amount	\$1,000 per security
Reference Asset	The Dow Jones Industrial Average <sup>™</sup> ("INDU")
Upside Participation Rate	100% (1.0x) exposure to any positive Reference Return
Buffer Level	-15% to -20% (to be determined on the Pricing Date)
Reference Return	<u>Final Level – Initial Level</u> Initial Level
	If the Reference Return is greater than zero: \$1,000 + (\$1,000 × Reference Return × Upside Participation Rate).
	If the Reference Return is less than or equal to zero but greater than or equal to the Buffer Level: \$1,000 (zero return).
Payment at Maturity per Security	If the Reference Return is less than the Buffer Level: \$1,000 + (\$1,000 × (Reference Return + 15%**)). For example, assuming a Buffer Level of -15%, if the Reference Return is -30%, you will suffer a 15% loss and receive 85% of the Principal Amount, subject to the credit risk of HSBC. If the Reference Return is less than the Buffer Level, you may lose up to between 80% and 85% (to be determined on the Pricing Date) of your investment.
Initial Level	The Official Closing Level of the Reference Asset on the Pricing Date.
Final Level	The Official Closing Level of the Reference Asset on the Final Valuation Date.
Pricing Date	June 25, 2013
Trade Date	June 25, 2013
Original Issue Date	June 28, 2013
Final Valuation Date <sup>†</sup>	June 26, 2017
Maturity Date <sup>†</sup>	June 29, 2017
CUSIP/ISIN	40432XG88/US40432XG881

### **The Securities**

The securities are designed for investors who believe the Reference Asset will appreciate over the term of the securities. If the Reference Return is below the Buffer Level, then the securities are subject to 1:1 exposure to any potential decline of the Reference Asset beyond between -15% and -20% (to be determined on the Pricing Date).

If the Reference Asset appreciates over the term of the securities, you will realize 100% (1.0x) of the Reference Asset appreciation. Should the Reference Asset decline, you will lose 1% of your investment for every 1% decline in the Reference Asset beyond the Buffer Level.

The offering period for the securities is through June 24, 2013



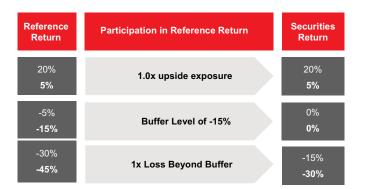
\*\* To be determined on the Pricing Date and will not be less than 15% or greater than 20%.

†Subject to adjustment as described under "Additional Terms of the Notes" in the accompanying Equity Index Underlying Supplement

<sup>\*</sup> As more fully described on page FWP-4.

### **Payoff Example**

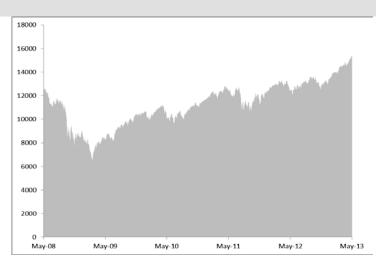
The table at right shows the hypothetical payout profile of an investment in the securities reflecting the 100% (1.0x) Upside Participation Rate and assuming a Buffer Level of -15%. The actual Buffer Level will be determined on the Pricing Date.



### Information about the Reference Asset

### Dow Jones Industrial Average<sup>SM</sup> ("INDU")

The INDU is a price-weighted index compromised of 30 blue chip stocks considered to be the leaders in their industry. It is intended to be a measure of the entire U.S. market, covering a diverse set of industries such as financial services, technology, retail, entertainment and consumer goods, but excluding the transportation and utilities industries.



The graph above illustrates the daily five year performance of the Reference Asset through May 22, 2013. The closing levels in the graph above were obtained from the Bloomberg Professional<sup>®</sup> Service. Past performance is not necessarily an indication of future results. For further information on the Reference Asset please see "The Dow Jones Industrial Average<sup>SM</sup>" on page FWP-11 and in the accompanying Equity Index Underlying Supplement. We have derived all disclosure regarding the Reference Asset from publicly available information. Neither HSBC USA Inc. nor any of its affiliates have undertaken any independent review of, or made any due diligence inquiry with respect to, the publicly available information about the Reference Asset.

## HSBC USA Inc. Buffered Uncapped Market Participation Securities



### Linked to the Dow Jones Industrial Average<sup>SM</sup>

This free writing prospectus relates to a single offering of Buffered Uncapped Market Participation Securities. The securities will have the terms described in this free writing prospectus and the accompanying prospectus supplement, prospectus and Equity Index Underlying Supplement. If the terms of the securities offered hereby are inconsistent with those described in the accompanying prospectus supplement, prospectus or Equity Index Underlying Supplement, the terms described in this free writing prospectus shall control. You should be willing to forgo interest and dividend payments during the term of the securities and, if the Reference Return is less than the Buffer Level, lose up to between 80% and 85% (to be determined on the Pricing Date) of your principal.

This free writing prospectus relates to an offering of securities linked to the performance of the Dow Jones Industrial Average<sup>SM</sup> (the "Reference Asset"). The purchaser of a security will acquire a senior unsecured debt security of HSBC USA Inc. linked to the Reference Asset as described below. The following key terms relate to the offering of securities:

Issuer:	HSBC USA Inc.
Principal Amount:	\$1,000 per security
-	
Reference Asset:	The Dow Jones Industrial Average <sup>™</sup> ("INDU")
Trade Date:	June 25, 2013
Pricing Date:	June 25, 2013
Original Issue Date:	June 28, 2013
Final Valuation Date:	June 26, 2017, subject to adjustment as described under "Additional Terms of the Notes—Valuation Dates" in the accompanying Equity Index Underlying Supplement.
Maturity Date:	3 business days after the Final Valuation Date, expected to be June 29, 2017. The Maturity Date is subject to adjustment as described under "Additional Terms of the Notes—Coupon Payment Dates, Call Payment Dates and Maturity Date" in the accompanying Equity Index Underlying Supplement.
Upside Participation Rate:	100% (1.0x)
Payment at Maturity:	On the Maturity Date, for each security, we will pay you the Final Settlement Value.
Reference Return:	The quotient, expressed as a percentage, calculated as follows:
	<u>Final Level – Initial Level</u> Initial Level
Final Settlement Value:	If the Reference Return is greater than zero, you will receive a cash payment on the Maturity Date, per \$1,000 Principal Amount, calculated as follows: \$1,000 + (\$1,000 × Reference Return × Upside Participation Rate). If the Reference Return is less than or equal to zero but greater than or equal to the Buffer Level, you will receive \$1,000 per \$1,000 Principal Amount (zero return). If the Reference Return is less than the Buffer Level, you will receive a cash payment on the Maturity Date, per \$1,000 Principal Amount, calculated as follows: \$1,000 + (\$1,000 × (Reference Return + 15%*)). *To be determined on the Pricing Date and will not be less than 15% or greater than 20%. Under these circumstances, you will lose 1% of the Principal Amount of your securities for each percentage point that the Reference Return is below the Buffer Level. For example, assuming a Buffer Level of -15%, if the Reference Return is -30%, you will suffer a 15% loss and receive 85% of the Principal Amount, subject to the credit risk of HSBC. If the Reference Return is less than the Buffer Level, you will lose up to between 80% and 85% (to be determined on the Pricing Date) of your investment.
Buffer Level:	-15% to -20% (to be determined on the Pricing Date).
Initial Level:	The Official Closing Level of the Reference Asset on the Pricing Date.
Final Level:	The Official Closing Level of the Reference Asset on the Final Valuation Date.
Official Closing Level:	The closing level of the Reference Asset on any scheduled trading day as determined by the calculation agent based upon the level displayed on the Bloomberg Professional <sup>®</sup> service page "INDU <index>", or on any successor page on the Bloomberg Professional<sup>®</sup> service, as applicable.</index>
Form of Securities:	Book-Entry
Listing:	The securities will not be listed on any U.S. securities exchange or quotation system.
CUSIP/ISIN:	40432XG88/US40432XG881
Estimated Initial Value	The Estimated Initial Value of the securities will be less than the price you pay to purchase the securities. The Estimated Initial

Value is determined by reference to our or our affiliates' internal pricing models and reflects the implied borrowing rate we pay to issue market-linked securities, which is typically lower than the rate we would use when we issue conventional fixed or floating rate debt securities, and the value of the embedded derivatives in the securities. The Estimated Initial Value will be calculated on the Pricing Date and will be set forth in the pricing supplement to which this free writing prospectus relates.

The Trade Date, the Pricing Date and the other dates set forth above are subject to change, and will be set forth in the final pricing supplement relating to the securities.

### GENERAL

This free writing prospectus relates to an offering of securities linked to the Reference Asset identified on the cover page. The purchaser of a security will acquire a senior unsecured debt security of HSBC USA Inc. We reserve the right to withdraw, cancel or modify this offering and to reject orders in whole or in part. Although the offering of securities relates to the Reference Asset identified on the cover page, you should not construe that fact as a recommendation as to the merits of acquiring an investment linked to the Reference Asset or any component security included in the Reference Asset or as to the suitability of an investment in the securities.

You should read this document together with the prospectus dated March 22, 2012, the prospectus supplement dated March 22, 2012 and the Equity Index Underlying Supplement dated March 22, 2012. If the terms of the securities offered hereby are inconsistent with those described in the accompanying prospectus supplement, prospectus or Equity Index Underlying Supplement, the terms described in this free writing prospectus shall control. You should carefully consider, among other things, the matters set forth in "Risk Factors" beginning on page FWP-7 of this free writing prospectus, page S-3 of the prospectus supplement and page S-1 of the Equity Index Underlying Supplement, as the securities involve risks not associated with conventional debt securities. We urge you to consult your investment, legal, tax, accounting and other advisors before you invest in the securities. As used herein, references to the "Issuer", "HSBC", "we", "us" and "our" are to HSBC USA Inc.

HSBC has filed a registration statement (including a prospectus, prospectus supplement and Equity Index Underlying Supplement) with the SEC for the offering to which this free writing prospectus relates. Before you invest, you should read the prospectus, prospectus supplement and Equity Index Underlying Supplement in that registration statement and other documents HSBC has filed with the SEC for more complete information about HSBC and this offering. You may get these documents for free by visiting EDGAR on the SEC's web site at www.sec.gov. Alternatively, HSBC Securities (USA) Inc. or any dealer participating in this offering will arrange to send you the prospectus, prospectus supplement and Equity Index Underlying Supplement if you request them by calling toll-free 1-866-811-8049.

You may also obtain:

- The Equity Index Underlying Supplement at: <u>http://www.sec.gov/Archives/edgar/data/83246/000114420412016693/v306691\_424b2.htm</u>
- The prospectus supplement at: <a href="http://www.sec.gov/Archives/edgar/data/83246/000104746912003151/a2208335z424b2.htm">http://www.sec.gov/Archives/edgar/data/83246/000104746912003151/a2208335z424b2.htm</a>
- The prospectus at: http://www.sec.gov/Archives/edgar/data/83246/000104746912003148/a2208395z424b2.htm

We are using this free writing prospectus to solicit from you an offer to purchase the securities. You may revoke your offer to purchase the securities at any time prior to the time at which we accept your offer by notifying HSBC Securities (USA) Inc. We reserve the right to change the terms of, or reject any offer to purchase, the securities prior to their issuance. In the event of any material changes to the terms of the securities, we will notify you.

### **PAYMENT AT MATURITY**

On the Maturity Date, for each security you hold, we will pay you the Final Settlement Value, which is an amount in cash, as described below:

If the Reference Return is greater than zero, you will receive a cash payment on the Maturity Date, per \$1,000 Principal Amount, calculated as follows:

\$1,000 + (\$1,000 × Reference Return × Upside Participation Rate).

If the Reference Return is less than or equal to zero but greater than or equal to the Buffer Level, you will receive \$1,000 per \$1,000 Principal Amount (zero return).

If the Reference Return is less than the Buffer Level, you will receive a cash payment on the Maturity Date, per \$1,000 Principal Amount, calculated as follows:

\$1,000 + (\$1,000 × (Reference Return + 15%\*)).

\*To be determined on the Pricing Date and will not be less than 15% or greater than 20%.

Under these circumstances, you will lose 1% of the Principal Amount of your securities for each percentage point that the Reference Return is below the Buffer Level. For example, assuming a Buffer Level of -15%, if the Reference Return is -30%, you will suffer a 15% loss and receive 85% of the Principal Amount, subject to the credit risk of HSBC. You should be aware that if the Reference Return is less than the Buffer Level, you will lose up to between 80% and 85% (to be determined on the Pricing Date) of your investment.

### Interest

The securities will not pay interest.

### **Business Day**

A "business day" means any day, other than a Saturday or Sunday, that is neither a legal holiday nor a day on which banking institutions are authorized or required by law or regulation to close in the City of New York.

### Payment When Offices or Settlement Systems Are Closed

If any payment is due on the securities on a day that would otherwise be a "business day" but is a day on which the office of a paying agent or a settlement system is closed, we will make the payment on the next business day when that paying agent or system is open. Any such payment will be deemed to have been made on the original due date, and no additional payment will be made on account of the delay.

### **Calculation Agent**

We or one of our affiliates will act as calculation agent with respect to the securities.

### **Reference Sponsor**

CME Group Index Services, LLC, is the reference sponsor

### **INVESTOR SUITABILITY**

### The securities may be suitable for you if:

- You seek an investment with a return linked to the potential positive performance of the Reference Asset and you believe the level of the Reference Asset will increase over the term of the securities.
- You are willing to make an investment that is exposed to the negative Reference Return on a 1-to-1 basis for each percentage point that the Reference Return is less than the Buffer Level of -15% to -20% (to be determined on the Pricing Date).
- You are willing to forgo dividends or other distributions paid to holders of the stocks comprising the Reference Asset.
- You are willing to accept the risk and return profile of the securities versus a conventional debt security with a comparable maturity issued by HSBC or another issuer with a similar credit rating.
- > You do not seek current income from your investment.
- You do not seek an investment for which there is an active secondary market.
- You are willing to hold the securities to maturity.
- You are comfortable with the creditworthiness of HSBC, as Issuer of the securities.

### The securities may not be suitable for you if:

- You believe the Reference Return will be negative or that the Reference Return will not be sufficiently positive to provide you with your desired return.
- You are unwilling to make an investment that is exposed to the negative Reference Return on a 1-to-1 basis for each percentage point that the Reference Return is below the Buffer Level of -15% to -20% (to be determined on the Pricing Date).
- You seek an investment that provides full return of principal.
- You prefer the lower risk, and therefore accept the potentially lower returns, of conventional debt securities with comparable maturities issued by HSBC or another issuer with a similar credit rating.
- You prefer to receive the dividends or other distributions paid on the stocks comprising the Reference Asset.
- You seek current income from your investment.
- > You seek an investment for which there will be an active secondary market.
- > You are unable or unwilling to hold the securities to maturity.
- > You are not willing or are unable to assume the credit risk associated with HSBC, as Issuer of the securities.

### **RISK FACTORS**

We urge you to read the section "Risk Factors" beginning on page S-3 in the accompanying prospectus supplement and on page S-1 of the accompanying Equity Index Underlying Supplement. Investing in the securities is not equivalent to investing directly in any of the stocks comprising the Reference Asset. You should understand the risks of investing in the securities and should reach an investment decision only after careful consideration, with your advisors, of the suitability of the securities in light of your particular financial circumstances and the information set forth in this free writing prospectus and the accompanying Equity Index Underlying Supplement, prospectus supplement and prospectus.

In addition to the risks discussed below, you should review "Risk Factors" in the accompanying prospectus supplement and Equity Index Underlying Supplement including the explanation of risks relating to the securities described in the following sections:

- "- Risks Relating to All Note Issuances" in the prospectus supplement; and
- "- General risks related to Indices" in the Equity Index Underlying Supplement.

You will be subject to significant risks not associated with conventional fixed-rate or floating-rate debt securities.

### Your investment in the securities may result in a loss.

You will be exposed to the decline in the Final Level from the Initial Level beyond the Buffer Level of -15% to -20% (to be determined on the Pricing Date). Accordingly, if the Reference Return is less than -15% to -20%, your Payment at Maturity will be less than the Principal Amount of your securities. You may lose up to between 80% and 85% (to be determined on the Pricing Date) of your investment at maturity if the Reference Return is less than the Buffer Level.

# The amount payable on the notes is not linked to the level of the Reference Asset at any time other than the Final Valuation Date.

The Final Level will be based on the Official Closing Level of the Reference Asset on the Final Valuation Date, subject to postponement for non-trading days and certain market disruption events. Even if the level of the Reference Asset appreciates during the term of the notes other than on the Final Valuation Date but then drops on the Final Valuation Date to a level that is less than the Initial Level, the Payment at Maturity may be less, and may be significantly less, than it would have been had the Payment at Maturity been linked to the level of the Reference Asset prior to such decrease. Although the actual level of the Reference Asset on the Maturity Date or at other times during the term of the notes may be higher than the Final Level, the Payment at Maturity will be based solely on the Official Closing Level of the Reference Asset on the Final Valuation Date.

### Credit risk of HSBC USA Inc.

The securities are senior unsecured debt obligations of the Issuer, HSBC, and are not, either directly or indirectly, an obligation of any third party. As further described in the accompanying prospectus supplement and prospectus, the securities will rank on par with all of the other unsecured and unsubordinated debt obligations of HSBC, except such obligations as may be preferred by operation of law. Any payment to be made on the securities, including any return of principal at maturity, depends on the ability of HSBC to satisfy its obligations as they come due. As a result, the actual and perceived creditworthiness of HSBC may affect the market value of the securities and, in the event HSBC were to default on its obligations, you may not receive the amounts owed to you under the terms of the securities.

### The securities will not bear interest.

As a holder of the securities, you will not receive interest payments.

## Changes that affect the Reference Asset will affect the market value of the securities and the amount you will receive at maturity.

The policies of the reference sponsor concerning additions, deletions and substitutions of the constituents comprising the Reference Asset and the manner in which the reference sponsor takes account of certain changes affecting those constituents may affect the level of the Reference Asset. The policies of the reference sponsor with respect to the calculation of the Reference Asset could also affect the level of the Reference Asset. The reference sponsor may discontinue or suspend calculation or dissemination of the Reference Asset. Any such actions could affect the value of the securities and the return on the securities.

### The securities are not insured or guaranteed by any governmental agency of the United States or any other jurisdiction.

The securities are not deposit liabilities or other obligations of a bank and are not insured or guaranteed by the Federal Deposit Insurance Corporation or any other governmental agency or program of the United States or any other jurisdiction. An investment in the securities is subject to the credit risk of HSBC, and in the event that HSBC is unable to pay its obligations as they become due, you may not receive the full Payment at Maturity of the securities.

# The Estimated Initial Value of the securities, which will be determined by us at the time the terms of the securities are set, will be less than the price to public and may differ from the market value of the securities in the secondary market, if any.

The Estimated Initial Value of the securities will be calculated by us at the time the terms of the securities are set. We will determine the Estimated Initial Value by reference to our or our affiliates' internal pricing models. These pricing models consider certain assumptions

and variables, which can include volatility and interest rates. Different pricing models and assumptions could provide valuations for the securities that are different from our Estimated Initial Value. These pricing models rely in part on certain forecasts about future events, which may prove to be incorrect. The Estimated Initial Value will reflect the implied borrowing rate we use to issue market-linked securities, as well as the mid-market value of the embedded derivatives in the securities. The implied borrowing rate is typically lower than the rate we would use when we issue conventional fixed or floating rate debt securities. As a result of the difference between our implied borrowing rate and the rate we would use when we issue conventional fixed or floating rate debt securities, the Estimated Initial Value of the securities may be lower if it were based on the levels at which our fixed or floating rate debt securities trade in the secondary market. In addition, if we were to use the rate we use for our conventional fixed or floating rate debt issuances, we would expect the economic terms of the securities to be more favorable to you. The Estimated Initial Value does not represent a minimum price at which we or any of our affiliates would be willing to purchase your securities in the secondary market (if any exists) at any time.

# The price of your securities in the secondary market, if any, immediately after the Pricing Date will be less than the price to public.

The price to public takes into account certain costs. These costs, which will be used or retained by us or one of our affiliates, will include our affiliates' projected hedging profits (which may or may not be realized) for assuming risks inherent in hedging our obligations under the securities, the costs associated with hedging our obligations under the securities, the underwriting discount and the costs associated with issuing the securities (such as costs associated with creating and documenting the securities). If you were to sell your securities in the secondary market, if any, the price you would receive for your securities may be less than the price you paid for them. The price of your securities in the secondary market, if any, at any time after issuance will vary based on many factors, including the value of the Reference Asset and changes in market conditions, and cannot be predicted with accuracy. The securities are not designed to be short-term trading instruments, and you should, therefore, be able and willing to hold the securities to maturity. Any sale of the securities prior to maturity could result in a loss to you.

# If we were to repurchase your securities immediately after the Original Issue Date, the price you receive may be higher than the Estimated Initial Value of the securities.

Although not obligated to do so, for a predetermined period of time after the Original Issue Date, if we were to buy back your securities, the purchase price you would receive (and which may be shown on your customer account statements) is expected to exceed the Estimated Initial Value, assuming all other market conditions remain the same. This pricing differential is only temporary and the excess amount is expected to decline on an approximate straight line basis to zero over a period of approximately six months from the Original Issue Date. The length of this period is generally dictated by market conditions. Thereafter, if you are able to sell your securities, the price you would receive would be based on the market value of the securities at that time, which would take into account factors including, but not limited to, then-prevailing market conditions, the relevant Reference Asset, our creditworthiness and transaction costs.

### The securities lack liquidity.

The securities will not be listed on any securities exchange. HSBC Securities (USA) Inc. is not required to offer to purchase the securities in the secondary market, if any exists. Even if there is a secondary market, it may not provide enough liquidity to allow you to trade or sell the securities easily. Because other dealers are not likely to make a secondary market for the securities, the price at which you may be able to trade your securities is likely to depend on the price, if any, at which HSBC Securities (USA) Inc. is willing to buy the securities.

### Potential conflicts of interest may exist.

HSBC and its affiliates play a variety of roles in connection with the issuance of the securities, including acting as calculation agent and hedging our obligations under the securities. In performing these duties, the economic interests of the calculation agent and other affiliates of ours are potentially adverse to your interests as an investor in the securities. We will not have any obligation to consider your interests as a holder of the securities in taking any action that might affect the value of your securities.

### Uncertain tax treatment.

For a discussion of the U.S. federal income tax consequences of your investment in a security, please see the discussion under "U.S. Federal Income Tax Considerations" herein and the discussion under "U.S. Federal Income Tax Considerations" in the accompanying prospectus supplement.

### **ILLUSTRATIVE EXAMPLES**

The following table and examples are provided for illustrative purposes only and are hypothetical. They do not purport to be representative of every possible scenario concerning increases or decreases in the level of the Reference Asset relative to its Initial Level. We cannot predict the Final Level of the Reference Asset. The assumptions we have made in connection with the illustrations set forth below may not reflect actual events, and the hypothetical Initial Level used in the table and examples below is not expected to be the actual Initial Level of the Reference Asset. You should not take this illustration or these examples as an indication or assurance of the expected performance of the Reference Asset or the return on your securities. The Final Settlement Value may be less than the amount that you would have received from a conventional debt security with the same stated maturity, including such a security issued by HSBC. The numbers appearing in the table below and following examples have been rounded for ease of analysis.

The table below illustrates the Final Settlement Value on a \$1,000 investment in the securities for a hypothetical range of Reference Returns from -100% to +100%. The following results are based solely on the assumptions outlined below. The "Hypothetical Return on the Securities" as used below is the number, expressed as a percentage, that results from comparing the Payment at Maturity per \$1,000 Principal Amount to \$1,000. The potential returns described here assume that your securities are held to maturity. You should consider carefully whether the securities are suitable to your investment goals. The following table and examples assume the following:

- Principal Amount: \$1,000
- Hypothetical Initial Level: 14,000.00
- Upside Participation Rate: 100%
- Hypothetical Buffer Level: -15% (The actual Buffer Level will be determined on the Pricing Date and will be between -15% and -20%)

The actual Initial Level will be determined on the Pricing Date.

Hypothetical Final Level	Hypothetical Reference Return	Hypothetical Payment at Maturity	Hypothetical Return on the Securities
28,000.00	100.00%	\$2,000.00	100.00%
25,200.00	80.00%	\$1,800.00	80.00%
22,400.00	60.00%	\$1,600.00	60.00%
19,600.00	40.00%	\$1,400.00	40.00%
18,200.00	30.00%	\$1,300.00	30.00%
16,800.00	20.00%	\$1,200.00	20.00%
16,100.00	15.00%	\$1,150.00	15.00%
15,400.00	10.00%	\$1,100.00	10.00%
14,700.00	5.00%	\$1,050.00	5.00%
14,280.00	2.00%	\$1,020.00	2.00%
14,140.00	1.00%	\$1,010.00	1.00%
14,000.00	0.00%	\$1,000.00	0.00%
13,860.00	-1.00%	\$1,000.00	0.00%
13,720.00	-2.00%	\$1,000.00	0.00%
13,300.00	-5.00%	\$1,000.00	0.00%
12,600.00	-10.00%	\$1,000.00	0.00%
11,900.00	-15.00%	\$1,000.00	0.00%
11,200.00	-20.00%	\$950.00	-5.00%
9,800.00	-30.00%	\$850.00	-15.00%
8,400.00	-40.00%	\$750.00	-25.00%
5,600.00	-60.00%	\$550.00	-45.00%
2,800.00	-80.00%	\$350.00	-65.00%
0.00	-100.00%	\$150.00	-85.00%

The following examples indicate how the Final Settlement Value would be calculated with respect to a hypothetical \$1,000 investment in the securities.

### Example 1: The level of the Reference Asset increases from the Initial Level of 14,000.00 to a Final Level of 15,400.00.

Reference Return:	10.00%
Final Settlement Value:	\$1,100.00

Because the Reference Return is positive, the Final Settlement Value would be \$1,100.00 per \$1,000 Principal Amount, calculated as follows:

\$1,000 + (\$1,000 × Reference Return × Upside Participation Rate)

= \$1,000 + (\$1,000 × 10.00% × 100%)

= \$1,100.00

Example 1 shows that you will receive the return of your principal investment plus a return equal to the Reference Return multiplied by the Participation Rate of 100% when the Reference Asset appreciates.

### Example 2: The level of the Reference Asset decreases from the Initial Level of 14,000.00 to a Final Level of 13,300.00.

Reference Return:	-5.00%
Final Settlement Value:	\$1,000.00

Because the Reference Return is less than zero but greater than the hypothetical Buffer Level of -15%, the Final Settlement Value would be \$1,000.00 per \$1,000 Principal Amount (a zero return).

### Example 3: The level of the Reference Asset decreases from the Initial Level of 14,000.00 to a Final Level of 8,400.00

Reference Return:	-40.00%
Final Settlement Value:	\$750.00

Because the Reference Return is less than the hypothetical Buffer Level of -15%, the Final Settlement Value would be \$750.00 per \$1,000 Principal Amount, calculated as follows:

\$1,000 + (\$1,000 × (Reference Return + 15%)) = \$1,000 + (\$1,000 × (-40.00% +15%)) = \$750.00

Example 3 shows that you are exposed on a 1-to-1 basis to declines in the level of the Reference Asset beyond the hypothetical Buffer Level of -15%. YOU MAY LOSE UP TO BETWEEN 80% AND 85% (TO BE DETERMINED ON THE PRICING DATE) OF THE PRINCIPAL AMOUNT OF YOUR SECURITIES.

### THE DOW JONES INDUSTRIAL AVERAGE<sup>SM</sup> ("INDU")

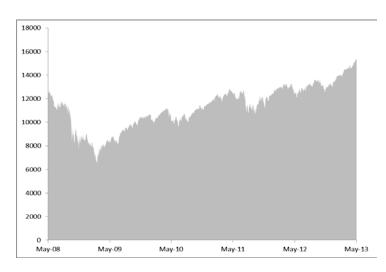
### **Description of the INDU**

The INDU is a price-weighted index compromised of 30 blue chip stocks considered to be the leaders in their industry. It is intended to be a measure of the entire U.S. market, covering a diverse set of industries such as financial services, technology, retail, entertainment and consumer goods, but excluding the transportation and utilities industries.

For more information about the INDU, see "The Dow Jones Industrial Average<sup>SM</sup>" on page S-25 of the accompanying Equity Index Underlying Supplement.

### **Historical Performance of the INDU**

The following graph sets forth the historical performance of the INDU based on the daily historical closing levels from May 22, 2008 through May 22, 2013. The closing level for the INDU on May 22, 2013 was 15,307.17. We obtained the closing levels below from the Bloomberg Professional<sup>®</sup> service. We have not undertaken any independent review of, or made any due diligence inquiry with respect to, the information obtained from the Bloomberg Professional<sup>®</sup> service.



The historical levels of the INDU should not be taken as an indication of future performance, and no assurance can be given as to the Official Closing Level of the INDU on the Final Valuation Date.

### License Agreement

S&P<sup>®</sup> is a registered trademark of Standard & Poor's Financial Services LLC and Dow Jones<sup>®</sup>, DJIA<sup>®</sup>, The Dow<sup>®</sup> and Dow Jones Industrial Average<sup>SM</sup> are trademarks of Dow Jones Trademark Holdings LLC ("Dow Jones") and have been licensed for use by S&P Dow Jones Indices LLC and its affiliates and sublicensed for certain purposes by HSBC. The Dow Jones Industrial Average<sup>SM</sup> (the "Index") is a product of S&P Dow Jones Indices LLC and/or its affiliates, and has been licensed for use by HSBC.

The securities are not sponsored, endorsed, sold or promoted by S&P Dow Jones Indices LLC, Dow Jones, Standard & Poor's Financial Services LLC or any of their respective affiliates (collectively, "S&P Dow Jones Indices"). S&P Dow Jones Indices makes no representation or warranty, express or implied, to the holders of the securities or any member of the public regarding the advisability of investing in securities generally or in the securities particularly or the ability of the Index to track general market performance. S&P Dow Jones Indices' only relationship to HSBC with respect to the Index is the licensing of the Index and certain trademarks, service marks and/or trade names of S&P Dow Jones Indices. The Index is determined, composed and calculated by S&P Dow Jones Indices without regard to HSBC or the securities. S&P Dow Jones Indices has no obligation to take the needs of HSBC or the holders of the securities into consideration in determining, composing or calculating the Index. S&P Dow Jones Indices is not responsible for and has not participated in the determination of the prices, and amount of the securities or the timing of the issuance or sale of the securities or in the determination or calculation of the equation by which the securities are to be converted into cash. S&P Dow Jones Indices has no obligation or liability in connection with the administration, marketing or trading of the securities. There is no assurance that investment products based on the Index will accurately track index performance or provide positive investment returns. S&P Dow Jones Indices LLC is not an investment advisor. Inclusion of a security within the Index is not a recommendation by S&P Dow Jones Indices to buy, sell, or hold such security, nor is it considered to be investment advice. Notwithstanding the foregoing, CME Group Inc. and its affiliates may independently issue and/or sponsor financial products unrelated to the securities currently being issued by HSBC, but which may be similar to and competitive with the securities. In addition, CME Group Inc. and its affiliates may trade financial products which are linked to the performance of the Index. It is possible that this trading activity will affect the value of the Index and the securities.

S&P DOW JONES INDICES DOES NOT GUARANTEE THE ADEQUACY, ACCURACY, TIMELINESS AND/OR THE COMPLETENESS OF THE INDEX OR ANY DATA RELATED THERETO OR ANY COMMUNICATION, INCLUDING BUT NOT LIMITED TO, ORAL OR WRITTEN COMMUNICATION (INCLUDING ELECTRONIC COMMUNICATIONS) WITH RESPECT THERETO. S&P DOW JONES

INDICES SHALL NOT BE SUBJECT TO ANY DAMAGES OR LIABILITY FOR ANY ERRORS, OMISSIONS, OR DELAYS THEREIN. S&P DOW JONES INDICES MAKES NO EXPRESS OR IMPLIED WARRANTIES, AND EXPRESSLY DISCLAIMS ALL WARRANTIES, OF MERCHANTABILITY OR FITNESS FOR A PARTICULAR PURPOSE OR USE OR AS TO RESULTS TO BE OBTAINED BY HSBC, HOLDERS OF THE SECURITIES, OR ANY OTHER PERSON OR ENTITY FROM THE USE OF THE INDEX OR WITH RESPECT TO ANY DATA RELATED THERETO. WITHOUT LIMITING ANY OF THE FOREGOING, IN NO EVENT WHATSOEVER SHALL S&P DOW JONES INDICES BE LIABLE FOR ANY INDIRECT, SPECIAL, INCIDENTAL, PUNITIVE, OR CONSEQUENTIAL DAMAGES INCLUDING, BUT NOT LIMITED TO, LOSS OF PROFITS, TRADING LOSSES, LOST TIME OR GOODWILL, EVEN IF THEY HAVE BEEN ADVISED OF THE POSSIBLITY OF SUCH DAMAGES, WHETHER IN CONTRACT, TORT, STRICT LIABILITY, OR OTHERWISE. THERE ARE NO THIRD PARTY BENEFICIARIES OF ANY AGREEMENTS OR ARRANGEMENTS BETWEEN S&P DOW JONES INDICES AND HSBC, OTHER THAN THE LICENSORS OF S&P DOW JONES INDICES.

### SUPPLEMENTAL PLAN OF DISTRIBUTION (CONFLICTS OF INTEREST)

We have appointed HSBC Securities (USA) Inc., an affiliate of HSBC, as the agent for the sale of the securities. Pursuant to the terms of a distribution agreement, HSBC Securities (USA) Inc. will purchase the securities from HSBC at the price to public less the underwriting discount set forth on the cover page of the pricing supplement to which this free writing prospectus relates, for distribution to other registered broker-dealers, or will offer the securities directly to investors. HSBC Securities (USA) Inc. proposes to offer the securities at the price to public set forth on the cover page of this free writing prospectus. HSBC USA Inc. or one of our affiliates may pay varying underwriting discounts of up to 3.50% and referral fees of up to 1.60% per \$1,000 Principal Amount of securities in connection with the distribution of the securities to other registered broker-dealers. In no case will the sum of the underwriting discounts and referral fees exceed 3.60% per \$1,000 Principal Amount.

An affiliate of HSBC has paid or may pay in the future an amount to broker-dealers in connection with the costs of the continuing implementation of systems to support the securities.

In addition, HSBC Securities (USA) Inc. or another of its affiliates or agents may use the pricing supplement to which this free writing prospectus relates in market-making transactions after the initial sale of the securities, but is under no obligation to make a market in the securities and may discontinue any market-making activities at any time without notice.

See "Supplemental Plan of Distribution (Conflicts of Interest)" on page S-49 in the prospectus supplement.

### **U.S. FEDERAL INCOME TAX CONSIDERATIONS**

There is no direct legal authority as to the proper tax treatment of the securities, and therefore significant aspects of the tax treatment of the securities are uncertain as to both the timing and character of any inclusion in income in respect of the securities. Under one approach, a security should be treated as a pre-paid executory contract with respect to the Reference Asset. We intend to treat the securities consistent with this approach. Pursuant to the terms of the securities, you agree to treat the securities under this approach for all U.S. federal income tax purposes. Subject to the limitations described therein, and based on certain factual representations received from us, in the opinion of our special U.S. tax counsel, Morrison & Foerster LLP, it is reasonable to treat a security as a pre-paid executory contract with respect to the Reference Asset. Pursuant to this approach, we do not intend to report any income or gain with respect to the securities prior to their maturity or an earlier sale or exchange and we intend to treat any gain or loss upon maturity or an earlier sale or exchange as long-term capital gain or loss, provided that you have held the security for more than one year at such time for U.S. federal income tax purposes.

We will not attempt to ascertain whether any of the entities whose stock is included in, or owned by, the Reference Asset, as the case may be, would be treated as a passive foreign investment company ("PFIC") or United States real property holding corporation ("USRPHC"), both as defined for U.S. federal income tax purposes. If one or more of the entities whose stock is included in, or owned by, the Reference Asset, as the case may be, were so treated, certain adverse U.S. federal income tax consequences might apply. You should refer to information filed with the SEC and other authorities by the entities whose stock is included in, or owned by, the Reference Asset, as the case may be, and consult your tax advisor regarding the possible consequences to you if one or more of the entities whose stock is included in, or owned by, the Reference Asset, as the case may be, is or becomes a PFIC or a USRPHC.

Withholding and reporting requirements under the legislation enacted on March 18, 2010 (as discussed beginning on page S-48 of the prospectus supplement) will generally apply to payments made after December 31, 2013. However, this withholding tax will not be imposed on payments pursuant to obligations outstanding on January 1, 2014. Additionally, withholding due to any payment being treated as a "dividend equivalent" (as discussed beginning on page S-47 of the prospectus supplement) will begin no earlier than January 1, 2014. Holders are urged to consult with their own tax advisors regarding the possible implications of this recently enacted legislation on their investment in the securities.

For a discussion of the U.S. federal income tax consequences of your investment in a security, please see the discussion under "U.S. Federal Income Tax Considerations" in the accompanying prospectus supplement.

### TABLE OF CONTENTS

#### **Free Writing Prospectus**

i iee winning i iospectus	
General	FWP-5
Payment at Maturity	FWP-5
Investor Suitability	FWP-6
Risk Factors	FWP-7
Illustrative Examples	FWP-9
The Dow Jones Industrial Average <sup>SM</sup>	FWP-11
Supplemental Plan of Distribution (Conflicts of Interest)	FWP-12
U.S. Federal Income Tax Considerations	FWP-12

#### **Equity Index Underlying Supplement**

The S&P 500® IndexS-6The S&P 100® IndexS-10The S&P 100® IndexS-14The S&P 500 Low Volatility IndexS-18The Russell 2000® IndexS-21The Dow Jones Industrial Average <sup>SM</sup> S-25The Hang Seng China Enterprises Index®S-27The Korea Stock Price Index 200S-33MSCI IndicesS-36The EURO STOXX 50® IndexS-40The ONJAQ-100 IndexS-42The TOPIX® IndexS-46The NASDAQ-100 IndexS-53The Nikkei 225 IndexS-56The FTSE™ 100 IndexS-58Other ComponentsS-60Additional Terms of the NotesS-60	Risk Factors	S-1
The S&P 100® IndexS-10The S&P MidCap 400® IndexS-14The S&P 500 Low Volatility IndexS-18The Russell 2000® IndexS-21The Dow Jones Industrial AverageS-25The Hang Seng China Enterprises Index®S-27The Hang Seng® IndexS-30The Korea Stock Price Index 200S-33MSCI IndicesS-36The EURO STOXX 50® IndexS-40The PHLX Housing Sector <sup>SM</sup> IndexS-42The TOPIX® IndexS-46The NASDAQ-100 Index®S-53The Nikkei 225 IndexS-56The FTSE™ 100 IndexS-58Other ComponentsS-60		
The S&P MidCap 400® IndexS-14The S&P 500 Low Volatility IndexS-18The Russell 2000® IndexS-21The Dow Jones Industrial AverageSMS-25The Hang Seng China Enterprises Index®S-27The Korea Stock Price Index 200S-33MSCI IndicesS-36The EURO STOXX 50® IndexS-40The PHLX Housing SectorSM IndexS-42The TOPIX® IndexS-46The NASDAQ-100 Index®S-53The Nikkei 225 IndexS-56The FTSE™ 100 IndexS-58Other ComponentsS-60		
The S&P 500 Low Volatility IndexS-18The Russell 2000® IndexS-21The Dow Jones Industrial AverageSMS-25The Hang Seng China Enterprises Index®S-27The Hang Seng® IndexS-30The Korea Stock Price Index 200S-33MSCI IndicesS-36The EURO STOXX 50® IndexS-40The PHLX Housing SectorSM IndexS-42The TOPIX® IndexS-46The NASDAQ-100 Index®S-53The Nikkei 225 IndexS-56The FTSE™ 100 IndexS-58Other ComponentsS-60		
The Russell 2000® IndexS-21The Dow Jones Industrial AverageSMS-25The Hang Seng China Enterprises Index®S-27The Hang Seng® IndexS-30The Korea Stock Price Index 200S-33MSCI IndicesS-36The EURO STOXX 50® IndexS-40The PHLX Housing SectorSM IndexS-42The TOPIX® IndexS-46The NASDAQ-100 Index®S-53The Nikkei 225 IndexS-56The FTSE™ 100 IndexS-58Other ComponentsS-60	The S&P MidCap 400 <sup>®</sup> Index	S-14
The Dow Jones Industrial AverageS-25The Hang Seng China Enterprises IndexS-27The Hang Seng © IndexS-30The Korea Stock Price Index 200S-33MSCI IndicesS-36The EURO STOXX 50® IndexS-40The PHLX Housing Sector <sup>SM</sup> IndexS-42The TOPIX® IndexS-49S&P BRIC 40 IndexS-53The Nikkei 225 IndexS-56The FTSE™ 100 IndexS-58Other ComponentsS-60		S-18
The Hang Seng China Enterprises Index®S-27The Hang Seng® IndexS-30The Korea Stock Price Index 200S-33MSCI IndicesS-36The EURO STOXX 50® IndexS-40The PHLX Housing Sector <sup>SM</sup> IndexS-42The TOPIX® IndexS-46The NASDAQ-100 Index®S-53The Nikkei 225 IndexS-56The FTSE™ 100 IndexS-58Other ComponentsS-60		S-21
The Hang Seng® IndexS-30The Korea Stock Price Index 200S-33MSCI IndicesS-36The EURO STOXX 50® IndexS-40The PHLX Housing Sector <sup>SM</sup> IndexS-42The TOPIX® IndexS-46The NASDAQ-100 Index®S-49S&P BRIC 40 IndexS-53The Nikkei 225 IndexS-56The FTSE™ 100 IndexS-58Other ComponentsS-60	The Dow Jones Industrial Average <sup>SM</sup>	S-25
The Korea Stock Price Index 200S-33MSCI IndicesS-36The EURO STOXX 50® IndexS-40The PHLX Housing Sector <sup>SM</sup> IndexS-42The TOPIX® IndexS-46The NASDAQ-100 Index®S-49S&P BRIC 40 IndexS-53The FTSE™ 100 IndexS-56The FTSE™ 100 IndexS-58Other ComponentsS-60		S-27
MSCI IndicesS-36The EURO STOXX 50® IndexS-40The PHLX Housing SectorSM IndexS-42The TOPIX® IndexS-46The NASDAQ-100 Index®S-49S&P BRIC 40 IndexS-53The Nikkei 225 IndexS-56The FTSE™ 100 IndexS-58Other ComponentsS-60	The Hang Seng <sup>®</sup> Index	S-30
The EURO STOXX 50® IndexS-40The PHLX Housing Sector SM IndexS-42The TOPIX® IndexS-46The NASDAQ-100 Index®S-49S&P BRIC 40 IndexS-53The Nikkei 225 IndexS-56The FTSETM 100 IndexS-58Other ComponentsS-60	The Korea Stock Price Index 200	S-33
The PHLX Housing Sector The TOPIX® IndexS-42The TOPIX® IndexS-46The NASDAQ-100 Index®S-49S&P BRIC 40 IndexS-53The Nikkei 225 IndexS-56The FTSETM 100 IndexS-58Other ComponentsS-60		S-36
The TOPIX® IndexS-46The NASDAQ-100 Index®S-49S&P BRIC 40 IndexS-53The Nikkei 225 IndexS-56The FTSETM 100 IndexS-58Other ComponentsS-60		S-40
The NASDAQ-100 Index <sup>®</sup> S-49   S&P BRIC 40 Index S-53   The Nikkei 225 Index S-56   The FTSE™ 100 Index S-58   Other Components S-60		S-42
S&P BRIC 40 Index S-53   The Nikkei 225 Index S-56   The FTSE™ 100 Index S-58   Other Components S-60	The TOPIX <sup>®</sup> Index	S-46
The Nikkei 225 IndexS-56The FTSE™ 100 IndexS-58Other ComponentsS-60	The NASDAQ-100 Index <sup>®</sup>	S-49
The FTSE™ 100 IndexS-58Other ComponentsS-60	S&P BRIC 40 Index	S-53
Other Components S-60	The Nikkei 225 Index	S-56
	The FTSE™ 100 Index	S-58
	Other Components	S-60
		S-60

#### **Prospectus Supplement**

i respectus supplement	
Risk Factors	S-3
Risks Relating to Our Business	S-3
Risks Relating to All Note Issuances	S-3
Pricing Supplement	S-7
Description of Notes	S-8
Use of Proceeds and Hedging	S-30
Certain ERISA Considerations	S-30
U.S. Federal Income Tax Considerations	S-32
Supplemental Plan of Distribution (Conflicts of Interest)	S-49

#### Prospectus

About this Prospectus Risk Factors
Where You Can Find More Information
Special Note Regarding Forward-Looking Statements
HSBC USA Inc.
Use of Proceeds
Description of Debt Securities
Description of Preferred Stock
Description of Warrants
Description of Purchase Contracts
Description of Units
Book-Entry Procedures
Limitations on Issuances in Bearer Form
U.S. Federal Income Tax Considerations Relating to Debt Securities
Plan of Distribution (Conflicts of Interest)
Notice to Canadian Investors
Notice to EEA Investors
Certain ERISA Matters
Legal Opinions
Experts

You should only rely on the information contained in this free writing prospectus, the accompanying Equity Index Underlying Supplement, prospectus supplement and prospectus. We have not authorized anyone to provide you with information or to make any representation to you that is not contained in this free writing prospectus, the accompanying Equity Index Underlying Supplement, prospectus supplement and prospectus. If anyone provides you with different or inconsistent information, you should not rely on it. This free writing prospectus, the accompanying Equity Index Underlying Supplement, prospectus supplement and prospectus are not an offer to sell these securities, and these documents are not soliciting an offer to buy these securities, in any jurisdiction where the offer or sale is not permitted. You should not, under any circumstances, assume that the information in this free writing prospectus, the accompanying Equity Index Underlying Supplement, prospectus supplement and prospectus is correct on any date after their respective dates.

## **HSBC USA Inc.**

## \$ Buffered Uncapped Market Participation Securities Linked to the Dow Jones Industrial Average<sup>SM</sup>

June 3, 2013

### FREE WRITING PROSPECTUS