

Filed Pursuant to Rule 433 Registration No. 333-158385 June 2, 2009 FREE WRITING PROSPECTUS (To Prospectus dated April 2, 2009, Prospectus Supplement dated April 9, 2009, and Product Supplement dated April 9, 2009)

HSBC USA Inc.

\$[●]

Knock-Out Buffer Notes Linked to a Weighted Basket of Five Components, Consisting of the Hang Seng China Enterprises Index, the Korea Stock Price Index 200, the MSCI Taiwan Index, the Hang Seng® Index and the MSCI Singapore Index due December 9, 2010

General

- Terms used in this free writing prospectus are described or defined in the product supplement, prospectus supplement and prospectus. The notes offered will have the terms described in the product supplement, prospectus supplement and prospectus. The notes are not principal protected, and you may lose up to 100.00% of your initial
- This debt is not guaranteed under the Federal Deposit Insurance Corporation's Temporary Liquidity Guarantee Program.
- All references to "Enhanced Market Participation Notes" in the product supplement shall refer to these Knock-Out Buffer Notes.
- This free writing prospectus relates to a single note offering. The purchaser of a note will acquire a security linked to the single reference asset described below.
- Although the offering relates to a reference asset, you should not construe that fact as a recommendation as to the merits of acquiring an investment linked to the reference asset, any index comprising the reference asset or any component security included in any such index or as to the suitability of an investment in the related notes.
- Senior unsecured obligations of HSBC USA Inc. maturing December 9, 2010.
- Minimum denominations of \$5,000 and integral multiples of \$1,000 in excess thereof.

If the terms of the notes set forth below are inconsistent with those described in the accompanying product supplement, the terms set forth below will supersede.

Key Terms

Reference Asset:

The notes are linked to a weighted basket consisting of the Hang Seng China Enterprises Index ("HSCEI"), the Korea Stock Price Index 200 ("KOSPI2"), the MSCI Taiwan Index ("TWY"), the Hang Seng® Index ("HSI") and the MSCI Singapore Index ("SGY") (each a "basket component" or an "index" and together, the "indices" or "basket components").

Component Weightings:

The HSCEI weighting is 33.00%; the KOSPI2 weighting is 23.00%; the TWY weighting is 20.00%; the HSI weighting is 16.00%; and the SGY weighting is 8.00% (each a "component weighting" and collectively the "component weightings").

Knock-Out Event:

A knock-out event occurs if on any date of determination during the observation period, the basket closing level (as defined below) has decreased,

as compared to the basket starting level, by more than the knock-out buffer amount.

Knock-Out Buffer Amount:

Contingent Minimum Return: Principal Amount: 0.50% \$1,000 per note. June 5, 2009 Trade Date: Pricing Date: June 5, 2009

Original Issue Date: June 10, 2009 Final Valuation Date:

December 6, 2010, subject to adjustment as described herein and in the accompanying product supplement. Observation Period: The period beginning on and excluding the pricing date and ending on and including the final valuation date.

Maturity Date: 3 business days after the final valuation date and is expected to be December 9, 2010. The maturity date is subject to further adjustment as

described under "Market Disruption Events" herein and under "Specific Terms of the Notes — Market Disruption Events" in the accompanying product supplement.

Payment at Maturity:

30.00%

If a knock-out event has occurred, you will receive a cash payment on the maturity date that will reflect the performance of the reference asset.

Under these circumstances, your payment at maturity per \$1,000 principal amount note will be calculated as follows:

\$1,000 + (\$1,000 x Basket Return)

If a knock-out event has occurred and the basket ending level is less than the basket starting level, you will lose some or all of your investment. This means that if the basket return is -100.00%, you will lose your entire investment.

If a knock-out event has not occurred, you will receive a cash payment on the maturity date that will reflect the performance of the reference asset, subject to the contingent minimum return. If a knock-out event has not occurred, your payment at maturity per \$1,000 principal amount note will equal \$1,000 plus the product of (a) \$1,000 multiplied by (b) the greater of (i) the basket return and (ii) the contingent minimum return. For additional clarification, please see "What is the Total Return on the Notes at Maturity Assuming a Range of Performance for the Reference Asset?"

Basket Return:

The quotient, expressed as a percentage, of (i) the basket ending level minus the basket starting level divided by (ii) the basket starting level, expressed as a formula:

Basket Ending Level - Basket Starting Level

Basket Starting Level

Basket Starting Level:

Set equal to 100 on the pricing date.

Basket Ending Level: The basket closing level on the final valuation date.

Basket Closing Level: On any date of determination during the observation period, the basket closing level will be calculated as follows:

100 x [1 + (HSCEI return x 33.00%) + (KOSPI2 return x 23.00%) + (TWY return x 20.00%) + (HSI return x 16.00%) + (SGY return x 8.00%)] Each of the returns set forth in the formula above refers to the index return for the relevant basket component, which reflects the performance of the relevant basket component, expressed as a percentage, from the index starting level of that basket component on the pricing date to the official

closing level of that basket component on the relevant date of determination during the observation period.

With respect to HSCEI, [●], with respect to KOSPI2, [●], with respect to TWY, [●], with respect to HSI, [●] and with respect to SGY, [●], in each Index Starting Level: case representing the official closing level (as defined below) of the respective basket component as determined by the calculation agent on the

With respect to each basket component, the closing level on any scheduled trading day as determined by the calculation agent and displayed on Official Closing Level:

Bloomberg Professional® service page "HSCEI <INDEX>" with respect to HSCEI, page "KOSPI2 <INDEX>" with respect to KOSPI2, page "TWY <INDEX>" with respect to TWY, page "HSI <INDEX>" with respect to HSI and page "SGY <INDEX>" with respect to SGY. 4042K0XK6 / [●]

CUSIP/ISIN:

Form of Notes:

The notes will not be listed on any U.S. securities exchange or quotation system. Listina:

Investment in the notes involves certain risks. You should refer to "Selected Risk Considerations" beginning on page 5 of this document and "Risk Factors" on page PS-4 of the product supplement and page S-3 of the prospectus supplement.

Neither the Securities and Exchange Commission nor any state securities commission has approved or disapproved of the notes or determined that this free writing prospectus, or the accompanying product supplement, prospectus supplement and prospectus, is truthful or complete. Any representation to the contrary is a criminal offense.

The notes are not deposit liabilities or other obligations of a bank and are not insured by the Federal Deposit Insurance Corporation or any other governmental agency of the United States or any other jurisdiction. We may use this free writing prospectus in the initial sale of notes. In addition, HSBC Securities (USA) Inc. or another of our affiliates or agents may use this free writing prospectus in market-making transactions in any notes after their initial sale. Unless we or our agent informs you otherwise in the confirmation of sale, this free writing prospectus is being used in a market-making transaction.

We have appointed J.P. Morgan Securities Inc. as placement agent for the sale of the notes. J.P. Morgan Securities Inc. will offer the notes to investors directly or through other registered broker-dealers.

	Price to Public ^{**}	Fees and Commissions	Proceeds to Issuer	
Per Note	\$1,000	[●]	[●]	
Total	[●]	[●]	[•]	

⁽¹⁾ Certain fiduciary accounts will pay a purchase price of \$[●] per note, and the placement agents with respect to sales made to such accounts will forgo any fees.

Additional Terms Specific to the Notes

This free writing prospectus relates to a single note offering linked to the reference asset identified on the cover page. The purchaser of a note will acquire a security linked to the reference asset. We reserve the right to withdraw, cancel or modify any offering and to reject orders in whole or in part. Although the note offering relates only to a single reference asset identified on the cover page, you should not construe that fact as a recommendation as to the merits of acquiring an investment linked to the reference asset, any index comprising the reference asset or any securities comprising any such index or as to the suitability of an investment in the notes.

You should read this document together with the prospectus dated April 2, 2009, the prospectus supplement dated April 9, 2009 and the product supplement dated April 9, 2009. You should carefully consider, among other things, the matters set forth in "Selected Risk Considerations" beginning on page 5 of this free writing prospectus and "Risk Factors" on page PS-4 of the product supplement and page S-3 of the prospectus supplement, as the notes involve risks not associated with conventional debt securities. All references to "Enhanced Market Participation Notes" in the product supplement shall refer to these Knock-Out Buffer Notes. We urge you to consult your investment, legal, tax, accounting and other advisers before you invest in the notes. As used herein, references to "HSBC", "we", "us" and "our" are to HSBC USA Inc. (rated A1 by Moody's Investors Services Limited and AA- by Standard & Poor's, a division of The McGraw-Hill Companies, Inc.)*

HSBC USA Inc. has filed a registration statement (including a prospectus, a prospectus supplement and a product supplement) with the U.S. Securities and Exchange Commission ("SEC") for the offering to which this free writing prospectus relates. Before you invest, you should read the prospectus, prospectus supplement and product supplement in that registration statement and other documents HSBC USA Inc. has filed with the SEC for more complete information about HSBC USA Inc. and this offering. You may get these documents for free by visiting EDGAR on the SEC Web site at www.sec.gov. Alternatively, HSBC USA Inc. or any dealer participating in this offering will arrange to send you the prospectus, prospectus supplement and product supplement if you request them by calling toll-free 1 888 800 4722.

You may also obtain:

- the product supplement at www.sec.gov/Archives/edgar/data/83246/000114420409019791/v145840 424b2.htm
- the prospectus supplement at www.sec.gov/Archives/edgar/data/83246/000114420409019785/v145824_424b2.htm
- the prospectus at www.sec.gov/Archives/edgar/data/83246/000104746909003736/0001047469-09-003736-index.htm

We are using this free writing prospectus to solicit from you an offer to purchase the notes. You may revoke your offer to purchase the notes at any time prior to the time at which we accept your offer by notifying HSBC Securities (USA) Inc. We reserve the right to change the terms of, or reject any offer to purchase, the notes prior to their issuance. In the event of any material changes to the terms of the notes, we will notify you.

* A credit rating reflects the creditworthiness of HSBC USA Inc. and is not indicative of the market risk associated with the notes or the reference asset, nor is it a recommendation to buy, sell or hold securities, and it may be subject to revision or withdrawal at any time by the assigning rating organization. The notes themselves have not been independently rated. Each rating should be evaluated independently of any other rating. However, because the return on the notes is dependent upon factors in addition to our ability to pay our obligations under the notes, such as the official closing level of the reference asset, an improvement in our credit ratings, financial condition or results of operations is not expected to have a positive effect on the trading value of the notes.

What Is the Total Return on the Notes at Maturity Assuming a Range of Performance for the Reference Asset?

The following table illustrates the hypothetical total return at maturity on the notes. The "total return" as used in this free writing prospectus is the number, expressed as a percentage, that results from comparing the payment at maturity per \$1,000 principal amount note to \$1,000. The hypothetical total returns set forth below assume a knock-out buffer amount of 30.00% and a contingent minimum return on the notes of 0.50%. The hypothetical total returns set forth below are for illustrative purposes only and may not be the actual total returns applicable to a purchaser of the notes. The numbers appearing in the following table and examples have been rounded for ease of analysis.

Basket Ending Level	Basket Return	Total Return	
· ·		Knock Out Event Has Not Occurred ⁽¹⁾	Knock Out Event Has Occurred ⁽²⁾
180.00	80.00%	80.00%	80.00%
165.00	65.00%	65.00%	65.00%
150.00	50.00%	50.00%	50.00%
140.00	40.00%	40.00%	40.00%
130.00	30.00%	30.00%	30.00%
120.00	20.00%	20.00%	20.00%
115.00	15.00%	15.00%	15.00%
110.00	10.00%	10.00%	10.00%
106.00	6.00%	6.00%	6.00%
105.00	5.00%	5.00%	5.00%
102.50	2.50%	2.50%	2.50%
100.00	0.00%	0.50%	0.00%
95.00	-5.00%	0.50%	-5.00%
90.00	-10.00%	0.50%	-10.00%
85.00	-15.00%	0.50%	-15.00%
80.00	-20.00%	0.50%	-20.00%
70.00	-30.00%	0.50%	-30.00%
60.00	-40.00%	N/A	-40.00%
50.00	-50.00%	N/A	-50.00%
40.00	-60.00%	N/A	-60.00%
30.00	-70.00%	N/A	-70.00%
20.00	-80.00%	N/A	-80.00%
10.00	-90.00%	N/A	-90.00%
0.00	-100.00%	N/A	-100.00%

⁽¹⁾ The basket closing level has not declined, as compared to the basket starting level, by more than 30.00% at any time during the observation period.

⁽²⁾ The basket closing level has declined, as compared to the basket starting level, by more than 30.00% at any time during the observation period.

Hypothetical Examples of Amounts Payable at Maturity

The following examples illustrate how the total returns set forth in the table above are calculated.

Example 1: A knock-out event has not occurred, and the level of the reference asset increases from the basket starting level of 100.00 to a basket ending level of 100.25. Because a knock-out event has not occurred and the basket return of 0.25% is less than the contingent minimum return of 0.50%, the investor benefits from the contingent minimum return and receives a payment at maturity of \$1,002.50 per \$1,000 principal amount note.

Example 2: A knock-out event has not occurred, and the level of the reference asset decreases from the basket starting level of 100.00 to a basket ending level of 85.00. Because a knock-out event has not occurred and the basket return of -15.00% is less than the contingent minimum return of 0.50%, the investor benefits from the contingent minimum return and receives a payment at maturity of \$1,005.00 per \$1,000 principal amount note.

Example 3: A knock-out event has not occurred, and the level of the reference asset increases from the basket starting level of 100.00 to a basket ending level of 110.00. Because a knock-out event has not occurred the basket return of 10.00% is greater than the contingent minimum return of 0.50%, the investor receives a payment at maturity of \$1,100.00 per \$1000 principal amount note, calculated as follows:

$$1,000 + (1,000 \times 10.00\%) = 1,100.00$$

Example 4: A knock-out event has occurred, and the level of the reference asset decreases from the basket starting level of 100.00 to a basket ending level of 90.00. Because a knock-out event has occurred, and the basket return is -10.00%, the investor is exposed to the performance of the reference asset and receives a payment at maturity of \$900.00 per \$1,000.00 principal amount note, calculated as follows:

$$1,000 + (1,000 \times -10.00\%) = 900.00$$

Example 5: A knock-out event has occurred, and the level of the reference asset increases from the basket starting level of 100.00 to a basket ending level of 115.00. Because a knock-out event has occurred and the basket return is 15.00%, the investor receives a payment at maturity of \$1,150.00 per \$1,000 principal amount note, calculated as follows:

$$1,000 + (1,000 \times 15.00\%) = 1,150.00$$

Selected Purchase Considerations

- APPRECIATION POTENTIAL The notes provide the opportunity to participate in the appreciation of the reference asset at maturity. If a knock-out event has not occurred, in addition to the principal amount, you will receive at maturity at least the contingent minimum return of 0.50% on the notes, or a minimum payment at maturity of \$1,005.00 for every \$1,000 principal amount note. The actual contingent minimum return on the notes will be set on the pricing date and will not be less than 0.50%. Even if a knock-out event has occurred, if the basket ending level is greater than the basket starting level, in addition to the principal amount, you will receive at maturity a return on the notes equal to the basket return. Because the notes are our senior unsecured obligations, payment of any amount at maturity is subject to our ability to pay our obligations as they become due.
- **LIMITED PROTECTION AGAINST LOSS** *If a knock-out event has occurred,* you will lose 1.00% of the principal amount for every 1% decline of the level of the reference asset during the observation period. If a knock-out event has occurred and the basket return is -100.00%, you will lose your entire investment.
- TAX TREATMENT There is no direct legal authority as to the proper tax treatment of the notes, and therefore significant aspects of the tax treatment of the notes are uncertain, as to both the timing and character of any inclusion in income in respect of the notes. Under one approach, the notes should be treated as pre-paid forward or other executory contracts with respect to the reference asset. We intend to treat the notes consistent with this approach. Pursuant to the terms of the notes, you agree to treat the notes under this approach for all U.S. federal income tax purposes and, in the opinion of Cadwalader, Wickersham & Taft, our special counsel, it is reasonable to treat the notes in accordance with this approach. Pursuant to this approach, we do not intend to report any income or gain with respect to the notes prior to their maturity or an earlier sale or exchange and we intend to treat any gain or loss upon maturity or an earlier sale or exchange as long-term capital gain or loss, provided that the U.S. holder has held the note for more than one year at such time for U.S. federal income tax purposes. For a further discussion of U.S.

federal income tax consequences related to the notes, see the section "Certain U.S. Federal Income Tax Considerations" in the accompanying product supplement.

• **DIVERSIFICATION AMONG THE BASKET COMPONENTS** — The return on the notes is linked to a weighted basket consisting of the Hang Seng China Enterprises Index, the Korea Stock Price Index 200, the MSCI Taiwan Index, the Hang Seng[®] Index, and the MSCI Singapore Index. For additional information about each basket component see the information set forth under "Description of the Reference Asset" herein.

Selected Risk Considerations

An investment in the notes involves significant risks. Investing in the notes is not equivalent to investing directly in the reference asset or any of the component securities of the reference asset. These risks are explained in more detail in the "Risk Factors" section of the accompanying product supplement.

- SUITABILITY OF NOTES FOR INVESTMENT A person should reach a decision to invest in the notes after carefully considering, with his or her advisors, the suitability of the notes in light of his or her investment objectives and the information set out in this free writing prospectus. Neither the Issuer nor any dealer participating in the offering makes any recommendation as to the suitability of the notes for investment.
- YOUR INVESTMENT IN THE NOTES MAY RESULT IN A LOSS The notes do not guarantee any return of principal. The return on the notes at maturity is linked to the performance of the reference asset and will depend on whether a knock-out event has occurred and whether, and the extent to which, the basket return is positive or negative. If the basket closing level has declined, as compared to the basket starting level, by more than the knock-out buffer amount of 30.00% at any time during the observation period, a knock-out event has occurred, and the protection provided by the knock-out buffer amount will terminate. IF A KNOCK-OUT EVENT OCCURS, YOU MAY LOSE UP TO 100.00% OF YOUR INVESTMENT.
- CREDIT RISK OF HSBC USA INC. The notes are senior unsecured debt obligations of the issuer, HSBC, and are not, either directly or indirectly, an obligation of any third party. Any payment to be made on the notes, including any principal protection at maturity, depends on the ability of HSBC to satisfy its obligations as they come due. As a result, the actual and perceived creditworthiness of HSBC may affect the market value of the notes and, in the event HSBC were to default on its obligations, you may not receive the amounts owed to you under the terms of the notes.
- YOUR PROTECTION MAY TERMINATE AT ANY TIME DURING THE TERM OF THE NOTES If the basket closing level at any time during the observation period declines from the basket starting level by more than the knock-out buffer amount of 30.00%, you will at maturity be fully exposed to any decline in the level of the reference asset. We refer to this feature as a contingent buffer. Under these circumstances, if the basket ending level is less than the basket starting level, you will lose 1% of the principal amount of your investment for every 1% decrease in the basket ending level as compared to the basket starting level. You will be subject to this potential loss of principal even if the level of reference asset subsequently increases such that the basket closing level is less than the basket starting level by not more than the knock-out buffer amount of 30.00%, or is equal to or greater than the basket starting level. As a result, you may lose some or all of your investment. Your return on the notes may not reflect the return you would receive on a conventional fixed or floating rate debt instrument with a comparable term to maturity issued by HSBC or any other issuer with a similar credit rating.
- YOUR ABILITY TO RECEIVE THE CONTINGENT MINIMUM RETURN MAY TERMINATE AT ANY TIME DURING THE TERM OF THE NOTES — If the basket closing level at any time during the observation period declines from the basket starting level by more than the knock-out buffer amount of 30.00%, you will not be entitled to receive the protection provided by the contingent minimum return on the notes. Under these circumstances, you may lose some or all of your investment at maturity and will be fully exposed to any decline in the level of the reference asset.
- CHANGES IN THE VALUES OF THE BASKET COMPONENTS MAY OFFSET EACH OTHER Movements in the levels of the basket components may not correlate with each other. At a time when the level of one or more of the basket component increases, the level of the other basket components may not increase as much or may even decline. Therefore, in calculating the basket return, increases in the level of one or more of the basket components may be moderated, or more than offset, by lesser increases or declines in the level of the other basket components. This affect is further amplified by the differing weights of the basket components. More heavily weighted basket components will have a larger impact than basket components with lesser weightings.
- RISKS ASSOCIATED WITH FOREIGN SECURITIES MARKETS Because stocks or companies included in the
 basket components are publicly traded in the applicable foreign countries and are denominated in currencies other
 than U.S. dollars, investments in the notes involve particular risks. For example, the foreign securities markets may

be more volatile than the United States securities markets, and market developments may affect these markets differently from the United States or other securities markets. Direct or indirect government intervention to stabilize the securities markets outside the United States, as well as cross-shareholdings in certain companies, may affect trading prices and trading volumes in those markets. Also, the public availability of information concerning foreign issuers may vary depending on their home jurisdiction and the reporting requirements imposed by their respective regulators. In addition, the foreign issuers may be subject to accounting, auditing and financial reporting standards and requirements that differ from those applicable to United States reporting companies.

Securities prices generally are subject to political, economic, financial and social factors that apply to the markets in which they trade and, to a lesser extent, foreign markets. Securities prices outside the United States are subject to political, economic, financial and social factors that apply in foreign countries. These factors, which could negatively affect foreign securities markets, include the possibility of changes in a foreign government's economic and fiscal policies, the possible imposition of, or changes in, currency exchange laws or other laws or restrictions applicable to foreign companies or investments in foreign equity securities and the possibility of fluctuations in the rate of exchange between currencies. Moreover, foreign economies may differ favorably or unfavorably from the United States economy in important respects such as growth of gross national product, rate of inflation, capital reinvestment, resources and self-sufficiency.

- CERTAIN BUILT-IN COSTS ARE LIKELY TO ADVERSELY AFFECT THE VALUE OF THE NOTES PRIOR TO MATURITY While the payment at maturity described in this free writing prospectus is based on the full principal amount of your notes, the original issue price of the notes includes the placement agent's commission and the estimated cost of hedging our obligations under the notes through one or more of our affiliates. As a result, the price, if any, at which HSBC Securities (USA) Inc. will be willing to purchase notes from you in secondary market transactions, if at all, will likely be lower than the original issue price, and any sale prior to the maturity date could result in a substantial loss to you. The notes are not designed to be short-term trading instruments. Accordingly, you should be able and willing to hold your notes to maturity.
- NO INTEREST OR DIVIDEND PAYMENTS OR VOTING RIGHTS As a holder of the notes, you will not receive interest payments, and you will not have voting rights or rights to receive cash dividends or other distributions or other rights that holders of securities composing the reference asset would have.
- LACK OF LIQUIDITY The notes will not be listed on any securities exchange. HSBC Securities (USA) Inc. intends to offer to purchase the notes in the secondary market but is not required to do so. Even if there is a secondary market, it may not provide enough liquidity to allow you to trade or sell the notes easily. Because other dealers are not likely to make a secondary market for the notes, the price at which you may be able to trade your notes is likely to depend on the price, if any, at which HSBC Securities (USA) Inc. is willing to buy the notes.
- **POTENTIAL CONFLICTS** We and our affiliates play a variety of roles in connection with the issuance of the notes, including acting as calculation agent and hedging our obligations under the notes. In performing these duties, the economic interests of the calculation agent and other affiliates of ours are potentially adverse to your interests as an investor in the notes. We will not have any obligation to consider your interests as a holder of the notes in taking any corporate action that might affect the level of the reference asset and the value of the notes.
- THE NOTES ARE NOT INSURED BY ANY GOVERNMENTAL AGENCY OF THE UNITED STATES OR ANY OTHER JURISDICTION The notes are not deposit liabilities or other obligations of a bank and are not insured by the Federal Deposit Insurance Corporation or any other governmental agency or program of the United States or any other jurisdiction. An investment in the notes is subject to the credit risk of the Issuer, and in the event that the Issuer is unable to pay its obligations as they become due, you may not receive the full payment at maturity of the notes. This debt is not guaranteed under the Federal Deposit Insurance Corporation's Temporary Liquidity Guarantee Program.
- MANY ECONOMIC AND MARKET FACTORS WILL IMPACT THE VALUE OF THE NOTES In addition to the
 level of the reference asset on any day, the value of the notes will be affected by a number of economic and market
 factors that may either offset or magnify each other, including:
 - the expected volatility of the basket components;
 - the time to maturity of the notes;
 - whether a knock-out event has occurred;
 - the dividend rate on the equity securities underlying the basket components;
 - interest and yield rates in the market generally;

- a variety of economic, financial, political, regulatory or judicial events; and
- our creditworthiness, including actual or anticipated downgrades in our credit ratings.

Description of the Reference Asset

General

This free writing prospectus is not an offer to sell and it is not an offer to buy interests in the reference asset, any basket components or any of the securities comprising any basket component. All disclosures contained in this free writing prospectus regarding the reference asset, including the make-up, performance, method of calculation and changes of the basket components, where applicable, are derived from publicly available information. Neither HSBC nor any of its affiliates assumes any responsibilities for the adequacy or accuracy of information about any basket component or any constituent included in any basket component contained in this free writing prospectus. You should make your own investigation into each basket component.

We urge you to read the section "Sponsors or Issuers and Reference Asset" on page S-37 in the accompanying prospectus supplement.

The Hang Seng China Enterprises Index

We have derived all information contained in this free writing prospectus regarding the HSCEI, including, without limitation, its make-up, method of calculation and changes in its components, from publicly available information. Such information reflects the policies of, and is subject to change by, HSI Services Limited ("HSISL"), a wholly owned subsidiary of Hang Seng Bank. We make no representation or warranty as to the accuracy or completeness of such information. The HSCEI is calculated, maintained and published by HSISL. HSISL has no obligation to continue to publish, and may discontinue publication of, the HSCEI.

The HSCEI is compiled, published and managed by Hang Seng Indexes Company Limited, a wholly-owned subsidiary of the Hang Seng Bank. HSCEI is a free float-adjusted market capitalization weighted index. Launched on August 8, 1994, the HSCEI is comprised of H-shares, Hong Kong listed shares of Chinese state-owned enterprises ("H-share companies"). The HSCEI had a base value of 1,000 at launch, but was re-based as of January 3, 2000 with a value of 2,000 to align with the Hang Seng Composite Index Series, which launched on October 3, 2001.

The HSCEI is reviewed semi-annually, at the same time as the Hang Seng Composite Index (the "HSCI"), and the HSCEI is comprised of only those H-share companies that are included in the HSCI. The H-share companies that join or leave the HSCI are automatically included in or excluded from the HSCEI.

Only companies with a primary listing on the main board of the stock exchange of Hong Kong ("SEHK") are eligible as constituents of the HSCEI. Ineligible from the HSCI are those companies with a secondary listing in Hong Kong, stocks listed on the Growth Enterprises Market, and preference shares, debt securities or other derivatives. A component stock is selected or removed from the HSCI semi-annually based on the following selection criteria and process:

- (1) Constituent stocks must not have more than twenty (20) trading days without turnover in the past twelve months, excluding the days when the stock is suspended from trading ("Turnover Screening"); and;
- (2) After the Turnover Screening, the top 200 stocks in terms of average market capitalization in the past twelve months are selected as constituents. Stocks with less than one year listing history are counted on a pro-rata basis.

HSCI, which aims to cover 90% of the market capitalization of stocks listed on the Main Board of the SEHK, consists of 200 constituents.

Calculation of the HSCEI

As of March 6, 2006 the HSCEI uses a freefloat-adjusted market capitalization weighting calculation methodology. Under this calculation methodology, the following shareholdings are viewed as strategic in nature and excluded for calculation:

- (1) shares held by strategic shareholders who individually or collectively control more than 30% of the shareholdings;
- (2) shares held by directors who individually control more than 5% of the shareholdings;
- (3) shares held by a Hong Kong-listed company which controls more than 5% of the shareholdings as investments; and
- (4) shares held by shareholders who individually or collectively represent more than 5% of the shareholdings in the company and with a publicly disclosed lock-up arrangement.

A Freefloat – Adjusted Factor ("FAF"), representing the proportion of shares that are free floated as a percentage of the issued shares, is rounded up to the nearest multiple of 5% for the calculation of the HSCEI.

A Cap Factor ("CF") of 15% is calculated in each regular half-yearly constituent implementation, such that no constituent has a weighting exceeding 15%.

The HSCEI is calculated using the following formula:

Current Index =
$$\frac{\sum (P_t \times IS \times FAF \times CF)}{\sum (P_{t-1} \times IS \times FAF \times CF)}$$

× Yesterday's Closing Index

Where Pt is the current price at day t, Pt-1 is the closing price at day (t-1), IS is the issued H-shares, FAF is the free float adjusted factor, and CF is the Cap Factor. The FAF, which is adjusted every six months, represents the proportion of shares that are free floated as a percentage of the issued H-shares. The FAF is between 0 and 1 and is rounded up to the nearest multiple of 5% for index calculation. The CF is also adjusted every six months and is calculated so that no constituent stock has a weighting that exceeds 15%.

License Agreement with Hang Seng Indexes Company Limited

We have entered into a nonexclusive license agreement providing for the license to us, in exchange for a fee, of the right to use indices owned and published by Hang Seng Indexes Company Limited in connection with some products, including the notes.

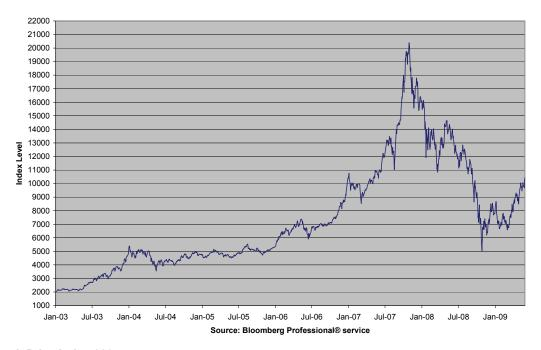
The Hang Seng China Enterprises IndexTM (the "HSCEI") is published and compiled by Hang Seng Indexes Company Limited pursuant to a license from Hang Seng Data Services Limited. The mark and name Hang Seng China Enterprises IndexTM is proprietary to Hang Seng Data Services Limited. Hang Seng Indexes Company Limited and Hang Seng Data Services Limited have agreed to the use of, and reference to, the HSCEI by HSBC in connection with the notes, but neither Hang Seng Indexes Company Limited nor Hang Seng Data Services Limited warrants or represents or guarantees to any broker or holder of the notes or any other person (i) the accuracy or completeness of the HSCEI and its computation or any information related thereto; or (ii) the fitness or suitability for any purpose of the HSCEI or any component or data comprised in it; or (iii) the results which may be obtained by any person from the use of the HSCEI or any component or data comprised in it for any purpose, and no warranty or representation or quarantee of any kind whatsoever relating to the HSCEI is given or may be implied. The process and basis of computation and compilation of the HSCEI and any of the related formula or formulae, constituent stocks and factors may at any time be changed or altered by Hang Seng Indexes Company Limited without notice. To the extent permitted by applicable law, no responsibility or liability is accepted by Hang Seng Indexes Company Limited or Hang Seng Data Services Limited (i) in respect of the use of and/or reference to the HSCEI by HSBC in connection with the notes; or (ii) for any inaccuracies, omissions, mistakes or errors of Hang Seng Indexes Company Limited in the computation of the HSCEI; or (iii) for any inaccuracies, omissions, mistakes, errors or incompleteness of any information used in connection with the computation of the HSCEI which is supplied by any other person; or (iv) for any economic or other loss which may be directly or indirectly sustained by any broker or holder of the notes or any other person dealing with the notes as a result of the aforesaid, and no claims, actions or legal proceedings may be brought against. Hang Seng Indexes Company Limited AND/OR Hang Seng Data Services Limited in connection with the notes in any manner whatsoever by any broker, holder or other person dealing with the notes. Any broker, holder or other person dealing with the notes does so therefore in full knowledge of this disclaimer and can place no reliance whatsoever on Hang Seng Indexes Company Limited and Hang Seng Data Services Limited. For the avoidance of doubt, this disclaimer does not create any contractual or quasi-contractual relationship between any broker, holder or other person and Hang Seng Indexes Company Limited and/or Hang Seng Data Services Limited and must not be construed to have created such relationship.

Historical Performance of HSCEI

The following graph sets forth the historical performance of the HSCEI based on the weekly historical closing levels from January 3, 2004 through May 29, 2009. The closing level for the HSCEI on May 29, 2009 was 10,428.19. We obtained the closing levels below from Bloomberg Professional[®] service. We make no representation or warranty as to the accuracy or completeness of the information obtained from Bloomberg Professional[®] service.

The historical levels of the HSCEI should not be taken as an indication of future performance, and no assurance can be given as to the closing level on the final valuation date. We cannot give you assurance that the performance of the HSCEI will result in the return of any of your initial investment.

Historical Performance of the Hang Seng China Enterprises Index



The Korea Stock Price Index 200

We have derived all information contained in this free writing prospectus regarding the KOSPI2, including, without limitation, its make-up, method of calculation and changes in its components, from publicly available information. Such information reflects the policies of, and is subject to change by, Korea Exchange ("KRX"), the publisher of the KOSPI2. We make no representation or warranty as to the accuracy or completeness of such information. The KOSPI2 is calculated, maintained and published by KRX. KRX has no obligation to continue to publish, and may discontinue publication of, the KOSPI2.

The KOSPI2 is a capitalization-weighted index of 200 Korean blue-chip stocks which make up a large majority of the total market value of the Korea Exchange ("KSE"). The KOSPI2 is the underlying index for stock index futures and options trading. The constituent stocks are selected on the basis of the market value of the individual stocks, liquidity and their relative positions in their respective industry groups.

Selection Criteria

All common stocks listed on the KSE as of the periodic realignment date will be included in the selection process, except for the stocks which fall into one of the following categories:

- stocks with administrative issues;
- stocks with liquidation issues;
- stocks issued by securities investment companies;
- stocks that have been listed less than one year as of the last trading in April of the year in which the periodic review and selection process occurs;
- stocks belonging to the industry groups other than those industry groups listed below;
- a constituent stock merged into a non-constituent stock;
- a company established as a result of a merger between two constituent stocks; and
- any other stocks that are deemed unsuitable to be included in the constituents of the KOSPI2.

The companies listed on the KOSPI 200 are classified into the following industry groups: (i) fisheries, (ii) mining, (iii) manufacturing, (iv) construction, (v) electricity and gas, (vi) services, (vii) post and communication and (viii) finance. The constituents of the KOSPI2 are selected first from the non-manufacturing industry cluster, and then from the manufacturing industry cluster. The constituents from the non-manufacturing industry cluster are selected in accordance with the following:

- Selection is made in descending order of market capitalization, from large to small, in the same industry group, while ensuring the accumulated market capitalization of the concerned industry group is within 70% of that of all industry groups.
- Notwithstanding the above, the stocks whose ranking of trading volume in descending order is below 85% of the stocks included in deliberation within the same industry group are excluded. In such case, the excluded stock is replaced by a stock that is next in ranking in market capitalization, but satisfies the trading volume criteria.

The constituents from the manufacturing industry cluster are selected in descending order of market capitalization, while excluding stocks whose ranking of trading volume in descending order is below 85% of the stocks included in the process within the same industry group. The excluded stock is replaced by a stock that is next in ranking in market capitalization, but satisfies the trading volume criteria.

Notwithstanding anything above, if a stock whose market capitalization is within the top 50 in terms of market capitalization, such stock may be included in the constituents of the KOSPI2, by taking into consideration the influence that the industry group has on the KOSPI2, as well as the liquidity of the concerned stock. Stocks to be placed on the replacement list are selected from the stocks included for deliberation, excluding those already selected as constituents of the KOSPI2.

KOSPI2 Calculation

The KOSPI2 is computed by multiplying (i) the market capitalization as of the calculation time divided by the market capitalization as of the base date, by (ii) 100. The base date of the KOSPI2 is January 3, 1990 with a base index of 100. Market capitalization is obtained by multiplying the number of listed common shares of the constituents by the price of the concerned common share.

If the number of listed shares increases due to rights offering, bonus offering and stock dividend, which accompany ex-right or ex-dividend, such increase is included in the number of listed shares on the ex-right date or ex-dividend date. Share prices refer to the market price established during the regular trading session. If no trading took place on such day, quotation price is used and if no quotation price is available, the closing price of the most recent trading day is used.

Stock Revision

The constituents of the KOSPI 200 are realigned once a year while observing each of the following:

- An existing constituent will not be removed if the ranking of the market capitalization of such stock is within 100/110 of the ranking of the KOSPI 200 constituents of the same industry group;
- In order to be included in the constituents of the KOSPI 200, the ranking of the market capitalization of a stock must be within 90/100 of the ranking of the KOSPI 200 constituents of the same industry group;
- If the ranking of the market capitalization of an existing constituent falls below 100/110 of the ranking of the KOSPI 200 constituents of the same industry group, but there is no stock satisfying the requirement specified in the preceding clause, the existing constituent will not be removed; and
- When removing the existing constituents, a constituent whose ranking of market capitalization within the same industry group is the lowest will be removed first. The periodic realignment date is the trading day following the last trading day of June contracts in the KOSPI 200 index futures and index options. With respect to any component security in the KOSPI 200, if any of the following events occur, such component security shall be removed from the KOSPI 200 and the removal date is as follows:
- Delisting: the trading day following the delisting date;
- Designation as administrative issue: the designation date;
- Merger: the day of trading halt; and
- It is determined that the stock is unsuitable as a component security of the KOSPI 200: the trading day following the day of such determination, which is the last trading day of the nearest month contracts of both the index futures and index options, after the date of such decision.

When realigning the component securities of the KOSPI 200, the replacement stocks are chosen from the replacement list in accordance with the rank order. In the case of an industry group that has no stock listed on the replacement list, a replacement stock is chosen from the replacement list of manufacturing industry cluster.

The Korea Exchange

The KSE's predecessor, the Daehan Stock Exchange, was established in 1956. The KSE is a typical order-driven market, where buy and sell orders compete for best prices. The KSE seeks to maintain a fair and orderly market for trading and regulates and supervises its member firms. Throughout the trading hours, orders are matched at a price satisfactory to both buy and sell sides, according to price and time priorities. The opening and closing prices, however, are determined by call auctions; at the market opening and closing, orders received for a certain period of time are pooled and matched at the price

at which the most number of shares can be executed. The KSE uses electronic trading procedures, from order placement to trade confirmation. The KSE is open from 9:00 a.m. to 3:00 p.m., Korean time, during weekdays. Investors can submit their orders from 8:00 a.m., one hour before the market opening. Orders delivered to the market during the period from 8:00 a.m. to 9:00 a.m. are queued in the order book and matched by call auction method at 9:00 a.m. to determine opening prices. After opening prices are determined, the trades are conducted by continuous auctions until 2:50 p.m. (10 minutes before the market closing).

Besides the regular session, the KSE conducts pre-hours and after-hours sessions for block trading and basket trading. During pre-hours sessions from 7:30 to 8:30 a.m., orders are matched at the previous day's respective closing prices. After-hours sessions are open for 50 minutes from 3:10 p.m. to 4:00 p.m. During after-hours sessions, orders are matched at the closing prices of the day.

On January 26, 2004, the KSE introduced the random-end system at the opening and closing call auctions. The stated purpose of the random-end system is to prevent any distortion in the price discovery function of the KSE caused by "fake" orders placed with an intention of misleading other investors. In cases where the highest or lowest indicative price of a stock set during the last 5 minutes before the closing time of the opening (or closing) call session, 8:55-9:00 a.m. (or 2:55-3:00 p.m.), deviates from the provisional opening (or closing) price by 5% or more, the KSE delays the determination of the opening (or closing) price of the stock up to five minutes. The official opening (or closing) price of such stock is determined at a randomly chosen time within five minutes after the regular opening (or closing) time. The KSE makes public the indicative prices during the opening (or closing) call trading sessions. Pooling together all bids and offers placed during the order receiving hours for the opening (or closing) session, 8:10-9:00 a.m. (or 2:50-3:00 p.m.), the indicative opening (or closing) prices of all stocks are released to the public on a real-time basis.

The KSE sets a limit on the range that the price of individual stocks can change during a day. As of June 2004, that limit was set at 15%, which meant that the price of each stock could neither fall nor rise by more than 15% from the previous day's closing price. In addition, when the price and/or trading activities of a stock are expected to show an abnormal movement in response to an unidentified rumor or news, or when an abnormal movement is observed in the market, the KSE may halt the trading of the stock. In such cases, the KSE requests the company concerned to make a disclosure regarding the matter. Once the company makes an official announcement regarding the matter, trading can resume within an hour; however, if the KSE deems that the situation was not fully resolved by the disclosure, trading resumption may be delayed. The KSE introduced circuit breakers in December 1998. The trading in the equity markets is halted for 20 minutes when the KOSPI 200 falls by 10% or more from the previous day's closing and the situation lasts for one minute or longer. The trading resumes by call auction where the orders submitted during the 10 minutes after the trading halt ended are matched at a single price.

License Agreement with the Korea Exchange:

HSBC USA Inc. has entered into a non-exclusive license agreement with KSE, whereby HSBC and its affiliates and subsidiary companies, in exchange for a fee, will be permitted to use the KOSPI2, which is owned and published by KSE, in connection with certain products, including the notes.

The notes are not sponsored, endorsed, sold or promoted by the KSE. KSE not passed on the legality or appropriateness of, or the accuracy or adequacy of descriptions and disclosures relating to the Notes. KSE makes no representation or warranty, express or implied to the owners of the notes or any member of the public regarding the advisability of investing in securities generally or in the notes particularly, or the ability of the KOSPI2 to track general stock market performance. KSE has no relationship to HSBC other than the licensing of the KOSPI2 and the related trademarks for use in connection with the Notes, which index is determined, composed and calculated by KSE without regard to HSBC or the notes. KSE has no obligation to take the needs of HSBC or the owners of the notes into consideration in determining, composing or calculating the KOSPI2. KSE is not responsible for and has not participated in the determination of the timing of, prices at, or quantities of the notes to be issued or in the determination or calculation of the equation by which the notes are to be converted into cash. KSE has no liability in connection with the administration, marketing or trading of the notes.

KSE is under no obligation to continue the calculation and dissemination of the KOSPI2 and the method by which the KOSPI2 is calculated and the name "KOSPI 200 Index" or "KOSPI2" may be changed at the discretion of KSE. No inference should be drawn from the information contained in this pricing supplement that KSE makes any representation or warranty, implied or express, to you or any member of the public regarding the advisability of investing in securities generally or in the notes in particular or the ability of the KOSPI2 to track general stock market performance. KSE has no obligation to take into account your interest, or that of anyone else having an interest in determining, composing or calculating the KOSPI2. KSE is not responsible for, and has not participated in the determination of the timing of, prices for or quantities of, the notes or in the determination or calculation of the equation by which the notes are to be settled in cash. KSE has no obligation or liability in connection with the administration, marketing or trading of the notes. The use of and reference to the KOSPI2 in connection with the notes have been consented to by KSE.

KSE disclaims all responsibility for any inaccuracies in the data on which the KOSPI2 is based, or any mistakes or errors or omissions in the calculation or dissemination of the KOSPI2.

Historical Performance of KOSPI2

The following graph sets forth the historical performance of the KOSPI2 based on the weekly historical closing levels from January 3, 2004 through May 29, 2009. The closing level for the KOSPI2 on May 29, 2009 was 178.70. We obtained the closing levels below from Bloomberg Professional[®] service. We make no representation or warranty as to the accuracy or completeness of the information obtained from Bloomberg Professional[®] service.

The historical levels of the KOSPI2 should not be taken as an indication of future performance, and no assurance can be given as to the closing level on the final valuation date. We cannot give you assurance that the performance of the KOSPI2 will result in the return of any of your initial investment.

250 200 150 100 50

Historical Performance of the Korea Stock Price Index 200

MSCI Taiwan Index

Jan-03

Jul-03

We have derived all information regarding the TWY contained in this free writing prospectus, including, without limitation, its make-up, method of calculation and changes in its components, from publicly available information. The information reflects the policies of, and is subject to change by, Morgan Stanley Capital International Inc. ("MSCI"). The TWY is calculated, maintained and published by MSCI. We make no representation or warranty as to the accuracy or completeness of such information.

Jan-06

Source: Bloomberg Professional® service

Jul-06

Jan-07

Jul-07

Jan-08

Jul-08

Jan-09

MSCI Taiwan Index Composition and Calculation

The TWY is a free float-adjusted market capitalization index that is designed to measure equity market performance in Taiwan. It has a base date of January 1, 1988. The TWY is calculated in Taiwan Dollars on a real time basis and disseminated every 15 seconds during market trading hours. The TWY is part of the MSCI Equity Indices series. MSCI aims to include in its indices 85% of the free float-adjusted market capitalization in each industry sector, within each country included in an index.

Constructing the MSCI Global Investable Market Indices

Jan-04

Jul-04

Jan-05

Jul-05

MSCI undertakes an index construction process, which involves: (i) defining the Equity Universe; (ii) determining the Market Investable Equity Universe for each market; (iii) determining market capitalization size segments for each market; (iv) applying Index Continuity Rules for the MSCI Standard Index; (v) creating style segments within each size segment within each market; and (vi) classifying securities under the Global Industry Classification Standard (the "GICS").

Defining the Equity Universe

- (i) Identifying Eligible Equity Securities: The Equity Universe initially looks at securities listed in any of the countries in the MSCI Global Index Series, which will be classified as either Developed Markets ("DM") or Emerging Markets ("EM"). All listed equity securities, or listed securities that exhibit characteristics of equity securities, except mutual funds, ETFs, equity derivatives, limited partnerships, and most investment trusts, are eligible for inclusion in the Equity Universe. Real Estate Investment Trusts ("REITs") in some countries and certain income trusts in Canada are also eligible for inclusion.
- (ii) Country Classification of Eligible Securities: Each company and its securities (i.e., share classes) are classified in one and only one country, which allows for a distinctive sorting of each company by its respective country.

Determining the Market Investable Equity Universes

A Market Investable Equity Universe for a market is derived by applying investability screens to individual companies and securities in the Equity Universe that are classified in that market. A market is equivalent to a single country, except in DM Europe, where all DM countries in Europe are aggregated into a single market for index construction purposes. Subsequently, individual DM Europe country indices within the MSCI Europe Index are derived from the constituents of the MSCI Europe Index under the Global Investable Market Indices methodology.

The investability screens used to determine the Investable Equity Universe in each market are as follows:

- (i) Equity Universe Minimum Size Requirement: This investability screen is applied at the company level. In order to be included in a Market Investable Equity Universe, a company must have the required minimum full market capitalization.
- (ii) Equity Universe Minimum Float-Adjusted Market Capitalization Requirement: This investability screen is applied at the individual security level. To be eligible for inclusion in a Market Investable Equity Universe, a security must have a free float-adjusted market capitalization equal to or higher than 50% of the Equity Universe Minimum Size Requirement.
- (iii) DM and EM Minimum Liquidity Requirement: This investability screen is applied at the individual security level. To be eligible for inclusion in a Market Investable Equity Universe, a security must have adequate liquidity. The Annualized Traded Value Ratio ("ATVR"), a measure that offers the advantage of screening out extreme daily trading volumes and taking into account the free float-adjusted market capitalization size of securities, is used to measure liquidity. In the calculation of the ATVR, the trading volumes in depository receipts associated with that security, such as ADRs or GDRs, are also considered. A minimum liquidity level of 20% ATVR is required for inclusion of a security in a Market Investable Equity Universe of a Developed Market, and a minimum liquidity level of 15% ATVR is required for inclusion of a security in a Market Investable Equity Universe of an Emerging Market.
- (iv) Global Minimum Foreign Inclusion Factor Requirement: This investability screen is applied at the individual security level. To be eligible for inclusion in a Market Investable Equity Universe, a security's Foreign Inclusion Factor ("FIF") must reach a certain threshold. The FIF of a security is defined as the proportion of shares outstanding that is available for purchase in the public equity markets by international investors. This proportion accounts for the available free float of and/or the foreign ownership limits applicable to a specific security (or company). In general, a security must have an FIF equal to or larger than 0.15 to be eligible for inclusion in a Market Investable Equity Universe.
- (v) Minimum Length of Trading Requirement: This investability screen is applied at the individual security level. For an initial public offering ("IPO") to be eligible for inclusion in a Market Investable Equity Universe, the new issue must have started trading at least four months before the implementation of the initial construction of the index or at least three months before the implementation of a Semi-Annual Index Review. This requirement is applicable to small new issues in all markets. Large IPOs are not subject to the Minimum Length of Trading Requirement and may be included in a Market Investable Equity Universe and the Standard Index outside of a Quarterly or Semi-Annual Index Review.

Defining Market Capitalization Size Segments for Each Market

Once a Market Investable Equity Universe is defined, it is segmented into the following size-based indices:

- Investable Market Index (Large + Mid + Small)
- Standard Index (Large + Mid)
- Large Cap Index
- Mid Cap Index
- Small Cap Index

Creating the Size Segment Indices in each market involves the following steps: (i) defining the Market Coverage Target Range for each size segment; (ii) determining the Global Minimum Size Range for each size segment; (iii) determining the Market Size-Segment Cutoffs and associated Segment Number of Companies; (iv) assigning companies to the size segments; and (v) applying final size-segment investability requirements.

Index Continuity Rules for the Standard Indices

In order to achieve index continuity, as well as provide some basic level of diversification within a market index, notwithstanding the effect of other index construction rules contained herein, a minimum number of five constituents will be maintained for a DM Standard Index and a minimum number of three constituents will be maintained for an EM Standard Index.

Creating Style Indices within Each Size Segment

All securities in the investable equity universe are classified into Value or Growth segments using the MSCI Global Value and Growth methodology.

Classifying Securities under the Global Industry Classification Standard

All securities in the Global Investable Equity Universe are assigned to the industry that best describes their business activities. To this end, MSCI has designed, in conjunction with Standard & Poor's, the Global Industry Classification Standard. Under the GICS, each company is assigned uniquely to one sub-industry according to its principal business activity. Therefore, a company can belong to only one industry grouping at each of the four levels of the GICS.

License Agreement with Morgan Stanley Capital International Inc.

We have entered into an agreement with MSCI providing us and certain of our affiliates or subsidiaries identified in that agreement with a non-exclusive license and, for a fee, with the right to use the TWY, which is owned and published by MSCI, in connection with certain securities, including the notes.

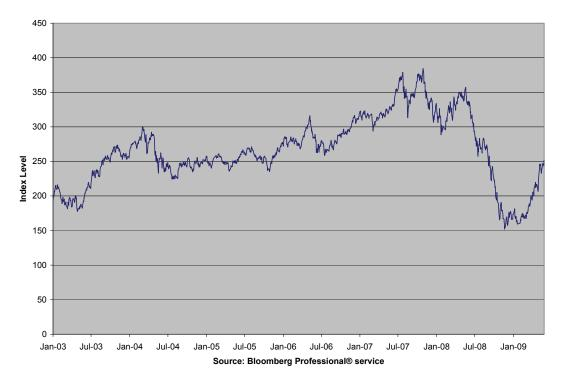
The notes are not sponsored, endorsed, sold or promoted by MSCI. Neither MSCI nor any other party makes any representation or warranty, express or implied to the owners of the notes or any member of the public regarding the advisability of investing in securities generally or in the notes particularly, or the ability of the TWY to track general stock market performance. MSCI is the licensor of certain trademarks, service marks and trade names of MSCI and of TWY which index is determined, composed and calculated by MSCI without regard to HSBC. MSCI has no obligation to take the needs of HSBC or the owners of these notes into consideration in determining, composing or calculating the TWY. MSCI is not responsible for and has not participated in the determination of the timing of, prices at, or quantities of the notes to be issued or in the determination or calculation of the equation by which the notes are to be converted into cash. Neither MSCI nor any other party has an obligation or liability to owners of these notes in connection with the administration, marketing or trading of the notes.

ALTHOUGH MSCI SHALL OBTAIN INFORMATION FOR INCLUSION IN OR FOR USE IN THE CALCULATION OF THE MSCI INDEXES FROM SOURCES THAT MSCI CONSIDERS RELIABLE, NEITHER MSCI NOR ANY OTHER PARTY GUARANTEES THE ACCURACY AND/OR COMPLETENESS OF ANY MSCI INDEX OR ANY DATA INCLUDED THEREIN. NEITHER MSCI NOR ANY OTHER PARTY MAKES ANY WARRANTY, EXPRESS OR IMPLIED, AS TO RESULTS TO BE OBTAINED BY LICENSEE, LICENSEE'S CUSTOMERS AND COUNTERPARTIES, OWNERS OF OR THE PRODUCTS, OR ANY OTHER PERSON OR ENTITY FROM THE USE OF THE INDEXES OR ANY DATA INCLUDED THEREIN IN CONNECTION WITH THE RIGHTS LICENSED HEREUNDER OR FOR ANY OTHER USE. NEITHER MORGAN STANLEY NOR ANY OTHER PARTY MAKES ANY EXPRESS OR IMPLIED WARRANTIES, AND MSCI HEREBY EXPRESSLY DISCLAIMS ALL WARRANTIES OF MERCHANTABILITY OR FITNESS FOR A PARTICULAR PURPOSE WITH RESPECT TO THE INDEXES OR ANY DATA INCLUDED THEREIN. WITHOUT LIMITING ANY OF THE FOREGOING, IN NO EVENT SHALL MSCI OR ANY OTHER PARTY HAVE LIABILITY FOR ANY DIRECT, INDIRECT, SPECIAL, PUNITIVE, CONSEQUENTIAL OR ANY OTHER DAMAGES (INCLUDING LOST PROFITS) EVEN IF NOTIFIED OF THE POSSIBILITY OF SUCH DAMAGES.

Historical Performance of TWY

The following graph sets forth the historical performance of the TWY based on the weekly historical closing levels from January 3, 2004 through May 29, 2009. The closing level for the TWY on May 29, 2009 was 251.92. We obtained the closing levels below from Bloomberg Professional[®] service. We make no representation or warranty as to the accuracy or completeness of the information obtained from Bloomberg Professional[®] service.

Historical Performance of the MSCI Taiwan Index



The historical levels of the TWY should not be taken as an indication of future performance, and no assurance can be given as to the closing level on the final valuation date. We cannot give you assurance that the performance of the TWY will result in the return of any of your initial investment.

The Hang Seng® Index

We have derived all information contained in this free writing prospectus regarding the HSI, including, without limitation, its make-up, method of calculation and changes in its components, from publicly available information. Such information reflects the policies of, and is subject to change by, HSI Services Limited ("HSISL"), a wholly owned subsidiary of Hang Seng Bank. We make no representation or warranty as to the accuracy or completeness of such information. The HSI is calculated, maintained and published by HSISL. HSISL has no obligation to continue to publish, and may discontinue publication of, the HSI

The HSI is calculated, maintained and published by Hang Seng Indexes Company Limited and was first developed, calculated and published on November 24, 1969. The HSI is a market capitalization weighted stock market index in the Stock Exchange of Hong Kong Limited (the "SEHK") and purports to be an indicator of the performance of the Hong Kong stock market.

Only companies with a primary listing on the main board of the SEHK are eligible as constituents of the HSI. Mainland China enterprises that have an H-share listing in Hong Kong are eligible for inclusion in the HSI when they meet any one of the following conditions: (1) the H-share company has 100% of its ordinary share capital in the form of H-shares which are listed on the SEHK; (2) the H-share company has completed the process of share reform, with the result that there is no unlisted share capital in the company; or (3) for new H-share initial public offerings, the company has no unlisted share capital. For any H-share company included in the HSI, only the H-share portion of the share capital of the company will be used for index calculation, subject to free float adjustment. H-shares are shares of mainland China companies listed on the SEHK.

To be eligible for selection, a company: (1) must be among those that constitute the top 90% of the total market capitalization of all primary listed shares on the SEHK (market capitalization is expressed as an average of the past 12 months); (2) must be among those that constitute the top 90% of the total turnover of all primary listed shares on the SEHK (turnover is aggregated and individually assessed for eight quarterly sub-periods for the past 24 months); and (3) should normally have a listing history of 24 months. From the many eligible candidates, final selections are based on the following: (1) the market capitalization and turnover rankings of the companies; (2) the representation of the sub-sectors within the Hang Seng Index directly reflecting that of the market; and (3) the financial performance of the companies.

Calculation of the HSI

From September 11, 2006, and phased in over a period of 12 months from September 2006 to September 2007, the calculation methodology of the HSI has been changed from a full market capitalization weighting to a free float-adjusted market capitalization weighting. Under this calculation methodology, the following shareholdings are viewed as strategic in nature and excluded for index calculation:

- Strategic holdings . Shares held by strategic shareholders who individually or collectively control more than 30% of the shareholdings;
 - Directors' holdings . Shares held by directors who individually control more than 5% of the shareholdings;
- Cross-holdings . Shares held by a Hong Kong-listed company which controls more than 5% of the shareholdings as investments; and
- Lock-up shares. Shares held by shareholders who individually or collectively represent more than 5% of the shareholdings in the company and with a publicly disclosed lock-up arrangement.

The HSI is calculated using the following formula:

Current Index =
$$\frac{\sum (P_t \times IS \times FAF \times CF)}{\sum (P_{t-1} \times IS \times FAF \times CF)} \times \text{Yesterday's Closing Index}$$

P_t : Current Price at day t P_{t-1} : Closing Price at Day (t-1)

IS : Issued H-Shares

FAF: Freefloat-adjusted Factor, which is between 0 and 1, adjusted every six months

CF : Cap Factor, which is between 0 and 1, adjusted every six months

A free float-adjusted factor representing the proportion of shares that is free floated as a percentage of the issued shares, is rounded up to the nearest multiple of 5% for the calculation of the Hang Seng Index and is updated half-yearly.

A cap of 15% on individual stock weightings is applied. A cap factor is calculated half-yearly to coincide with the regular update of the free float-adjusted factor. Additional re-capping is performed upon constituent changes. Additional information on the HSI is available on the following website: http://www.hsi.com.hk.

License Agreement with Hang Seng Indexes Company Limited

We have entered into a non-exclusive license agreement with Hang Seng Indexes Company Limited and Hang Seng Data Services Limited whereby we, in exchange for a fee, are permitted to use the Hang Seng Index in connection with certain securities, including the notes. We are not affiliated with Hang Seng Indexes Company Limited; the only relationship between Hang Seng Indexes Company Limited and us is any licensing of the use of Hang Seng Indexes Company Limited's indices and trademarks relating to them.

The HSI is published and compiled by Hang Seng Indexes Company Limited pursuant to a license from Hang Seng Data Services Limited. The mark and name "The Hang Seng Index®" is proprietary to Hang Seng Data Services Limited. Hang Seng Indexes Company Limited and Hang Seng Data Services Limited have agreed to the use of, and reference to, the HSI by HSBC in connection with the notes, but neither Hang Seng Indexes Company Limited nor Hang Seng Data Services Limited warrants or represents or guarantees to any broker or holder of the notes or any other person (i) the accuracy or completeness of any of the HSI and its computation or any information related thereto; or (ii) the fitness or suitability for any purpose of any of the HSI or any component or data comprised in it; or (iii) the results which may be obtained by any person from the use of any of the HSI or any component or data comprised in it for any purpose, and no warranty or representation or guarantee of any kind whatsoever relating to any of the HSI is given or may be implied. The process and basis of computation and compilation of any of the HSI and any of the related formula or formulae, constituent stocks and factors may at any time be changed or altered by Hang Seng Indexes Company Limited without notice. To the extent permitted by applicable law, no responsibility or liability is accepted by Hang Seng Indexes Company Limited or Hang Seng Data Services Limited (i) in respect of the use of and/or reference to any of the HSI by HSBC in connection with the notes; or (ii) for any inaccuracies, omissions, mistakes or errors of Hang Seng Indexes Company Limited in the computation of any of the HSI; or (iii) for any inaccuracies, omissions, mistakes, errors or incompleteness of any information used in connection with the computation of any of the HSI which is supplied by any other person; or (iv) for any economic or other loss which may be directly or indirectly sustained by any broker or holder of the notes or any other person dealing with the notes as a result of any of the aforesaid, and no claims, actions or legal proceedings may be brought against Hang Seng Indexes Company Limited and/or Hang Seng Data Services Limited in connection with the notes in any manner whatsoever by any broker, holder or other person dealing with the notes. Any broker, holder or other person dealing with the notes does so therefore in full knowledge of this disclaimer and can place no reliance whatsoever on Hang Seng Indexes Company Limited and Hang Seng Data Services Limited. For

the avoidance of doubt, this disclaimer does not create any contractual or quasi-contractual relationship between any broker, holder or other person and Hang Seng Indexes Company Limited and/or Hang Seng Data Services Limited and must not be construed to have created such relationship.

Historical Performance of HSI

The following graph sets forth the historical performance of the HSI based on the weekly historical closing levels from January 3, 2004 through May 29, 2009. The closing level for the HSI on May 29, 2009 was 18,171.00. We obtained the closing levels below from Bloomberg Professional[®] service. We make no representation or warranty as to the accuracy or completeness of the information obtained from Bloomberg Professional[®] service.

The historical levels of the HSI should not be taken as an indication of future performance, and no assurance can be given as to the closing level on the final valuation date. We cannot give you assurance that the performance of the HSI will result in the return of any of your initial investment.

35000 30000 25000 20000 Index Level 15000 10000 5000 Jan-03 Jul-03 Jul-04 Jul-05 Jan-06 Jul-06 Jan-07 Jul-07 Jan-08 Jul-08 Source: Bloomberg Professional® service

Historical Performance of the Hang Seng® Index

The MSCI Singapore Index

We have derived all information contained in this free writing prospectus regarding the SGY including, without limitation, its make-up, method of calculation, and changes in its components, from publicly available information. Such information reflects the policies of, and is subject to change by, MSCI. We have not independently verified such information. We make no representation or warranty as to the accuracy or completeness of such information.

The SGY is a stock index calculated, published and disseminated daily by Morgan Stanley Capital International Inc. ("MSCI[®]"), a majority-owned subsidiary of Morgan Stanley, through numerous data vendors, on the MSCI[®] website and in real time on Bloomberg Financial Markets and Reuters Limited. The SGY is calculated, maintained and published by MSCI. MSCI has no obligation to continue to publish, and may discontinue publication of, the SGY.

The SGY is a free float adjusted market capitalization index that measures equity market performance in Singapore. On May 30, 2008, MSCI completed changes to the methodology used in its MSCI International Equity Indices, which includes the MSCI Singapore Index. MSCI enhanced its Standard Index methodology by moving from a sampled multi-cap approach to an approach targeting exhaustive coverage with non-overlapping size and style segments. The MSCI Standard Indices and the MSCI Small Cap Indices, along with the other MSCI equity indices based on them, transitioned to the Global Investable Market Indices methodology described below.

Constructing the MSCI Singapore Index

MSCI undertakes an index construction process, which involves: (i) defining the Equity Universe; (ii) determining the Market Investable Equity Universe for each market; (iii) determining market capitalization size segments for each market; (iv) applying Index Continuity Rules for the MSCI Standard Index; (v) creating style segments within each size segment within each market; and (vi) classifying securities under the Global Industry Classification Standard (the "GICS").

Defining the Equity Universe

- (i) Identifying Eligible Equity Securities: The Equity Universe initially looks at securities listed in any of the countries in the MSCI Global Index Series, which will be classified as either Developed Markets ("DM") or Emerging Markets ("EM"). All listed equity securities, or listed securities that exhibit characteristics of equity securities, except mutual funds, ETFs, equity derivatives, limited partnerships, and most investment trusts, are eligible for inclusion in the Equity Universe. Real Estate Investment Trusts ("REITs") in some countries and certain income trusts in Canada are also eligible for inclusion.
- (ii) Country Classification of Eligible Securities: Each company and its securities (i.e., share classes) are classified in one and only one country, which allows for a distinctive sorting of each company by its respective country.

Determining the Market Investable Equity Universes

A Market Investable Equity Universe for a market is derived by applying investability screens to individual companies and securities in the Equity Universe that are classified in that market. A market is equivalent to a single country, except in DM Europe, where all DM countries in Europe are aggregated into a single market for index construction purposes. Subsequently, individual DM Europe country indices within the MSCI Europe Index are derived from the constituents of the MSCI Europe Index under the Global Investable Market Indices methodology.

The investability screens used to determine the Investable Equity Universe in each market are as follows:

- (i) Equity Universe Minimum Size Requirement: This investability screen is applied at the company level. In order to be included in a Market Investable Equity Universe, a company must have the required minimum full market capitalization. A company will meet this requirement if its cumulative free float-adjusted market capitalization is within the top 99% of the sorted Equity Universe.
- (ii) Equity Universe Minimum Float-Adjusted Market Capitalization Requirement: This investability screen is applied at the individual security level. To be eligible for inclusion in a Market Investable Equity Universe, a security must have a free float-adjusted market capitalization equal to or higher than 50% of the Equity Universe Minimum Size Requirement.
- (iii) DM and EM Minimum Liquidity Requirement: This investability screen is applied at the individual security level. To be eligible for inclusion in a Market Investable Equity Universe, a security must have adequate liquidity. The Annualized Traded Value Ratio ("ATVR"), a measure that offers the advantage of screening out extreme daily trading volumes and taking into account the free float-adjusted market capitalization size of securities, is used to measure liquidity. In the calculation of the ATVR, the trading volumes in depository receipts associated with that security, such as ADRs or GDRs, are also considered. A minimum liquidity level of 20% ATVR is required for inclusion of a security in a Market Investable Equity Universe of a Developed Market, and a minimum liquidity level of 15% ATVR is required for inclusion of a security in a Market Investable Equity Universe of an Emerging Market.
- (iv) Global Minimum Foreign Inclusion Factor Requirement: This investability screen is applied at the individual security level. To be eligible for inclusion in a Market Investable Equity Universe, a security's Foreign Inclusion Factor ("FIF") must reach a certain threshold. The FIF of a security is defined as the proportion of shares outstanding that is available for purchase in the public equity markets by international investors. This proportion accounts for the available free float of and/or the foreign ownership limits applicable to a specific security (or company). In general, a security must have an FIF equal to or larger than 0.15 to be eligible for inclusion in a Market Investable Equity Universe. Exceptions to this general rule are made only in the limited cases where the exclusion of securities of a very large company would compromise the MSCI Singapore Index's ability to fully and fairly represent the characteristics of the underlying market.
- (v) Minimum Length of Trading Requirement: This investability screen is applied at the individual security level. For an initial public offering ("IPO") to be eligible for inclusion in a Market Investable Equity Universe, the new issue must have started trading at least four months before the implementation of the initial construction of the index or at least three months before the implementation of a Semi-Annual Index Review. This requirement is applicable to small new issues in all markets. Large IPOs are not subject to the Minimum Length of Trading Requirement and may be included in a Market Investable Equity Universe and the Standard Index outside of a Quarterly or Semi-Annual Index Review.

Defining Market Capitalization Size Segments for Each Market

Once a Market Investable Equity Universe is defined, it is segmented into the following size-based indices:

- Investable Market Index (Large + Mid + Small)
- Standard Index (Large + Mid)
- Large Cap Index
- Mid Cap Index
- Small Cap Index

Creating the Size Segment Indices in each market involves the following steps: (i) defining the Market Coverage Target Range for each size segment; (ii) determining the Global Minimum Size Range for each size segment; (iii) determining the Market Size-Segment Cutoffs and associated Segment Number of Companies; (iv) assigning companies to the size segments; and (v)applying final size-segment investability requirements and index continuity rules. Singapore is classified by MSCI as a DM.

Maintenance of the SGY

The MSCI Global Investable Market Indices are maintained with the objective of reflecting the evolution of the underlying equity markets and segments on a timely basis, while seeking to achieve index continuity, continuous investability of constituents and replicability of the indices, and index stability and low index turnover.

In particular, index maintenance involves:

- (i) Semi-Annual Index Reviews ("SAIRs") in May and November of the Size Segment and Global Value and Growth Indices which include:
 - updating the indices on the basis of a fully refreshed Equity Universe;
 - taking buffer rules into consideration for migration of securities across size and style segments; and
 - updating FIFs and Number of Shares ("NOS").

The objective of the SAIRs is to systematically reassess the various dimensions of the Equity Universe for all markets on a fixed semi-annual timetable. A SAIR involves a comprehensive review of the Size Segment and Global Value and Growth Indices.

- (ii) Quarterly Index Reviews ("QIRs") in February and August of the Size Segment Indices aimed at:
 - including significant new eligible securities (such as IPOs that were not eligible for earlier inclusion) in the index;
 - allowing for significant moves of companies within the Size Segment Indices, using wider buffers than in the SAIR; and
 - reflecting the impact of significant market events on FIFs and updating NOS.

QIRs are designed to ensure that the indices continue to be an accurate reflection of the evolving equity marketplace. This is achieved by a timely reflection of significant market driven changes that were not captured in the index at the time of their actual occurrence but are significant enough to be reflected before the next SAIR. QIRs may result in additions or deletions due to migration to another Size Segment Index, and changes in FIFs and in NOS. Only additions of significant new investable companies are considered, and only for the Standard Index. The buffer zones used to manage the migration of companies from one segment to another are wider than those used in the SAIR. The style classification is reviewed only for companies that are reassigned to a different size segment.

Announcement Policy

The results of the SAIRs are announced at least two weeks in advance of their effective implementation dates as of the close of the last business day of May and November.

The results of the QIRs are announced at least two weeks in advance of their effective implementation dates as of the close of the last business day of February and August.

All changes resulting from corporate events are announced prior to their implementation.

The changes are typically announced at least ten business days prior to the changes becoming effective in the indices as an "expected" announcement, or as an "undetermined" announcement, when the effective dates are not known yet or when aspects of the event are uncertain. MSCI sends "confirmed" announcements at least two business days prior to events becoming effective in the indices, provided that all necessary public information concerning the event is available. The full list of all new and pending changes is delivered to clients on a daily basis, at 5:30 p.m., US Eastern Time.

In exceptional cases, events are announced during market hours for same or next day implementation. Announcements made by MSCI during market hours are usually linked to late company disclosure of corporate events or unexpected changes to previously announced corporate events.

In the case of secondary offerings representing more than 5% of a security's number of shares for existing constituents, these changes will be announced prior to the end of the subscription period when possible and a subsequent announcement confirming the details of the event (including the date of implementation) will be made as soon as the results are available.

Both primary equity offerings and secondary offerings for U.S. securities, representing at least 5% of the security's number of shares, will be confirmed through an announcement during market hours for next day or shortly after implementation, as the completion of the events cannot be confirmed prior to the notification of the pricing.

Early deletions of constituents due to bankruptcy or other significant cases are announced as soon as practicable prior to their implementation.

License Agreement with MSCI

MSCI and HSBC have agreed to enter into a non-exclusive license agreement providing for the license to HSBC, and certain of its affiliates, in exchange for a fee, of the right to use the SGY in connection with certain products, including the notes. The SGY is owned and published by MSCI.

The notes are not sponsored, endorsed, sold or promoted by MSCI or any affiliate of MSCI. Neither MSCI nor any other party makes any representation or warranty, express or implied, to the owners of the notes or any member of the public regarding the advisability of investing in financial products generally or in the notes or the ability of the MSCI Indices to track general stock market performance. MSCI is the licensor of certain trademarks, service marks and trade names of MSCI and of the SGY, which is determined, composed and calculated by MSCI without regard to the notes or HSBC MSCI has no obligation to take the needs of HSBC or the owners of this security into consideration in determining, composing or calculating the SGY. MSCI is not responsible for and has not participated in the determination of the timing of, pricing at or quantities of this security or in the determination or calculation of the equation by which this security is redeemable for cash. Neither MSCI nor any other party has any obligation or liability to owners of the notes in connection with the administration, marketing or trading of the notes.

ALTHOUGH MSCI SHALL OBTAIN INFORMATION FOR INCLUSION IN OR FOR USE IN THE CALCULATION OF THE MSCI INDICES FROM SOURCES WHICH MSCI CONSIDERS RELIABLE, NEITHER MSCI NOR ANY OTHER PARTY GUARANTEES THE ACCURACY AND/OR THE COMPLETENESS OF THE INDICES OR ANY DATA INCLUDED THEREIN. NEITHER MSCI NOR ANY OTHER PARTY MAKES ANY WARRANTY, EXPRESS OR IMPLIED, AS TO RESULTS TO BE OBTAINED BY LICENSEE, LICENSEE'S CUSTOMERS OR COUNTERPARTIES, OWNERS OF THE NOTES OR ANY OTHER PERSON OR ENTITY FROM THE USE OF THE INDICES OR ANY DATA INCLUDED THEREIN IN CONNECTION WITH THE RIGHTS LICENSED HEREUNDER OR FOR ANY OTHER USE. FURTHER, NEITHER MSCI NOR ANY OTHER PARTY MAKES ANY EXPRESS OR IMPLIED WARRANTIES AND MSCI HEREBY EXPRESSLY DISCLAIMS ALL WARRANTIES OF MERCHANTABILITY OR FITNESS FOR A PARTICULAR PURPOSE WITH RESPECT TO THE INDICES AND ANY DATA INCLUDED THEREIN. NEITHER MSCI NOR ANY OTHER PARTY SHALL HAVE ANY LIABILITY FOR ANY ERRORS, OMISSIONS OR INTERRUPTIONS OF OR IN CONNECTION WITH THE MSCI INDICES OR ANY DATA INCLUDED THEREIN. WITHOUT LIMITING ANY OF THE FOREGOING, IN NO EVENT SHALL MSCI OR ANY OTHER PARTY HAVE ANY LIABILITY FOR ANY DIRECT, INDIRECT, SPECIAL, PUNITIVE, CONSEQUENTIAL OR ANY OTHER DAMAGES (INCLUDING LOST PROFITS) EVEN IF NOTIFIED OF THE POSSIBILITY OF SUCH DAMAGES.

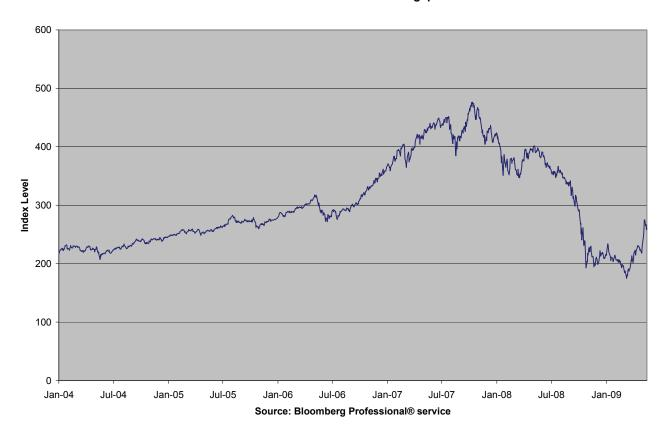
No purchaser, seller or holder of the notes, or any other person or entity, should use or refer to MSCI's trade name, trade mark or service mark rights to the designations Morgan Stanley Capital International MSCI MSCI, Morgan Stanley Capital International Perspective, to sponsor, endorse, market or promote the notes without first contacting MSCI to determined whether MSCI's permission is required. Under no circumstances may any person or entity claim affiliation with MSCI without the prior written permission of MSCI International Limited.

Historical Performance of SGY

The following graph sets forth the historical performance of the SGY based on the weekly historical closing levels from January 3, 2004 through May 29, 2009. The closing level for the SGY on May 29, 2009 was 260.95. We obtained the closing levels below from Bloomberg Professional[®] service. We make no representation or warranty as to the accuracy or completeness of the information obtained from Bloomberg Professional[®] service.

The historical levels of the SGY should not be taken as an indication of future performance, and no assurance can be given as to the closing level on the final valuation date. We cannot give you assurance that the performance of the SGY will result in the return of any of your initial investment.

Historical Performance of the MSCI Singapore Index



Certain ERISA Considerations

We urge you to read "Certain ERISA Considerations" in the prospectus supplement.

An employee benefit plan subject to the fiduciary responsibility provisions of the Employee Retirement Income Security Act of 1974 ("ERISA"), a plan that is subject to Section 4975 of the Internal Revenue Code of 1986, as amended (the "Code"), including individual retirement accounts, individual retirement annuities or Keogh plans, a governmental or other plan subject to any laws, rules or regulations substantially similar to Section 406 of ERISA or Section 4975 of the Code or any entity the assets of which are deemed to be "plan assets" for purposes of ERISA, Section 4975 of the Code or otherwise, will be permitted to purchase, hold and dispose of the notes, subject to certain conditions. Such investors should carefully review the discussion under "Certain ERISA Considerations" in the prospectus supplement.

Supplemental Plan of Distribution

J.P. Morgan Securities Inc. will act as placement agent for the notes and will receive a fee from the Issuer that would not exceed \$[●] per \$1,000 face amount of notes. See "Supplemental Plan of Distribution" on page S-51 in the prospectus supplement.